


Choose an option

- ☒ Home
- ☐ Advanced


# Log File Analysis with Graphical Insights

## Log File Upload and Analysis

Upload a log file

 Drag and drop file here  
Limit 200MB per file • LOG

Browse files

 asample.log 2.9KB

×

## Analyzing the log file...

### Request Count per IP Address

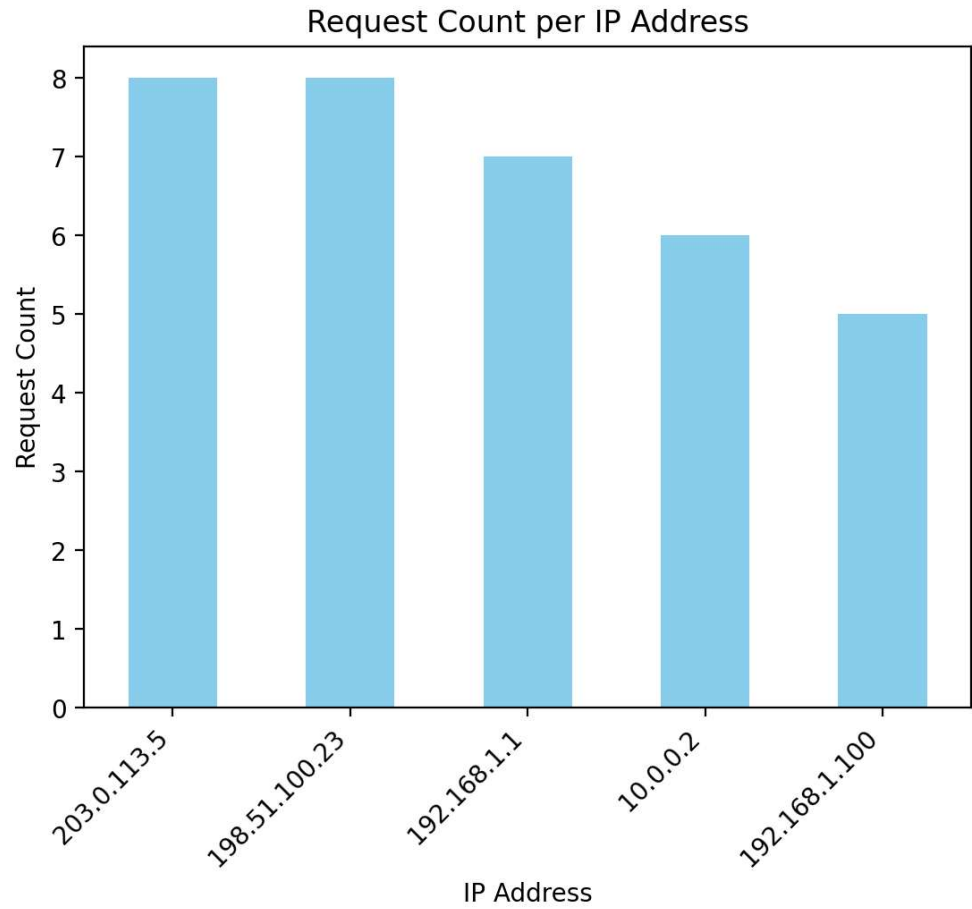
	IP Address	Request Count
0	203.0.113.5	8
1	198.51.100.23	8
2	192.168.1.1	7
3	10.0.0.2	6
4	192.168.1.100	5

### Bar Chart of Request Counts per IP Address

Choose bar colors

skyblue ×

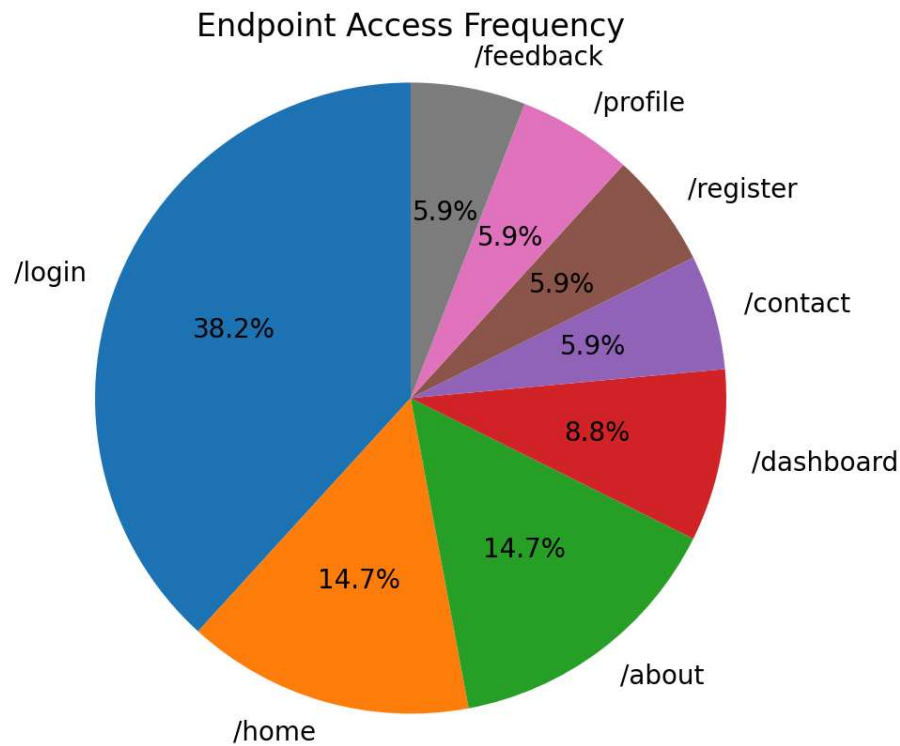
× ▼



### Most Frequently Accessed Endpoint

Most Accessed Endpoint: `/login` accessed 13 times

### Endpoint Access Frequency - Pie Chart



# Suspicious Activity - Failed Login Attempts

Failed login attempt threshold



	IP Address	Failed Login Count
empty		

## Histogram of Failed Login Attempts by IP

Pick a color for the histogram



No suspicious IPs found exceeding the threshold.

☒ Save results to CSV

Results for Requests per IP saved as CSV.

Download Requests per IP CSV

Results for Most Accessed Endpoint saved as CSV.

Download Most Accessed Endpoint CSV

Results for Suspicious Activity saved as CSV.

Download Suspicious Activity CSV