

CREDIT CARD TRANSACTION REPORT

Q1

Q2

Q3

Q4

WEAK START DAY

All

REVENUE

55M

INTEREST

8M

TRANSFER AMOUNT

45M

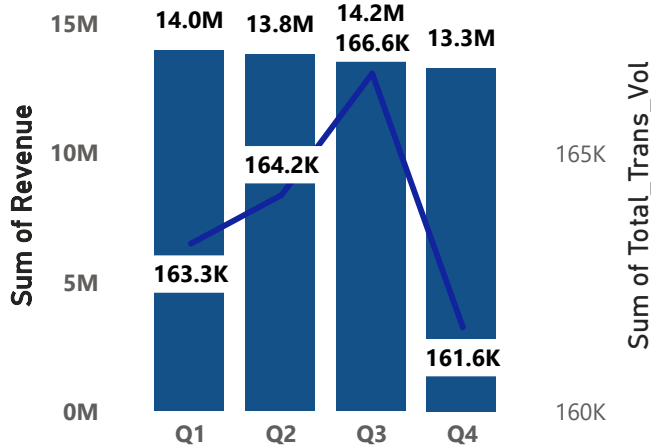
TRANSFER COUNT

656K

Card_Category	Sum of Revenue	Sum of Total_Trans_Amt	Sum of Annual_Fees	Sum of Interest_Earned
Blue	46139521	36957875	2685635	64,95,887.74
Silver	5586343	4586746	187505	8,12,081.28
Gold	2454073	2024078	56210	3,73,784.16
Platinum	1135608	953314	20665	1,61,629.05
Total	55315545	44522013	2950015	78,43,382.23

Revenue and Total_Trans_Vol by Qtr

Sum of Revenue Sum of Total_Trans_Vol



F

M

High

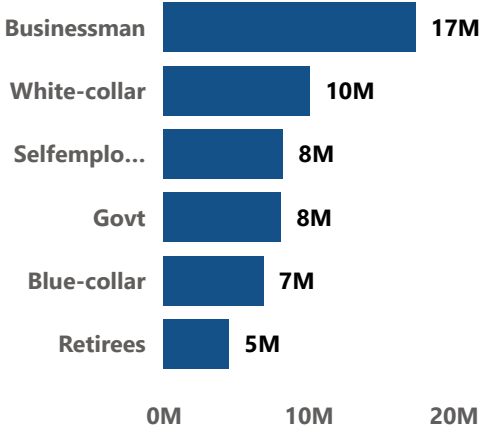
Low

Medium

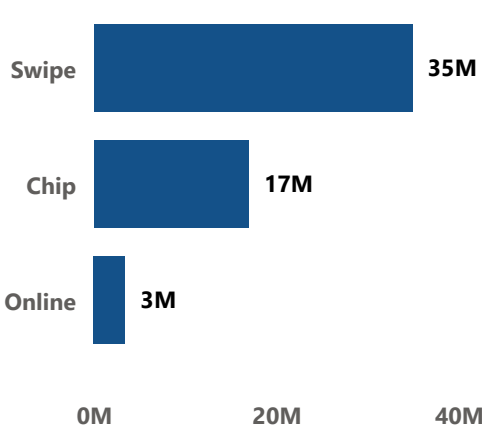
CARD CATEGORY

All

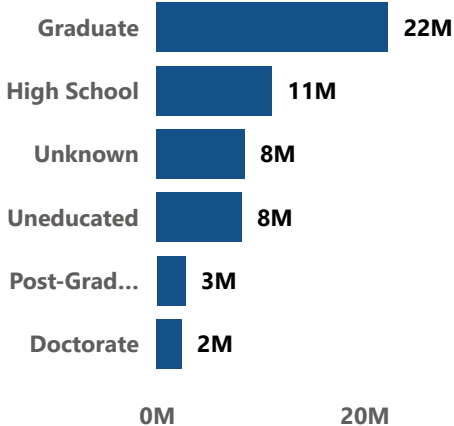
Revenue by Job Type



Revenue by Chip



Revenue by Education



Revenue by Exp Type

