

# HR ANALYTICS DATA

## DEPARTMENT

Human Resources

Research & Development

Sales

COUNT OF EMPLOYEE

1470

ATTRITION

237

ATTRITION RATE

16.1%

AVG AGE

37

AVG YEAR

7.0

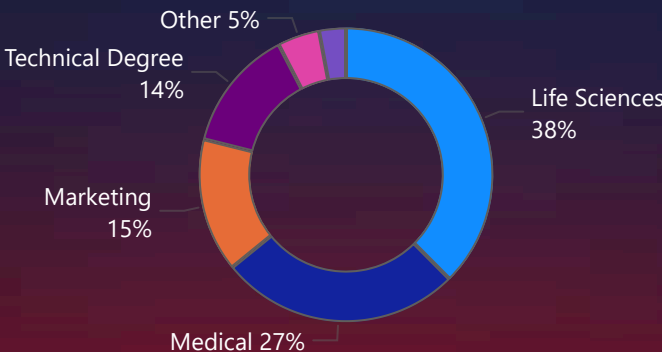
AVG SALARY

6.5K

## ATTRITION BY JOB ROLE



## ATTRITION BY EDUCATION

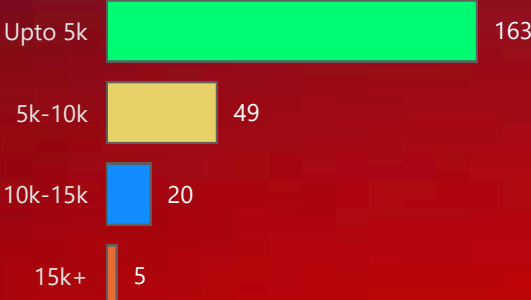


JobRole	1	2	3	4	Total
Healthcare Representative	2	2	1	4	9
Human Resources	5	2	3	2	12
Laboratory Technician	20	8	21	13	62
Manager	1	2	1	1	5
Manufacturing Director	2	2	4	2	10
Research Director	0	1	1	0	2
Research Scientist	13	10	15	9	47
Sales Executive	16	9	18	14	57
Sales Representative	7	10	9	7	33
Total	66	46	73	52	237

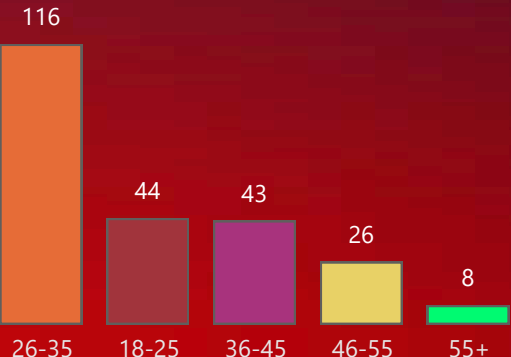
## ATTRITION BY YEARS AT COMPANY



## ATTRITION BY SALARY



## ATTRITION BY AGE



## ATTRITION BY GENDER

