

# HR DATA ANALYSIS

Human Resources

Research & Development

Sales

Count of Employee

1473

Total Attrition

237

Attrition Rate

16.09%

Avg age of EMP

37

Avg Salary of EMP

6.5K

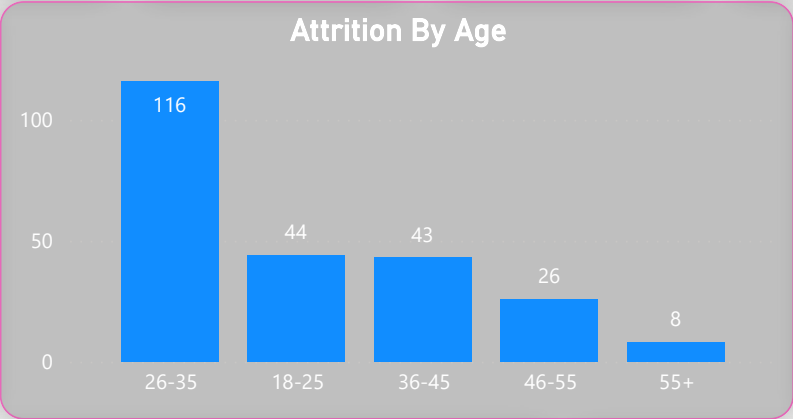
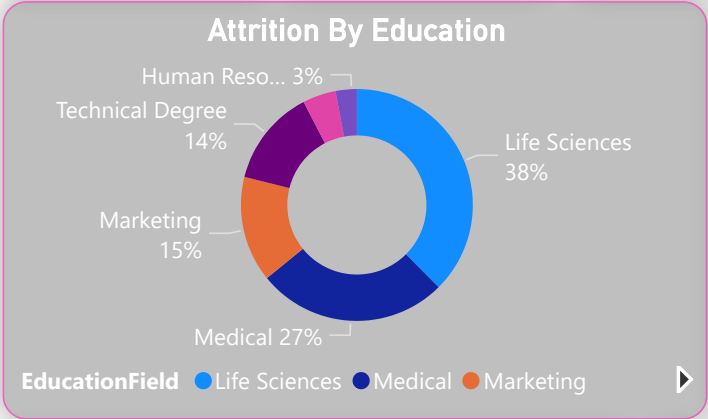
Avg year

7

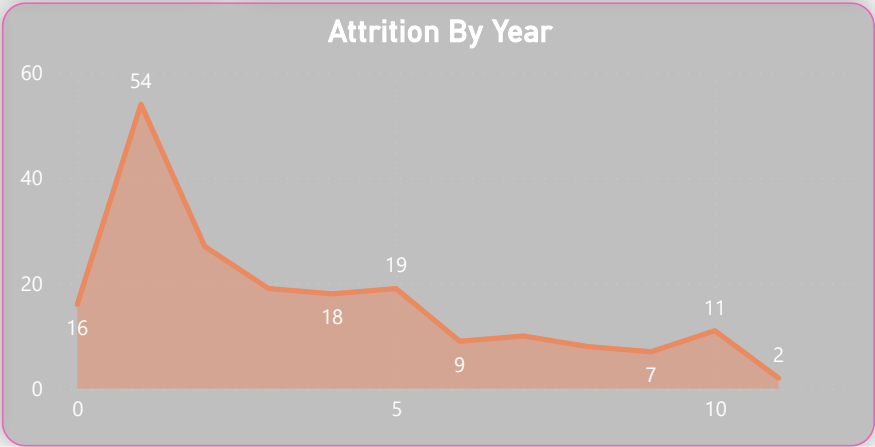
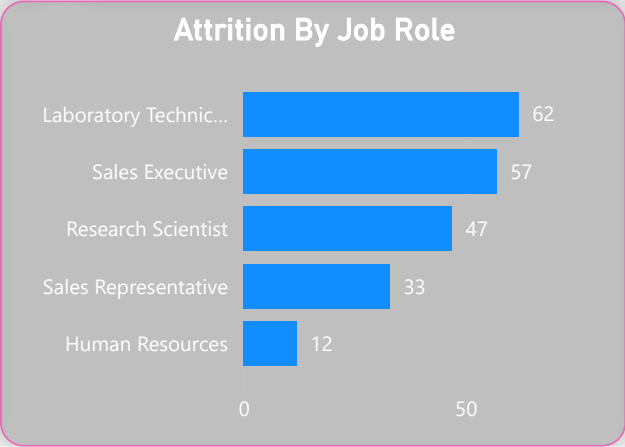
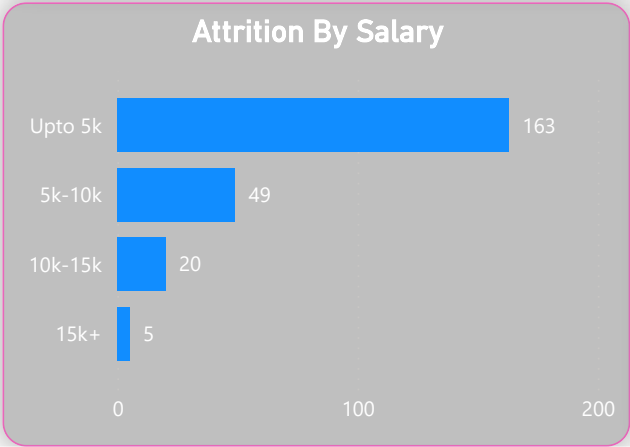
Gender

Female

Male



JobRole	1	2	3	4	Total
Healthcare Representative	2	2	1	4	9
Human Resources	5	2	3	2	12
Laboratory Technician	20	8	21	13	62
Manager	1	2	1	1	5
Manufacturing Director	2	2	4	2	10
Research Director	0	1	1	0	2
Research Scientist	13	10	15	9	47
Sales Executive	16	9	18	14	57
Sales Representative	7	10	9	7	33
Total	66	46	73	52	237



Build a visual ... >>

Visual types

Bar chart

Table

Line chart

Grid

▼

● Off Suggest a type

Data

+Add data