



Sales Dashboard (2019)



City


All

Revenue



34,492.04K

Sales Quantity



209.08K

Profit Margin%



58.83%

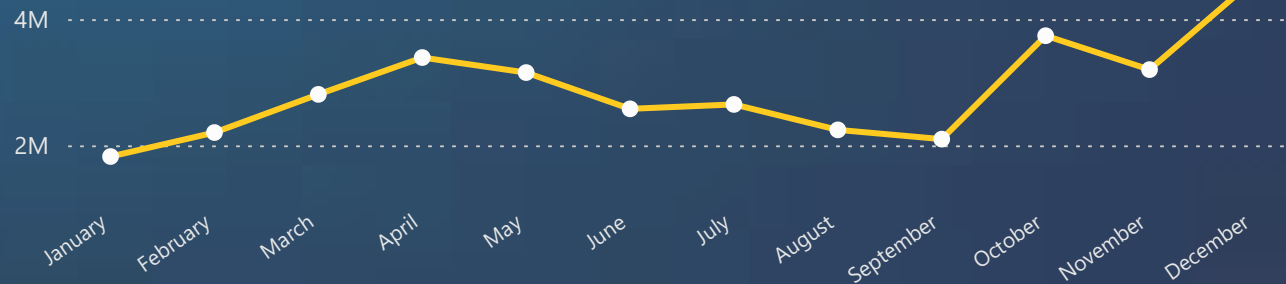
Product

All

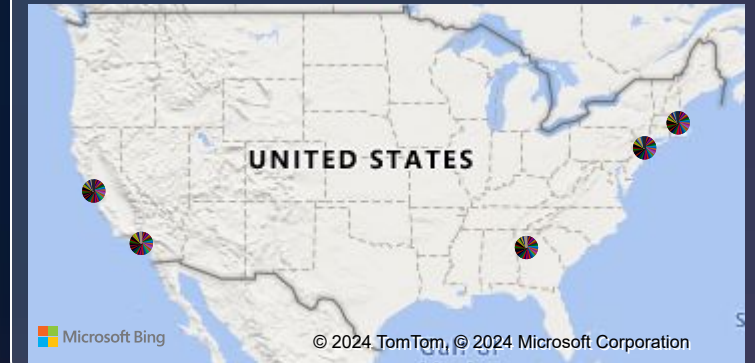
Month

- ☐ January
- ☐ February
- ☐ March
- ☐ April
- ☐ May
- ☐ June
- ☐ ...

Sum of Sales by Month



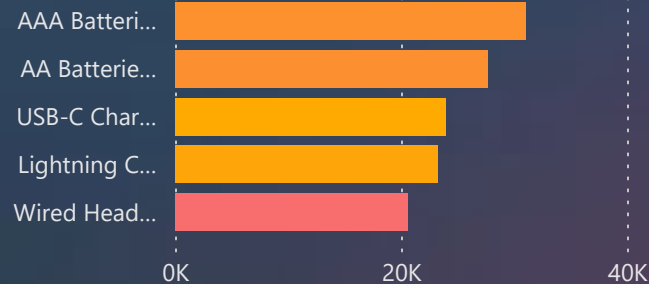
Top 5 Cities by Sales




Day

- ☐ Sunday
- ☐ Monday
- ☐ Tuesday
- ☐ Wednesday
- ☐ Thursday
- ☐ Friday

Top 5 Products by Sales Count



Top 5 Products by Sales Count



Weekly Sales Distribution by Weekday

