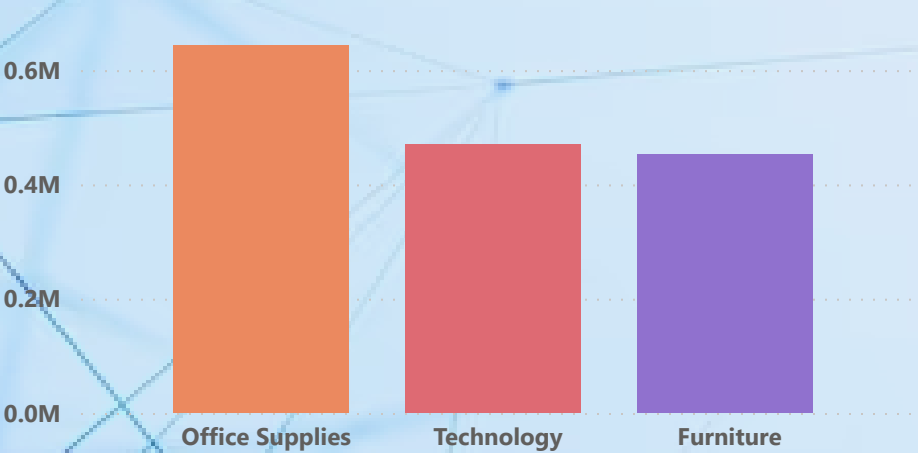




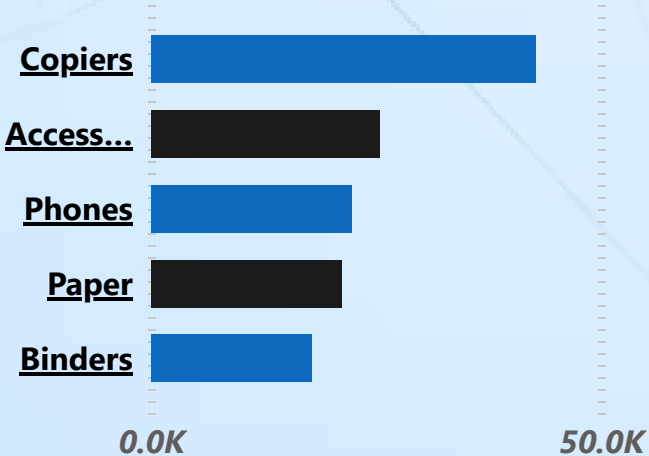
# SALES DASHBOARD

State	Sum of Sales
California	3,35,190.26
New York	1,86,748.10
Texas	1,16,261.93
Washington	92,975.18
Pennsylvania	82,354.95
Ohio	68,194.86
Illinois	64,224.33
Florida	49,915.00
Michigan	48,504.68
North Carolina	39,705.13
Georgia	37,260.69
Virginia	32,721.25
New Jersey	32,086.94
Indiana	32,039.23
Colorado	29,249.06
Tennessee	26,288.32
Kentucky	24,352.73
Arizona	22,914.56
Wisconsin	21,490.09
Total	15,65,804.32

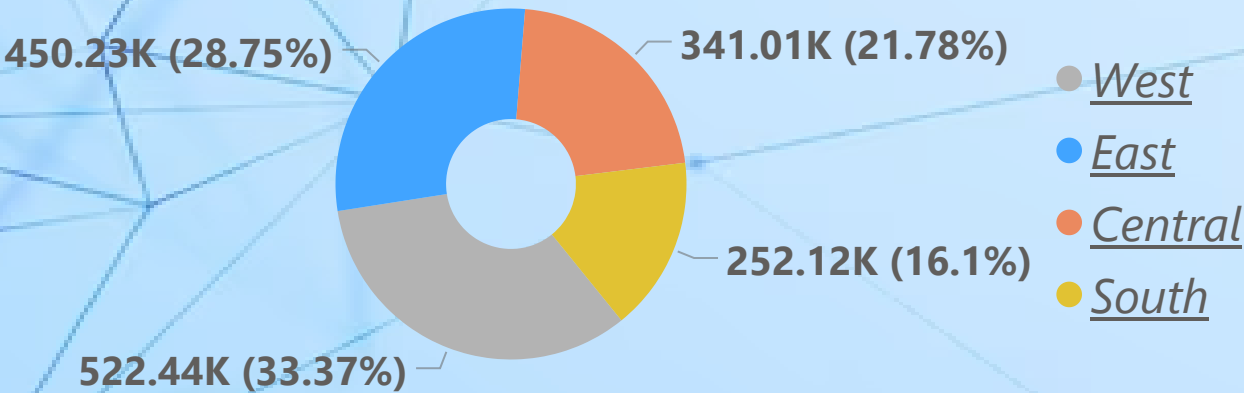
Sum of Sales by Category



PROFIT ( SUB CATEGORY )



Sales ( Region )



Ask a question about your data



Try one of these to get started

total profit