

ROAD ACCIDENT ANALYSIS

Road Surface

All

Weather Condition

All

Total CY Casualties

195.7K

-11.9%

Total CY Accidents

144.4K

-11.7%

CY Fatal Casualties

2.9K

-35.6%

CY Serious Casualties

27.0K

-14.5%

CY Slight Casualties

165.8K

-10.8%

Casualties By Vehicle Type



Agricultural

399



Bike

15610



Bus

6573



Car

155804



Other

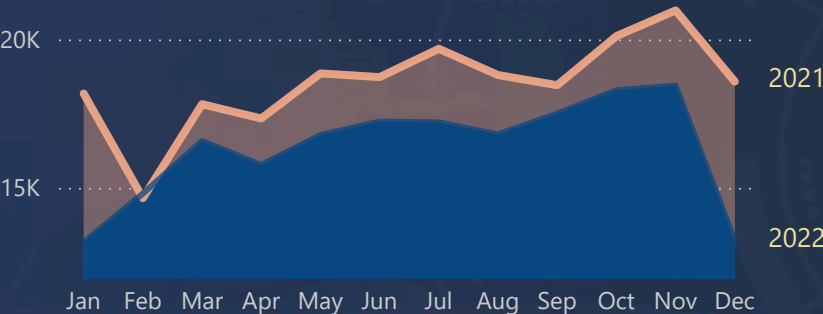
1446



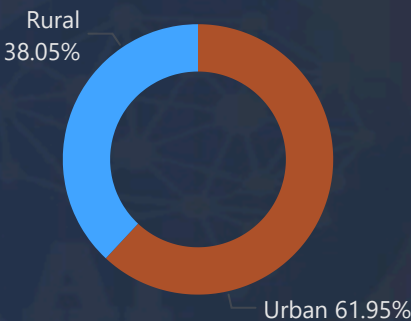
Van

15905

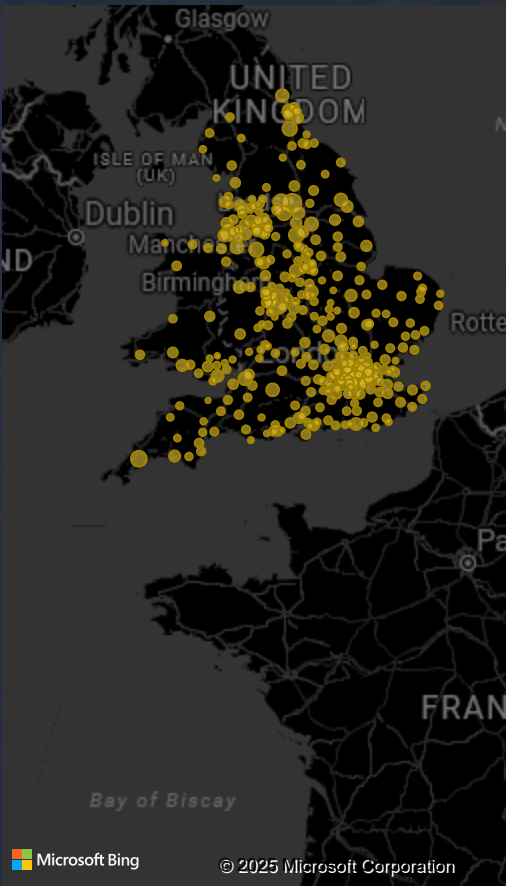
CY vs PY Casualties Monthly Trends



Casualties by Urban/Rural



Casualties By Location



Casualties by Road_Type



Casualties by Light Condition

