

# Credit Card Transaction Report

Revenue

55M

Total Intrest

45M

Transaction Amt

8M

Total Trans Count

655....

card_category	Sum of Revenue	Sum of total_trans_amt	Sum of interest_earned
---------------	----------------	------------------------	------------------------

Blue	46139398	36957875	6495888
------	----------	----------	---------

Silver	5586332	4586746	812081
--------	---------	---------	--------

Gold	2454072	2024078	373784
------	---------	---------	--------

Platinum	1135608	953314	161629
----------	---------	--------	--------

<b>Total</b>	<b>55315410</b>	<b>44522013</b>	<b>7843382</b>
--------------	-----------------	-----------------	----------------

Q4

Q3

Q2

Q1

week\_start\_date

All

F

M

Silver

Blue

Gold

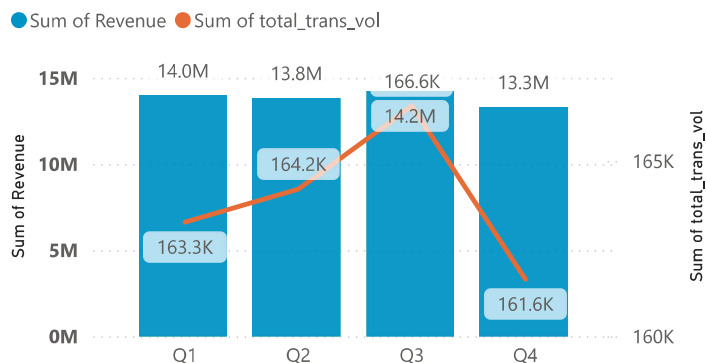
Platinum

Medium

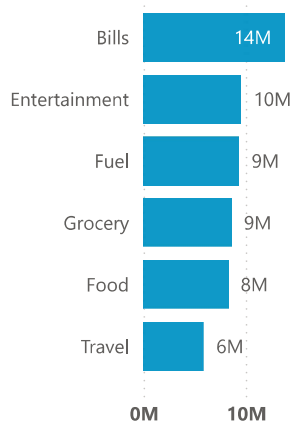
Low

High

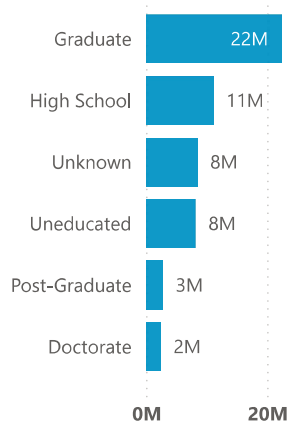
## QTR Revenue and Total Transaction Count



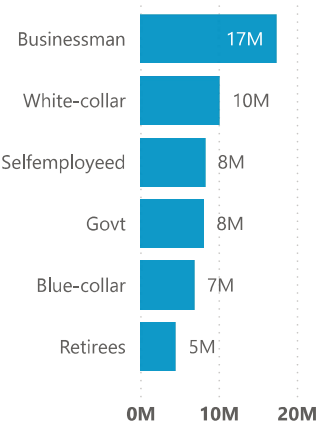
## Revenue by Expenditure type



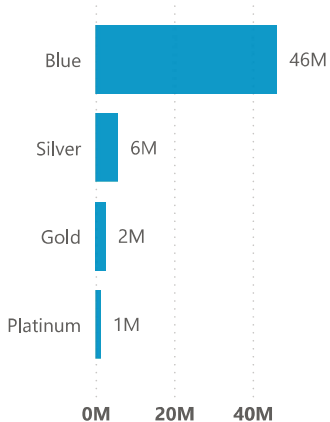
## Revenue by Education Level



## Revenue by Customer Job



## Revenue by Card Category



## Revenue By Chip Type

