



Stamp Collecting World

B-TECH COMPUTER SCIENCE AND ENGINEERING (II SEMESTER)

Submitted by: -
ARPITA PRIYADARSHNI(33)
AKARSH SAXENA (34)
Ritanshu Shivhare (35)

Submitted to: -
Mrs. Manu Bali

Table of Content

- I. INTRODUCTION
- II. ACKNOWLEDGMENT
- III. PROJECT OUTLINE
- IV. CONCEPTS AND TAGS USED
- V. TEAMWORK
- VI. REFERENCES
- VII. CONCLUSION

Acknowledgment

We would like to express my special thanks of gratitude to my teacher Mrs. Manu Bali, who gave me the golden opportunity to do this project of building website of “STAMP COLLECTING WORLD”.

Who also guided us in completing this project. We came to know about many new things and we are really thankful to them.

Hope you will like the efforts we have putted in this project.

Thank You.

INTRODUCTION

THE PURPOSE OF THIS STAMP COLLECTING WEBSITE IS TO PROVIDE GENERAL INFORMATION FOR VISITORS THAT MAY BE INTERESTED IN COLLECTING STAMPS AND TO PROVIDE THE SPECIALIZED INFORMATION NEEDS OF MORE ADVANCED STAMP COLLECTORS AND PHILATELISTS.

Postage stamps not only represent the development of letter mail systems over the last two centuries, but they also reflect the full range of history, art, and culture, from the beginnings of our global civilization. It is my love of history, as well as my love of philately, that drove me to collect stamps (about 60 years ago) and to create this website (almost 10 years ago).

The focus of most of the collecting categories in this website is the classical (1840-1900) and early modern (1901 to about 1935) philately of Europe and North America. In the beginning, I had envisioned a worldwide philatelic site, but it quickly became evident that composing and maintaining a site of that scope, for all the countries that have existed since 1840, was far beyond the capabilities of a single person.

PROJECT OUTLINE

Project Name: *Stamp Collecting World*

Developed At: *Lovely Professional University*

Languages Used: *HTML, CSS*

Software Used: *Atom*

Browser Used: Google Chrome

Developed By:

Arpita Priyadarshani,

Akarsh Saxena,

Ritanshu Shivhare

Guidance By: Mrs. Manu Bali

Description:

This project is actually a template of a website which is not capable of working on internet. Its just a template for Stamp Collecting World and it will work fine if added with backend languages.

Website is consist of various html pages, which are linked to each other.

List of files used in the project:-

- **homepage.html**
- **Login.html**
- **signup.html**
- **essentialsupplies.html**
- **america.html**
- **asia1.html**
- **australia.html**
- **europe.html**
- **stampcollecting.html** (Main file)
- **bootstrap.min.css**
- **Few images too**

CONCEPTS AND

TAGS USED

1. `<script>` tag having src attribute.
2. `<div>` tag.
3. `<h1><h2>` tags for Heading.
4. `` tag for images.
5. Class and href tag for link.
6. `<form>` for login and signup.
7. `<input>` tags for input field for the users.
8. `<button>` tag for buttons.
9. Classes and id are used like `.sidebar`, `.topnav` etc.

TEAM MEMBERS:

1) ARPITA PRIYADARSHANI:

A) IDEA OF PROJECT.

B) STRUCTURING HTML.AND FINAL TOUCHUP.

2) AKARSH SAXENA:

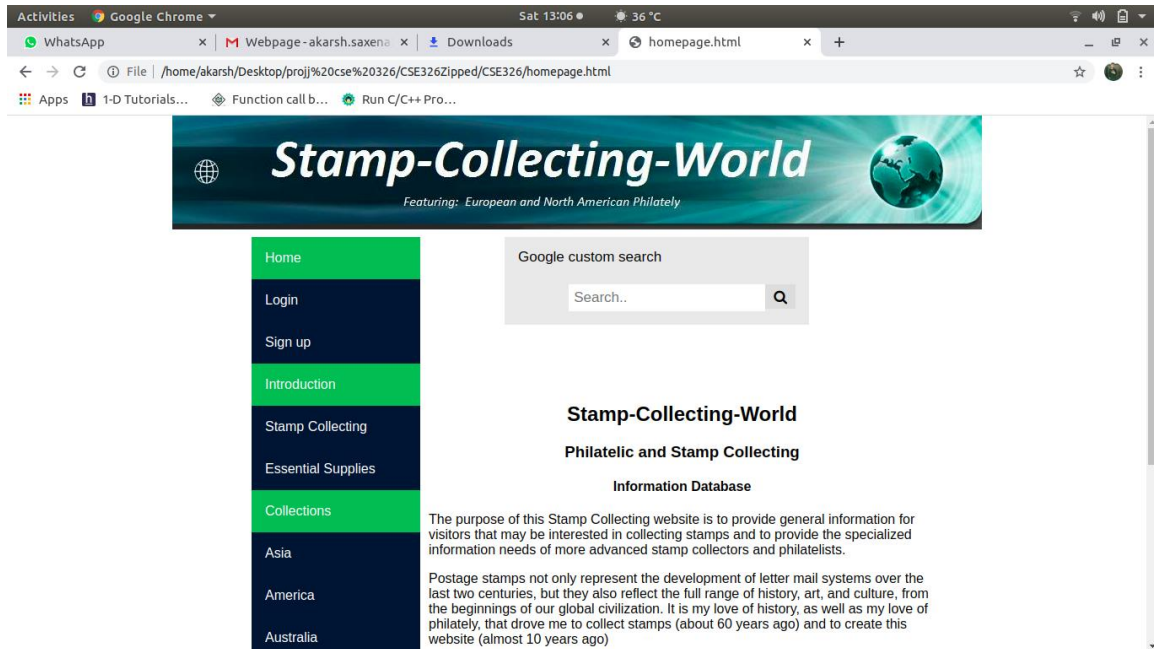
A) CREATING CSS FILE, TO MAKE OUR WEBPAGES BEAUTIFUL AND
FINAL ANALYSIS.

3) RITANSHU SHIVHARE:

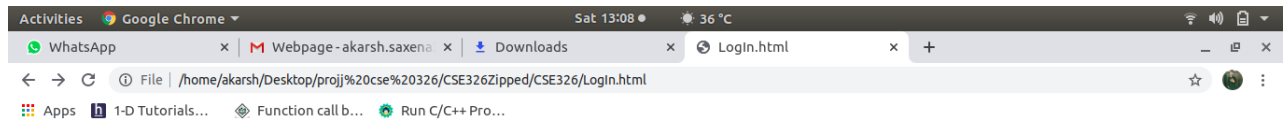
A) CREATING SYNOPSIS,AND FINAL TOUCH UP TO WEBSITE.

WE THREE WORKED AS A TEAM AND SUPPORTED EACH OTHER IN BUILDING THIS WEBSITE EACH PERSON HAS ITS OWN CREDIT FOR THE WEBSITE. EVERYONE HAS HIS OWN IMPORTANCE IN MAKING PAGES OF HTML AND CSS . WE WORKED EQUALLY PUTTING EQUAL AMOUNTS OF EFFORTS, BECAUSE UNITED WE STAND DIVIDED WE FALL.

HOME PAGE:



Login:



STAMP COLLECTION WORLD

Login with Facebook

Login with Twitter

Login with Google

Login or Sign up

Username

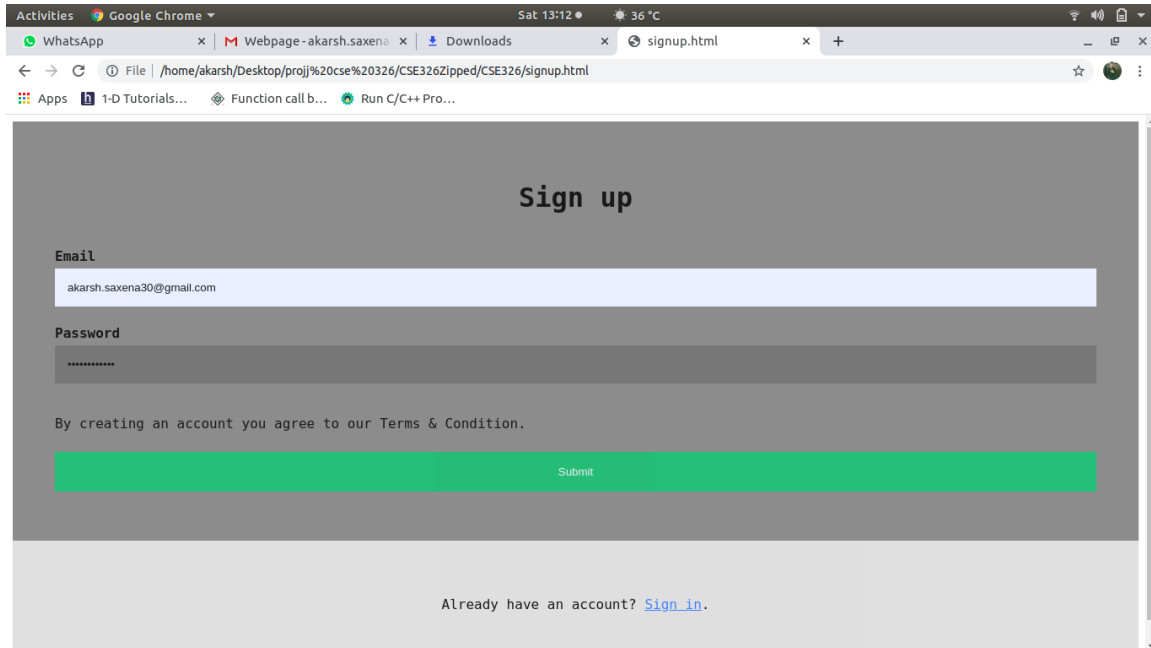
Password

Login

Sign up

Forgot password?

Sign-up:



The screenshot shows a Google Chrome browser window with the title bar indicating 'Activities', 'Google Chrome', 'Sat 13:12', and '36 °C'. The address bar shows the file path: 'File | /home/akarsh/Desktop/proj%20cse%20326/CSE326Zipped/CSE326/signup.html'. The browser tabs include 'WhatsApp', 'Webpage - akarsh.saxena', 'Downloads', and 'signup.html'. The main content area displays a 'Sign up' form on a dark gray background. The form includes an 'Email' field with the text 'akarsh.saxena30@gmail.com', a 'Password' field with masked characters, and a green 'Submit' button. Below the form, a message states: 'By creating an account you agree to our Terms & Condition.' At the bottom, a link reads: 'Already have an account? [Sign in.](#)'

Sign up

Email

akarsh.saxena30@gmail.com

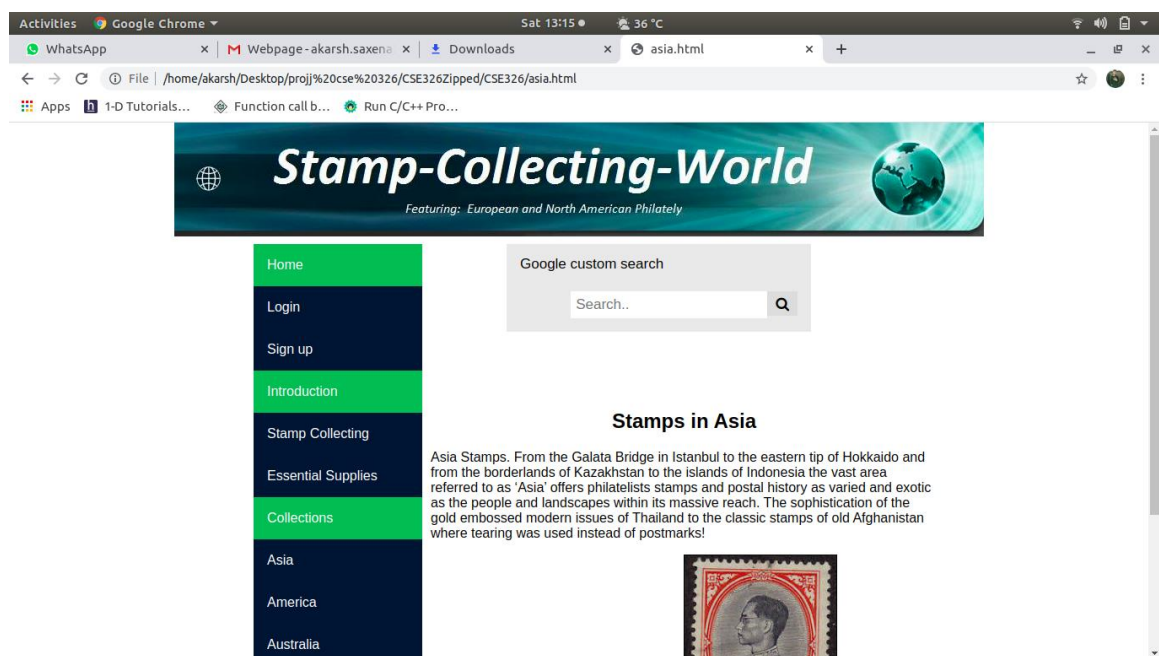
Password

By creating an account you agree to our Terms & Condition.

Submit

Already have an account? [Sign in.](#)

ASIA (We added Different countries' stamp) available.



REFERENCES

- [W3schools.org](https://www.w3schools.org)
- [Geeksforgeeks.com](https://www.geeksforgeeks.com)
- [Tutorialspoint.com](https://www.tutorialspoint.com)
- [Images from Google.com](https://images.google.com)
- [Wikipedia.](https://www.wikipedia.org)