

Super Store Sales Dashboard

Profit

175K

Sales

2M

Quantity

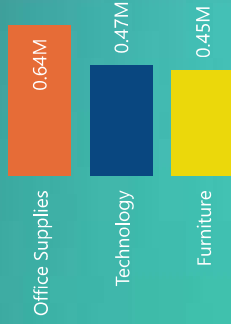
4

Quantity

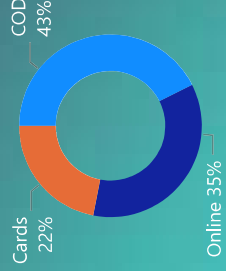
22K

Central East South West

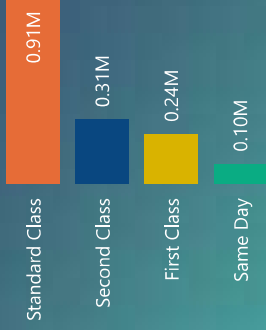
Sum of Sales by Category




Sum of Sales by Payment Mode



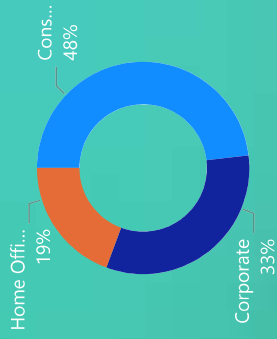
Sum of Sales by Ship Mode



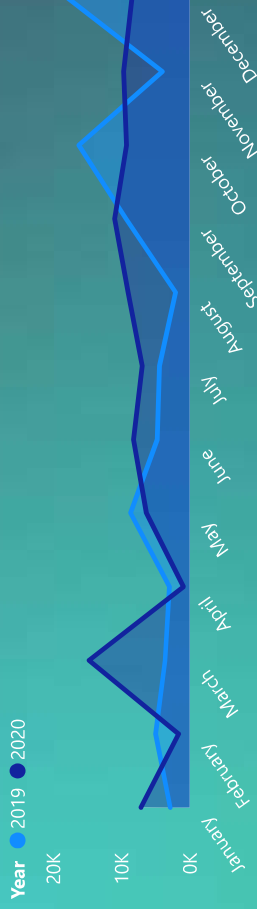
Monthly Sales by YoY



Sum of Sales by Segment



Monthly Profit by YoY



Sum of Sales by Sub-Category

