



## Department of Hematology

Reporting Time: 17-Feb-2022 04:18

### Blood C/E (Complete, CBC)

Test	Reference Value	Unit	2720-16-02 16-Feb-2022 18:59
Hb	13 - 18	g/dl	16.1
Total RBC	4.5 - 6.5	x10 <sup>12</sup> /l	<b>6.8</b>
HCT	38 - 52	%	51
MCV	75 - 95	fl	75
MCH	26 - 32	pg	<b>24</b>
MCHC	30 - 35	g/dl	32
RDW CV %	11.5 - 14.5	%	13.2
Platelet Count	150 - 400	x10 <sup>9</sup> /l	344
MPV fl	7 - 11	fl	10.1
WBC Count (TLC)	4 - 11	x10 <sup>9</sup> /l	8.6
Neutrophils	40.0 - 75.0	%	66.2
Lymphocytes	20.0 - 50.0	%	25.7
Monocytes	2.0 - 10.0	%	5.9
Eosinophils	1.0 - 6.0	%	1.7
Basophils	Less Than 1.0	%	0.5
Abs. Neutrophils	2.00 - 7.00	x10 <sup>9</sup> /l	5.69
Abs. Lymphocytes	1.00 - 3.00	x10 <sup>9</sup> /l	2.21
Abs. Monocytes	0.20 - 1.00	x10 <sup>9</sup> /l	0.51
Abs. Eosinophils	0.02 - 0.50	x10 <sup>9</sup> /l	0.15
Abs. Basophils	0.02 - 0.10	x10 <sup>9</sup> /l	0.04

Electronically verified report. No signature required. Lab reports should be interpreted by a physician in correlation with clinical and radiologic findings.

Dr. Mavra Fatima  
Consultant Hematologist

Dr. N. A. Malik  
Consultant Hematologist

Dr. N. A. Malik  
M.B.B.S. (Pb), M. Phil.  
Consultant Haematologist

Dr. Ayisha Imran  
M.B.B.S., F.C.P.S.  
Consultant Haematologist

Dr. M. Dilawar Khan  
M.B.B.S., M.C.P.S., F.C.P.S.  
Consultant Chemical Pathologist

Dr. Omar Chughtai  
M.B.B.S., M.D., F.C.A.P.  
Diplomate American Board of Anatomic  
and Clinical Pathology Consultant  
Pathologist

Dr. A. S. Chughtai  
M.B.B.S., M.I.A.C., M.Phil.  
F.C.P.S., F.C.P.P. Consultant Pathologist



## Department of Chemical Pathology

Reporting Time: 16-Feb-2022 23:43

### Renal Function Tests

#### Serum Urea




(2720-16-02)  
16/02/2022

■ Low (<10) ■ Normal (10 - 50) ■ High (>50)

**22** mg/dL  
**Normal**

#### Serum BUN




(2720-16-02)  
16/02/2022

■ Low (<8) ■ Normal (8 - 22) ■ High (>22)

**10** mg/dL  
**Normal**

#### Serum Creatinine



(2720-16-02)  
16/02/2022

■ Low (<0.72) ■ Normal (0.72 - 1.25) ■ High (>1.25)

**0.94** mg/dL  
**Normal**

Electronically verified report. No signature required. Lab reports should be interpreted by a physician in correlation with clinical and radiologic findings.

Dr. Hijab Batool  
Resident Chemical Pathologist

Dr. M. Dilawar Khan  
Consultant Chemical Pathologist

Dr. N. A. Malik  
M.B.B.S. (Pb), M. Phil.  
Consultant Haematologist

Dr. Ayisha Imran  
M.B.B.S., F.C.P.S.  
Consultant Haematologist

Dr. M. Dilawar Khan  
M.B.B.S., M.C.P.S., F.C.P.S.  
Consultant Chemical Pathologist

Dr. Omar Chughtai  
M.B.B.S., M.D., F.C.A.P.  
Diplomate American Board of Anatomic  
and Clinical Pathology Consultant  
Pathologist

Dr. A. S. Chughtai  
M.B.B.S., M.I.A.C., M.Phil.  
F.C.P.S., F.C.P.P. Consultant Pathologist



CHUGHTAI LAB  
ONE NATION - ONE LAB

Patient Detail :  
**Arslan Zaheer 26 (Y) / Male**

Mobile:  
**03097178414,**

Registration Location:  
**Lahore: Samanabad Bastami Road**

Registration Date:  
**16-Feb-2022 18:59**

Reference:  
**Standard.**  
**Standard.**

Consultant:  
.

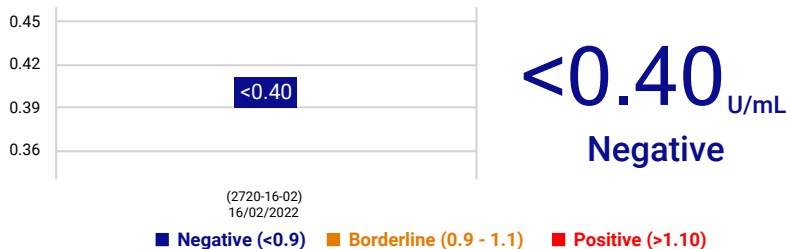


Patient Number: **2701-22-9534910**  
Case Number: **2720-16-02**

## Department of Chemical Pathology

Reporting Time: 17-Feb-2022 04:53

### Serum Helicobacter Pylori IgG



**Methodology:** Chemiluminescence Immunoassay Technique

Electronically verified report. No signature required. Lab reports should be interpreted by a physician in correlation with clinical and radiologic findings.

Dr. Hijab Batool  
Resident Chemical Pathologist

Dr. M. Dilawar Khan  
Consultant Chemical Pathologist

Dr. N. A. Malik  
M.B.B.S. (Pb), M. Phil.  
Consultant Haematologist

Dr. Ayisha Imran  
M.B.B.S., F.C.P.S.  
Consultant Haematologist

Dr. M. Dilawar Khan  
M.B.B.S., M.C.P.S., F.C.P.S.  
Consultant Chemical Pathologist

Dr. Omar Chughtai  
M.B.B.S., M.D., F.C.A.P.  
Diplomate American Board of Anatomic  
and Clinical Pathology Consultant  
Pathologist

Dr. A. S. Chughtai  
M.B.B.S., M.I.A.C., M.Phil.  
F.C.P.S., F.C.P.P. Consultant Pathologist



## Department of Chemical Pathology

Reporting Time: 16-Feb-2022 23:43

### Liver Function Tests

Test	Reference Value	Unit	2720-16-02 16-Feb-2022 18:59
Serum Total Bilirubin	0.10 - 1.20	mg/dL	0.5
Serum Conjugated Bilirubin	UPTO 0.30	mg/dL	0.2
Serum Unconjugated Bilirubin	0.10 - 1.00	mg/dL	0.3
Serum ALT (SGPT)	UPTO 45.00	U/L	19
Serum AST (SGOT)	UPTO 35.00	U/L	25
Serum Alkaline Phosphatase	50.00 - 116.00	U/L	<b>125</b>
Serum Gamma GT	UPTO 55.00	U/L	34
Serum Total Protein	6.00 - 8.50	g/dL	8.3
Serum Albumin	3.50 - 5.20	g/dL	4.9
Serum Globulins	1.80 - 3.50	g/dL	3.4
A/G Ratio	1.00 - 2.20		1.4

**Note:** The changes in reference values are effective from 21 October 2019.

Electronically verified report. No signature required. Lab reports should be interpreted by a physician in correlation with clinical and radiologic findings.

Dr. Hijab Batool  
Resident Chemical Pathologist

Dr. M. Dilawar Khan  
Consultant Chemical Pathologist

Dr. N. A. Malik  
M.B.B.S. (Pb), M. Phil.  
Consultant Haematologist

Dr. Ayisha Imran  
M.B.B.S., F.C.P.S.  
Consultant Haematologist

Dr. M. Dilawar Khan  
M.B.B.S., M.C.P.S., F.C.P.S.  
Consultant Chemical Pathologist

Dr. Omar Chughtai  
M.B.B.S., M.D., F.C.A.P.  
Diplomate American Board of Anatomic  
and Clinical Pathology Consultant  
Pathologist

Dr. A. S. Chughtai  
M.B.B.S., M.I.A.C., M.Phil.  
F.C.P.S., F.C.P.P. Consultant Pathologist