

story board

this graph explains about the total asse..

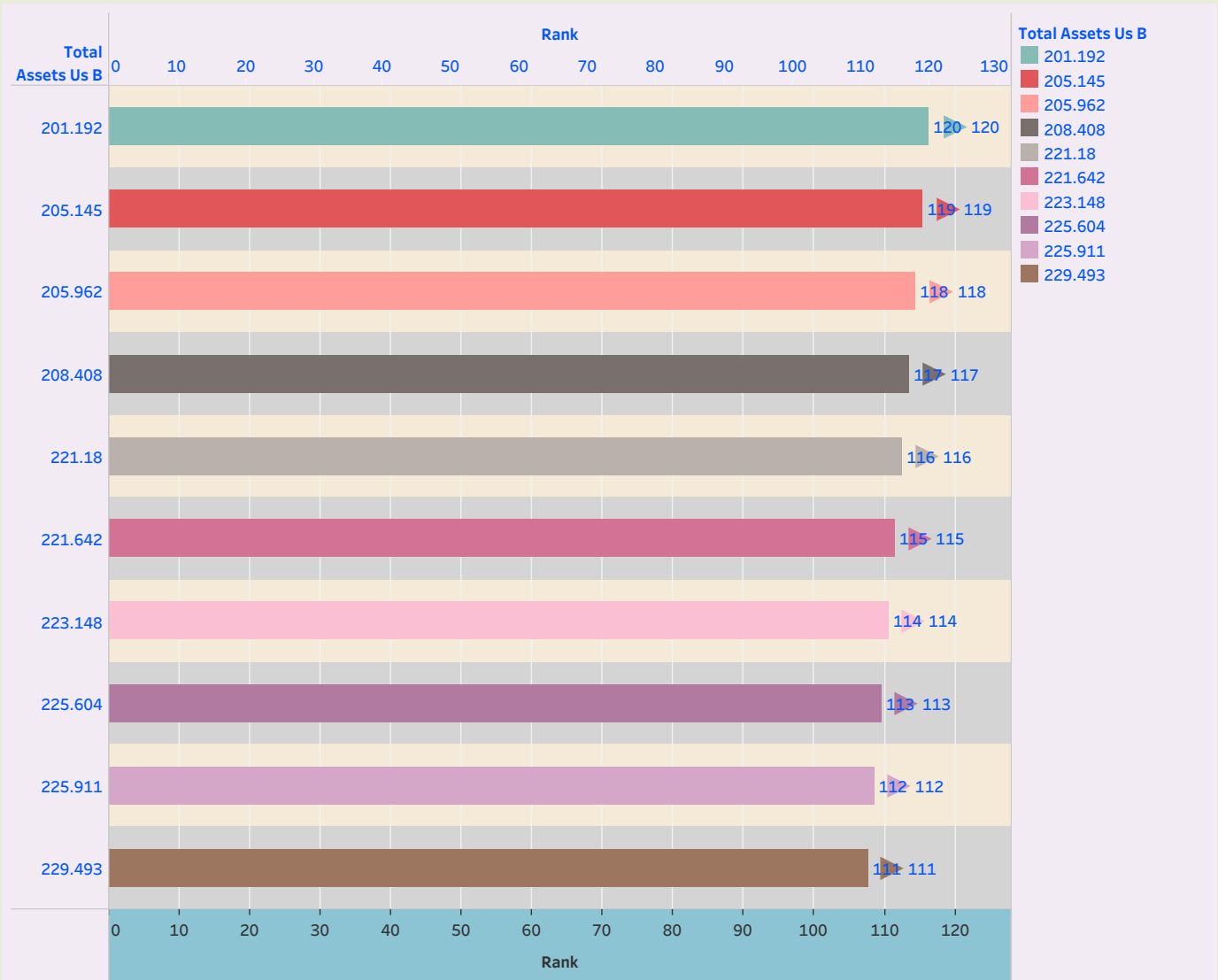
totalassets based on the bank in the world

this graph expline the top banks accor..

assets proportion with top 10 countri..

contry with total assets based on inc..

total assets based on the country



story board

this graph explaines about the total asse..	totalassets based on the bank in the world	this graph expline the top banks accor..	assets proportion with top 10 countri..	contry with total assets based on inc..	total assets based on the country
---	--	--	---	---	-----------------------------------

ABN AMRO Group NV Agricultural Development Bank of China
Australia & New Zealand Banking Group Banco Bradesco SA Banco Sabadell Banco Santander
Bank of America Banco do Brasil SA Bank of Beijing Bank of China Bank of Communications Bank of Jiangsu
Bank of Montreal Bank of New York Mellon Corp Bank of Nova Scotia Bank of Shanghai Bankia
Barclays PLC Bayerische Landesbank BB&T Corporation BBVA Belfius BNP Paribas Brazilian Development Bank (BNDES)
Caixa Economica Federal CaixaBank Canadian Imperial Bank of Commerce
Capital One Financial Corporation Cassa Depositi e Prestiti (CDP) Cathay Financial Holding
Charles Schwab Corp China CITIC Bank Corp China Construction Bank Corp China Development Bank
China Everbright Bank China Guangfa Bank (CGB) China Merchants Bank
China Minsheng Banking Corp China ZheShang Bank (CZBank) Citigroup Inc Commerzbank
Commonwealth Bank of Australia Credit Agricole Group Credit Mutuel Credit Suisse Group
Danske Bank DBS Group Holdings Deutsche Bank Dexia Agricultural Bank of China

Total Assets ..
Abc 1,387.79
Abc 1,528.89
Abc 1,730.08
Abc 1,766.85
Abc 1,843.06
Abc 2,112.04
Abc 2,201.86
Abc 2,281.23
Abc 2,348.11
Abc 2,989.16
Abc 3,232.68
Abc 3,397.13
.. 3,397.13

- Bank
- ABN AMR..
 - Agricultur..
 - Australia ..
 - Banco Bra..
 - Banco Sab..
 - Banco San..
 - Bank of A..
 - Banco do B..
 - Bank of Be..
 - Bank of Ch..
 - Bank of Co..
 - Bank of Jia..
 - Bank of M..

story board

this graph explains about the total asse..

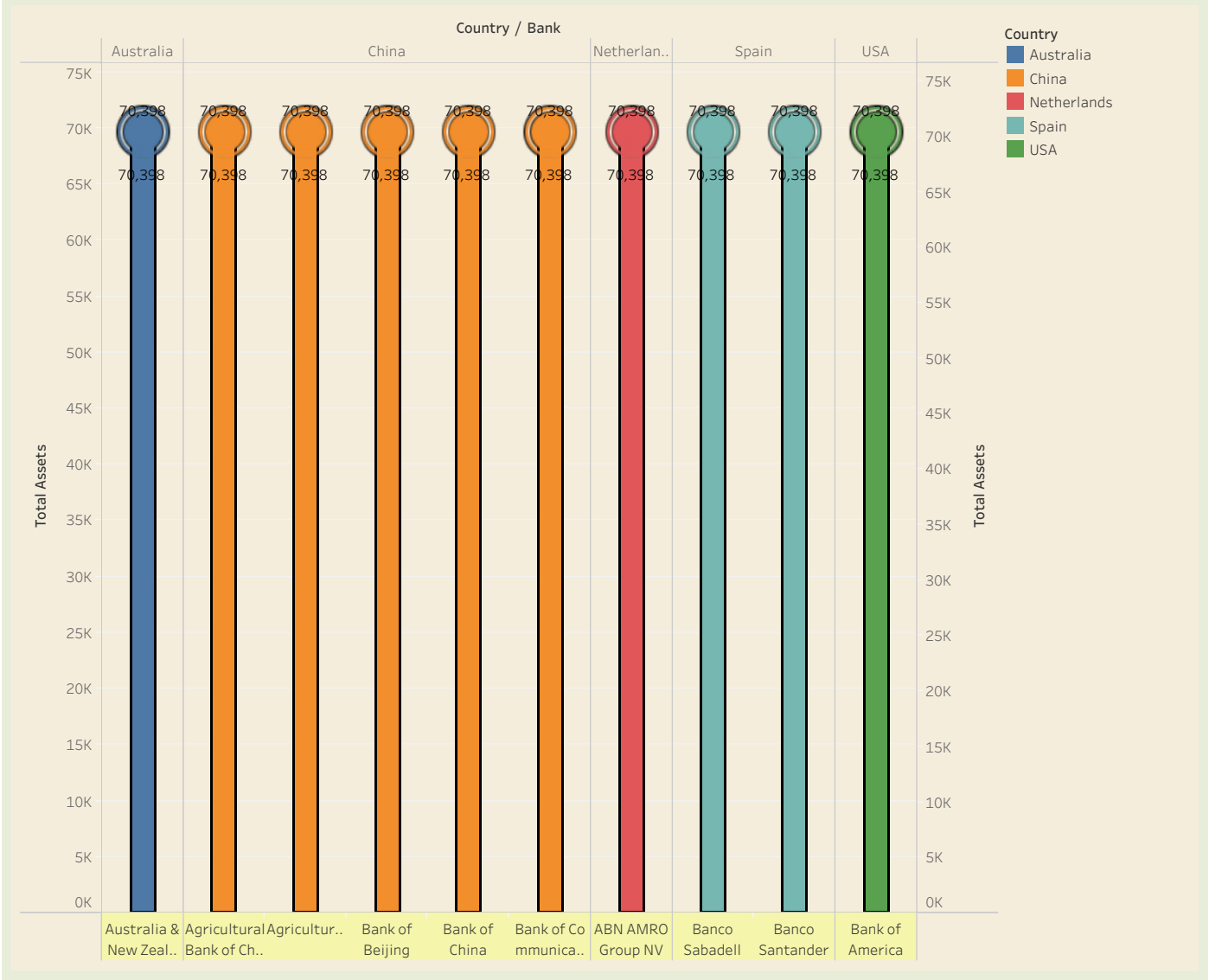
totalassets based on the bank in the world

this graph expline the top banks accor..

assets proportion with top 10 countri..

contry with total assets based on inc..

total assets based on the country



story board

this graph explains
about the total asse..

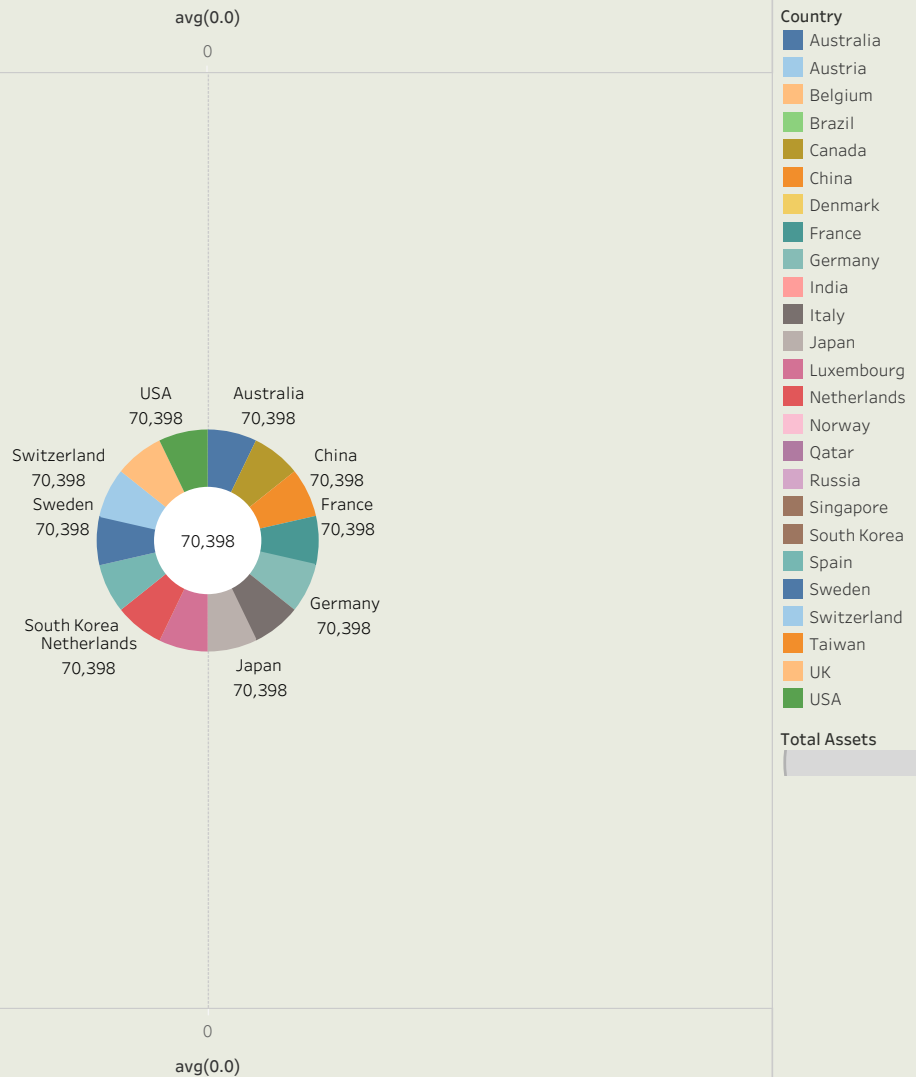
totalassets based on
the bank in the world

this graph explaine
the top banks accor..

assets proportion
with top 10 countri..

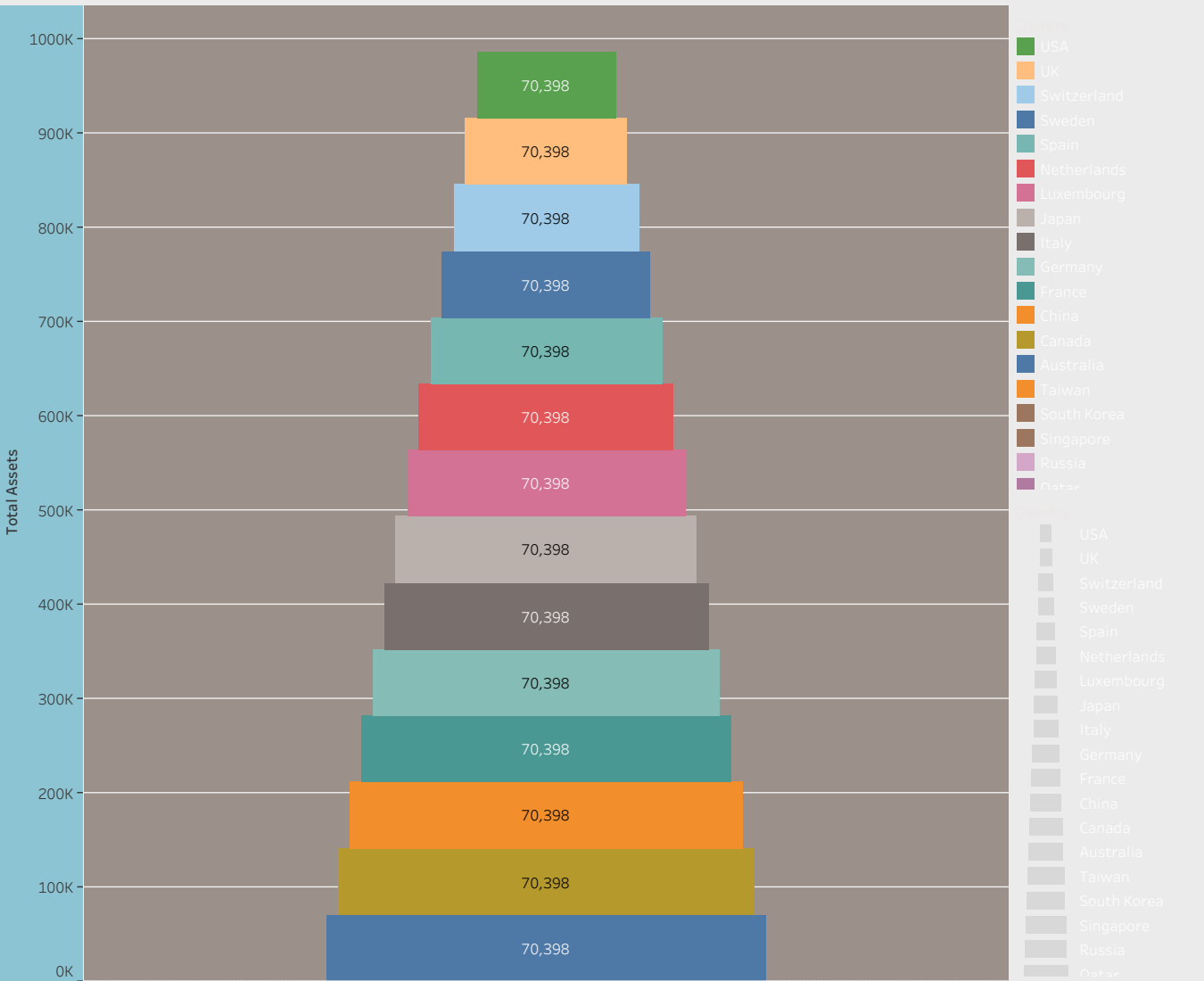
country with total
assets based on inc..

total assets based on
the country



story board

this graph explains about the total asse..	totalassets based on the bank in the world	this graph expline the top banks accor..	assets proportion with top 10 countri..	contry with total assets based on inc..	total assets based on the country
--	--	--	---	---	-----------------------------------



story board

- this graph explaines about the total asse..
- totalassets based on the bank in the world
- this graph expline the top banks accor..
- assets proportion with top 10 countri..
- contry with total assets based on inc..
- total assets based on the country

