

Cucumber Report

26-Aug-2021, 3:29:51 pm

Start : Aug 26, 3:28:41.479 pm

End : Aug 26, 3:29:49.444 pm

Duration : 1 m 7.965 s

Features

Scenarios

Steps

PASSED - 0

FAILED - 1

SKIPPED - 0

PASSED - 4

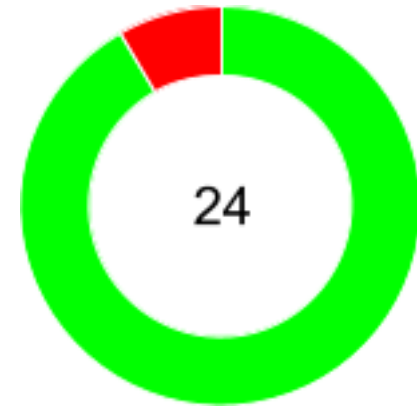
FAILED - 2

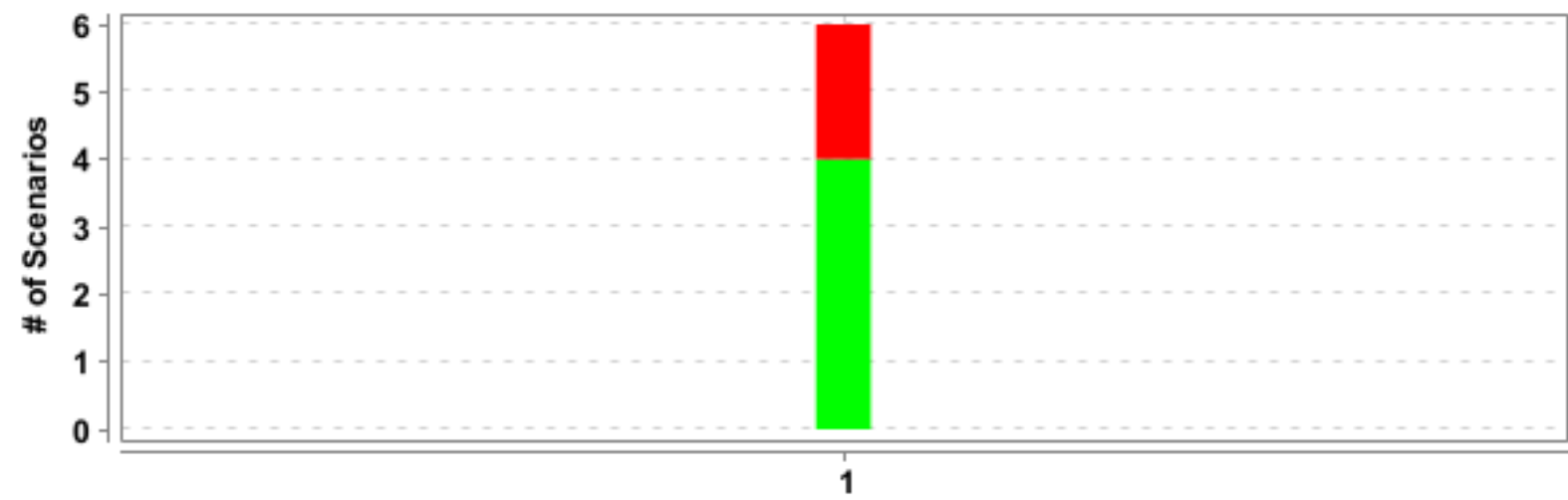
SKIPPED - 0

PASSED - 22

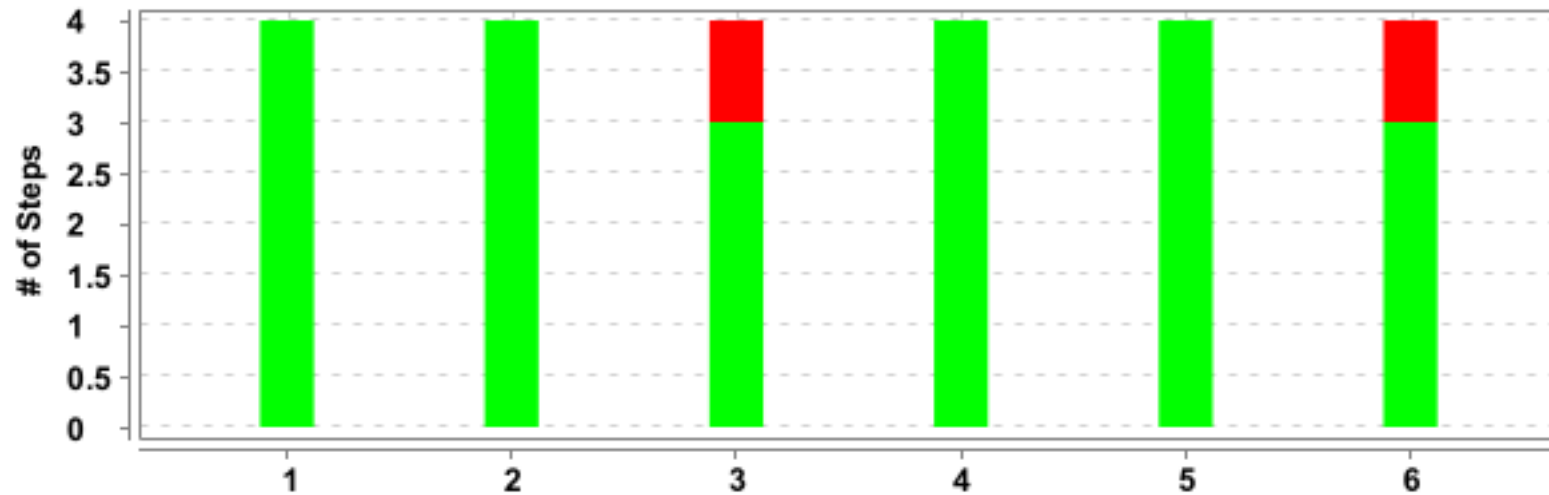
FAILED - 2

SKIPPED - 0




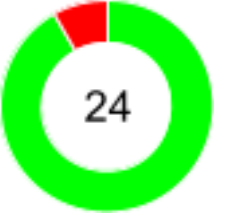


#	Feature Name	T	P	F	S	Duration
1	Contact us Feature	6	4	2	0	1 m 7.965 s

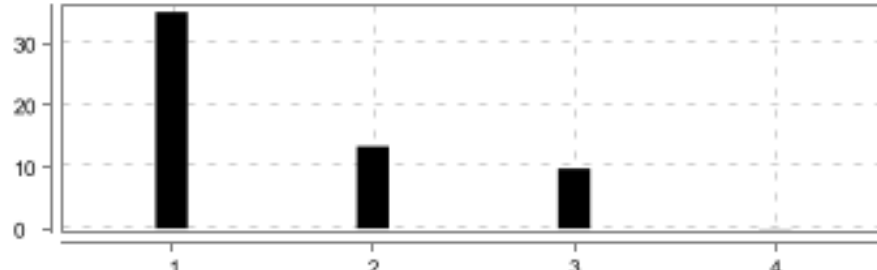



#	Feature Name	Scenario Name	T	P	F	S	Duration
1	<u>Contact us Feature</u>	<u>Contact Us scenario with different set of data</u>	4	4	0	0	1 m 6.904 s
2	<u>Contact us Feature</u>	<u>Contact Us scenario with different set of data</u>	4	4	0	0	1 m 7.950 s
3	<u>Contact us Feature</u>	<u>Contact Us scenario with different set of data</u>	4	3	1	0	59.199 s
4	<u>Contact us Feature</u>	<u>Contact Us scenario with different set of data</u>	4	4	0	0	55.763 s
5	<u>Contact us Feature</u>	<u>Contact Us scenario with different set of data</u>	4	4	0	0	59.224 s
6	<u>Contact us Feature</u>	<u>Contact Us scenario with different set of data</u>	4	3	1	0	59.132 s

(F)- Contact us Feature

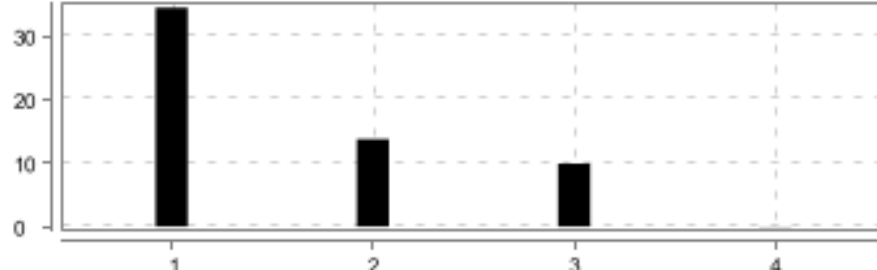

FAILED	DURATION - 1 m 7.965 s	Scenarios		Steps	
/ 3:28:41.479 pm // 3:29:49.444 pm /		Total - 6		Total - 24	
		Pass - 4		Pass - 22	
		Fail - 2		Fail - 2	
		Skip - 0		Skip - 0	

(S)- Contact Us scenario with different set of data

<div><div>PASSED</div><div>DURATION - 1 m 6.904 s</div></div>		<div></div>	<div>Steps</div> <div>Total - 4</div> <div>Pass - 4</div> <div>Fail - 0</div> <div>Skip - 0</div>	<div></div>
/ 3:28:41.491 pm // 3:29:48.395 pm /				
Contact us Feature				

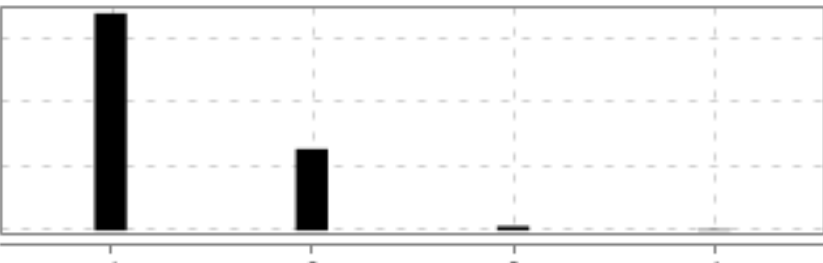

#	Step / Hook Details	Status	Duration
1	Given user navigates to contact us page	PASSED	35.043 s
2	When user fills the form from given sheetname "contactus" and rownumber 0	PASSED	13.310 s
3	Then user clic on send Button	PASSED	9.705 s
4	Then it shows a successfull message "Your message has been successfully sent to our team."	PASSED	0.050 s

(S)- Contact Us scenario with different set of data

<div><div>PASSED</div><div>DURATION - 1 m 7.950 s</div></div>		<div></div>	<div>Steps</div> <div>Total - 4</div> <div>Pass - 4</div> <div>Fail - 0</div> <div>Skip - 0</div>	<div></div>
/ 3:28:41.494 pm // 3:29:49.444 pm /				
Contact us Feature				

#	Step / Hook Details	Status	Duration
1	Given user navigates to contact us page	PASSED	34.424 s
2	When user fills the form from given sheetname "contactus" and rownumber 1	PASSED	13.755 s
3	Then user clic on send Button	PASSED	9.912 s
4	Then it shows a successfull message "Your message has been successfully sent to our team."	PASSED	0.039 s

(S)- Contact Us scenario with different set of data

<div>FAILED</div> <div>DURATION - 59.199 s</div>		<div></div>	<div>Steps</div> <div>Total - 4</div> <div>Pass - 3</div> <div>Fail - 1</div> <div>Skip - 0</div>	<div></div>
/ 3:28:41.498 pm // 3:29:40.697 pm /				
Contact us Feature				

#	Step / Hook Details	Status	Duration
1	Given user navigates to contact us page	PASSED	34.161 s
2	When user fills the form from given sheetname "contactus" and rownumber 2	PASSED	12.805 s
3	Then user clic on send Button	PASSED	0.677 s
4	Then it shows a successfull message "Your message has been successfully sent to our team."	FAILED	0.162 s

org.openqa.selenium.NoSuchElementException: no such element: Unable to locate element: {"method":"css selector","selector":"div#center_column p"} (Session info: chrome=92.0.4515.159) For documentation on this error, please visit: https://selenium.dev/exceptions/#no_such_element Build info: version: '4.0.0-beta-4', revision: '29f46d02dd' System info: host: 'A900HO_L_A9687', ip: '192.168.1.5', os.name: 'Windows 10', os.arch: 'amd64', os.version: '10.0', java.version: '16.0.2' Driver info: org.openqa.selenium.chrome.ChromeDriver Command: [f43ee4f0c9c8469500afce62ef3756f2, findElement {using=css selector, value=div#center_column p}] Capabilities {acceptInsecureCerts: false, browserName: chrome, browserVersion: 92.0.4515.159, chrome: {chromedriverVersion: 92.0.4515.107 (87a818b10553..., userDataDir: C:\Users\A9687\AppData\Loca...}, goog:chromeOptions: {debuggerAddress: localhost:55247}, javascriptEnabled: true, networkConnectionEnabled: false, pageLoadStrategy: normal, platform: WINDOWS, platformName: WINDOWS, proxy: Proxy(), se:cdp: ws://localhost:55247/devtoo..., se:cdpVersion: 92.0.4515.159, setWindowRect: true, strictFileInteractability: false, timeouts: {implicit: 0, pageLoad: 300000, script: 30000}, unhandledPromptBehavior: dismiss and notify, webauthn:extension:credBlob: true, webauthn:extension:largeBlob: true, webauthn:virtualAuthenticators: true} Session ID: f43ee4f0c9c8469500afce62ef3756f2

at java.base/jdk.internal.reflect.NativeConstructorAccessorImpl.newInstance0(Native Method)
at java.base/jdk.internal.reflect.NativeConstructorAccessorImpl.newInstance(NativeConstructorAccessorImpl.java:78)
at java.base/jdk.internal.reflect.DelegatingConstructorAccessorImpl.newInstance(DelegatingConstructorAccessorImpl.java:45)
at java.base/java.lang.reflect.Constructor.newInstanceWithCaller(Constructor.java:499)
at java.base/java.lang.reflect.Constructor.newInstance(Constructor.java:480)
at org.openqa.selenium.remote.codec.w3c.W3CHttpResponseCodec.createException(W3CHttpResponseCodec.java:200)
at org.openqa.selenium.remote.codec.w3c.W3CHttpResponseCodec.decode(W3CHttpResponseCodec.java:133)
at org.openqa.selenium.remote.codec.w3c.W3CHttpResponseCodec.decode(W3CHttpResponseCodec.java:53)

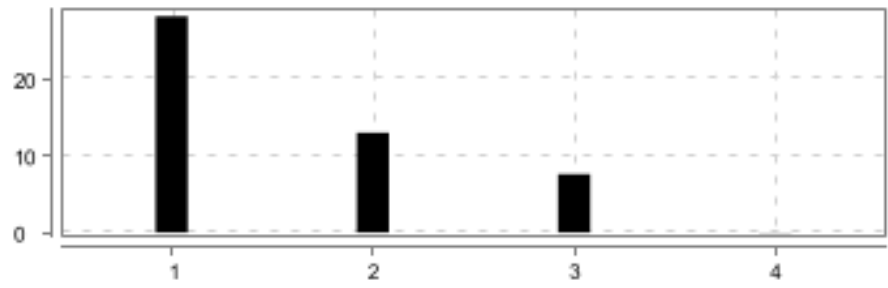

#	Step / Hook Details	Status	Duration
	<pre> at org.openqa.selenium.remote.HttpCommandExecutor.execute(HttpCommandExecutor.java:184) at org.openqa.selenium.remote.service.DriverCommandExecutor.invokeExecute(DriverCommandExecutor.java:162) at org.openqa.selenium.remote.service.DriverCommandExecutor.execute(DriverCommandExecutor.java:137) at org.openqa.selenium.remote.RemoteWebDriver.execute(RemoteWebDriver.java:612) at org.openqa.selenium.remote.RemoteWebDriver\$Mechanism\$2.findElement(RemoteWebDriver.java:1251) at org.openqa.selenium.remote.RemoteWebDriver.findElement(RemoteWebDriver.java:379) at org.openqa.selenium.remote.RemoteWebDriver.findElement(RemoteWebDriver.java:373) at com.pages.ContactUsPage.getSuccessMessg(ContactUsPage.java:44) at parallel.ContactUsSteps.it_shows_a_successfull_message(ContactUsSteps.java:53) at ?.it shows a successfull message "Your message has been successfully sent to our team."(file:///D:/Automation/POMPractice3/src/test/resources/parallel/ContactUs.feature:7) * Not displayable characters are replaced by '?'. </pre>		
	AFTER - parallel.Applicationshooks.tearDown(io.cucumber.java.Scenario)	PASSED	0.258 s
	Contact_Us_scenario_with_different_set_of_data		
	<div>Resource Limit Is Reached</div> <div>The resource request is unable to be met as a resource limit has been reached.</div> <div>+</div>		

(S)- Contact Us scenario with different set of data

<div>PASSED</div> <div>DURATION - 55.763 s</div>	<div><table><thead><tr><th>Step</th><th>Duration (s)</th></tr></thead><tbody><tr><td>1</td><td>22.294</td></tr><tr><td>2</td><td>14.521</td></tr><tr><td>3</td><td>8.511</td></tr><tr><td>4</td><td>0.065</td></tr></tbody></table></div>	Step	Duration (s)	1	22.294	2	14.521	3	8.511	4	0.065	<div>Steps</div> <div>Total - 4</div> <div>Pass - 4</div> <div>Fail - 0</div> <div>Skip - 0</div>	<div><div>4</div></div>
Step		Duration (s)											
1		22.294											
2		14.521											
3	8.511												
4	0.065												
<div>/ 3:28:41.500 pm // 3:29:37.263 pm /</div>													
<div>Contact us Feature</div>													

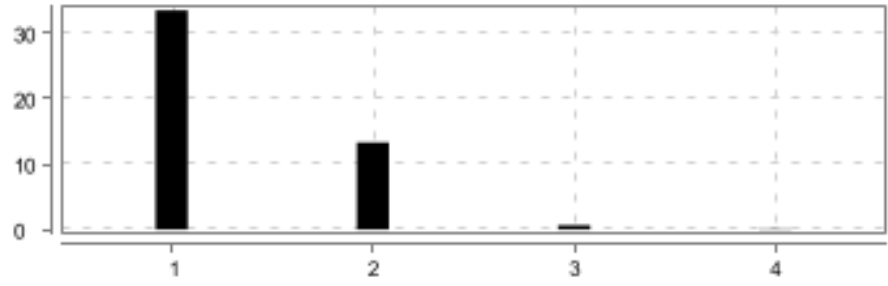

#	Step / Hook Details	Status	Duration
1	Given user navigates to contact us page	PASSED	22.294 s
2	When user fills the form from given sheetname "contactus" and rownumber 5	PASSED	14.521 s
3	Then user clic on send Button	PASSED	8.511 s
4	Then it shows a successfull message "Your message has been successfully sent to our team."	PASSED	0.065 s

(S)- Contact Us scenario with different set of data

<div>PASSED</div> <div>DURATION - 59.224 s</div>		<div></div>	<div>Steps</div> <div>Total - 4</div> <div>Pass - 4</div> <div>Fail - 0</div> <div>Skip - 0</div>	<div></div>
/ 3:28:41.505 pm // 3:29:40.729 pm /				
Contact us Feature				

#	Step / Hook Details	Status	Duration
1	Given user navigates to contact us page	PASSED	28.178 s
2	When user fills the form from given sheetname "contactus" and rownumber 4	PASSED	13.003 s
3	Then user clic on send Button	PASSED	7.629 s
4	Then it shows a successfull message "Your message has been successfully sent to our team."	PASSED	0.061 s

(S)- Contact Us scenario with different set of data

<div>FAILED</div> <div>DURATION - 59.132 s</div>		<div></div>	<div>Steps</div> <div>Total - 4</div> <div>Pass - 3</div> <div>Fail - 1</div> <div>Skip - 0</div>	<div></div>
<div>/ 3:28:41.507 pm // 3:29:40.639 pm /</div>				
<div>Contact us Feature</div>				

#	Step / Hook Details	Status	Duration
1	Given user navigates to contact us page	PASSED	33.495 s
2	When user fills the form from given sheetname "contactus" and rownumber 3	PASSED	13.312 s
3	Then user clic on send Button	PASSED	0.673 s
4	Then it shows a successfull message "Your message has been successfully sent to our team."	FAILED	0.116 s
	org.openqa.selenium.NoSuchElementException: no such element: Unable to locate element: {"method":"css selector","selector":"div#center_column p"} (Session info: chrome=92.0.4515.159) For documentation on this error, please visit: https://selenium.dev/exceptions/#no_such_element Build info: version: '4.0.0-beta-4', revision: '29f46d02dd' System info: host: 'A900HO_L_A9687', ip: '192.168.1.5', os.name: 'Windows 10', os.arch: 'amd64', os.version: '10.0', java.version: '16.0.2' Driver info: org.openqa.selenium.chrome.ChromeDriver Command: [5fbcae6350c32f9c7ef6ad3d6ade0f89, findElement {using=css selector, value=div#center_column p}] Capabilities {acceptInsecureCerts: false, browserName: chrome, browserVersion: 92.0.4515.159, chrome: {chromedriverVersion:		

#	Step / Hook Details	Status	Duration
	<p>92.0.4515.107 (87a818b10553..., userDataDir: C:\Users\A9687\AppData\Loca..., goog:chromeOptions: {debuggerAddress: localhost:57134}, javascriptEnabled: true, networkConnectionEnabled: false, pageLoadStrategy: normal, platform: WINDOWS, platformName: WINDOWS, proxy: Proxy(), se:cdp: ws://localhost:57134/devtoo..., se:cdpVersion: 92.0.4515.159, setWindowRect: true, strictFileInteractability: false, timeouts: {implicit: 0, pageLoad: 300000, script: 30000}, unhandledPromptBehavior: dismiss and notify, webauthn:extension:credBlob: true, webauthn:extension:largeBlob: true, webauthn:virtualAuthenticators: true} Session ID: 5fbcae6350c32f9c7ef6ad3d6ade0f89</p> <p>at java.base/jdk.internal.reflect.NativeConstructorAccessorImpl.newInstance0(Native Method) at java.base/jdk.internal.reflect.NativeConstructorAccessorImpl.newInstance(NativeConstructorAccessorImpl.java:78) at java.base/jdk.internal.reflect.DelegatingConstructorAccessorImpl.newInstance(DelegatingConstructorAccessorImpl.java:45) at java.base/java.lang.reflect.Constructor.newInstanceWithCaller(Constructor.java:499) at java.base/java.lang.reflect.Constructor.newInstance(Constructor.java:480) at org.openqa.selenium.remote.codec.w3c.W3CHttpResponseCodec.createException(W3CHttpResponseCodec.java:200) at org.openqa.selenium.remote.codec.w3c.W3CHttpResponseCodec.decode(W3CHttpResponseCodec.java:133) at org.openqa.selenium.remote.codec.w3c.W3CHttpResponseCodec.decode(W3CHttpResponseCodec.java:53) at org.openqa.selenium.remote.HttpCommandExecutor.execute(HttpCommandExecutor.java:184) at org.openqa.selenium.remote.service.DriverCommandExecutor.invokeExecute(DriverCommandExecutor.java:162) at org.openqa.selenium.remote.service.DriverCommandExecutor.execute(DriverCommandExecutor.java:137) at org.openqa.selenium.remote.RemoteWebDriver.execute(RemoteWebDriver.java:612) at org.openqa.selenium.remote.RemoteWebDriver\$Mechanism\$2.findElement(RemoteWebDriver.java:1251) at org.openqa.selenium.remote.RemoteWebDriver.findElement(RemoteWebDriver.java:379) at org.openqa.selenium.remote.RemoteWebDriver.findElement(RemoteWebDriver.java:373) at com.pages.ContactUsPage.getSuccessMessg(ContactUsPage.java:44) at parallel.ContactUsSteps.it_shows_a_successfull_message(ContactUsSteps.java:53) at ?.it shows a successfull message "Your message has been successfully sent to our team."(file:///D:/Automation/POMPractice3/src/test/resources/parallel/ContactUs.feature:7) * Not displayable characters are replaced by '?'. </p>		
	AFTER - parallel.Applicationshooks.tearDown(io.cucumber.java.Scenario)	PASSED	0.354 s
	Contact_Us_scenario_with_different_set_of_data		
	<p>Resource Limit Is Reached</p> <p>The resource is requested multiple times and it cannot be released because there is no way to open it.</p> <p>+</p>		

(Step) AFTER - parallel.
Applicationshooks.tearDown(io.cucumber.
java.Scenario)

(S) Contact Us scenario with different set
of data

(F) Contact us Feature

Resource Limit Is Reached

The website is temporarily unable to service your request as it exceeded resource limit. Please try again later.

(Step) AFTER - parallel.
Applicationshooks.tearDown(io.cucumber.
java.Scenario)

(S) Contact Us scenario with different set
of data

(F) Contact us Feature

Resource Limit Is Reached

The website is temporarily unable to service your request as it exceeded resource limit. Please try again later.