


















## March Headl that large

February has be  
are that Python  
keeps climbing.

The TIOBE Prog  
programming la  
the number of s  
web sites Goog  
calculate the ra  
programming la

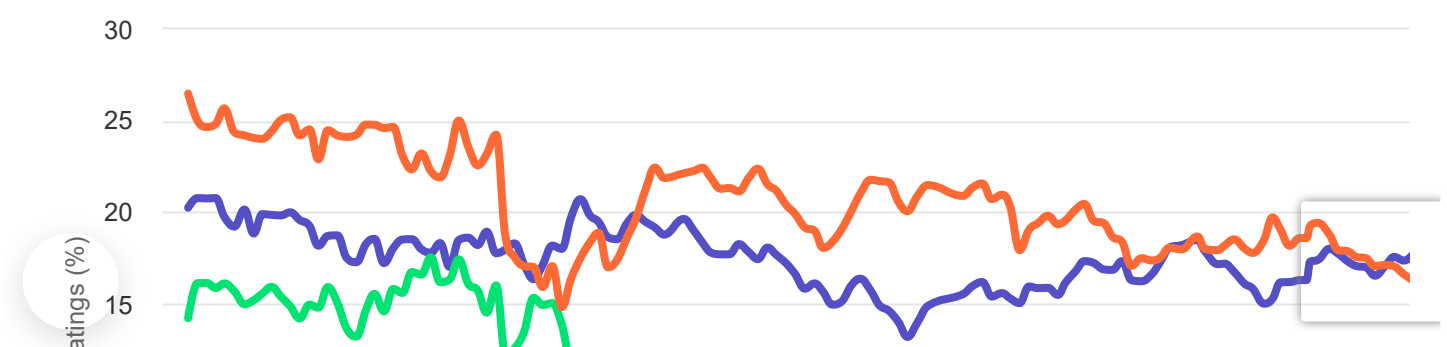
The index can k  
to make a strat  
when starting t  
found [here](#).

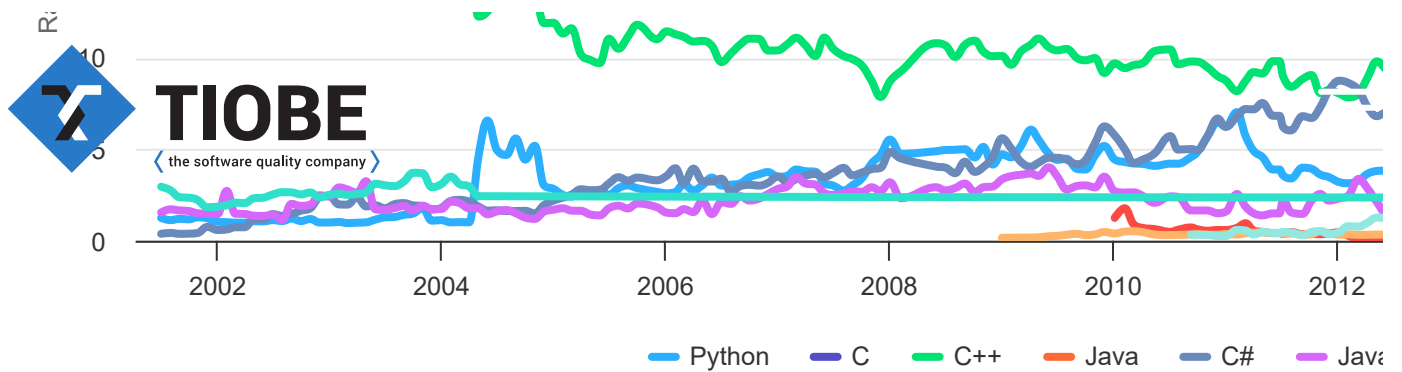
| Mar 2024   | M |
|--|---|
| 1  | 1 |
| 2  | 2 |
| 3  | 4 |
| 4  | 3 |
| 5  | 5 |
|  | 7 |

|    |    |    |   |       |        |
|----|----|----|---|-------|--------|
| 7  | 8  | ↑  |  SQL                    | 1.92% | -0.04% |
| 8  | 10 | ↑  |  Go                    | 1.56% | +0.32% |
| 9  | 14 | ↑↑ |  Scratch               | 1.46% | +0.45% |
| 10 | 6  | ↓↓ |  Visual Basic          | 1.42% | -3.33% |
| 11 | 11 |    |  Assembly language     | 1.39% | +0.28% |
| 12 | 9  | ↓  |  PHP                   | 1.32% | -0.29% |
| 13 | 12 | ↓  |  MATLAB                | 1.24% | +0.16% |
| 14 | 17 | ↑  |  Fortran               | 1.22% | +0.43% |
| 15 | 13 | ↓  |  Delphi/Object Pascal | 1.22% | +0.15% |
| 16 | 20 | ↑↑ |  Swift               | 1.08% | +0.38% |
| 17 | 19 | ↑  |  Rust                | 1.03% | +0.30% |
| 18 | 18 |    |  Ruby                | 1.01% | +0.24% |
| 19 | 35 | ↑↑ |  Kotlin              | 0.95% | +0.68% |
| 20 | 23 | ↑  |  COBOL               | 0.83% | +0.25% |

## TIOBE Programming

Source: [www.tiobe.com](http://www.tiobe.com)





## Other programming languages

The complete top 50 of programming languages is listed below. This overview is published unofficially, because it could be the case that we missed a language. If you have the impression there is a programming language lacking, please notify us at [tpci@tiobe.com](mailto:tpci@tiobe.com). Please also check the [overview of all programming languages](#) that we monitor.

| Position | Programming Language | Ratings |
|----------|----------------------|---------|
| 21       | R                    | 0.81%   |
| 22       | SAS                  | 0.77%   |
| 23       | D                    | 0.76%   |
| 24       | Ada                  | 0.75%   |
| 25       | F#                   | 0.68%   |
| 26       | Classic Visual Basic | 0.66%   |
| 27       | Lua                  | 0.62%   |
| 28       | Prolog               | 0.61%   |
| 29       | Perl                 | 0.58%   |
| 30       | Haskell              | 0.58%   |
| 31       | (Visual) FoxPro      | 0.55%   |
| 32       | Dart                 | 0.50%   |
| 33       | VBScript             | 0.47%   |
| 34       | Scala                | 0.46%   |
| 35       | Objective-C          | 0.42%   |