



--	--



108

11

70

107

4

201



ELIZABETH OSWALD

RED EYED VIREO  
CAROLINA WREN  
NORTHERN CARDINAL

ELIZABETH OSWALD

EUROPEAN STRALING  
NORTHERN CARDINAL  
FIELD SPARROW

- ☐ Acadian Flycatcher
- ☐ American Crow
- ☐ American Goldfinch
- ☐ American Redstart
- ☐ American Robin
- ☐ Baltimore Oriole
- ☐ Barn Swallow
- ☐ Barred Owl
- ☐ Blue Jay

- ☐ Acadian Flycatcher
- ☐ American Crow
- ☐ American Goldfinch
- ☐ American Kestrel
- ☐ American Redstart
- ☐ American Robin
- ☐ Bald Eagle
- ☐ Baltimore Oriole
- ☐ Barn Swallow

A donut chart illustrating the distribution of the number of publications per author. The chart is divided into three segments: a blue segment representing 3.29K publications (38.44%), a black segment representing 2.91K publications (34.05%), and a green segment representing 2.35K publications (27.51%).

Number of Publications	Percentage
3.29K	38.44%
2.91K	34.05%
2.35K	27.51%

- Elizabeth Os...
- Kimberly Ser...
- Brian Swimelar

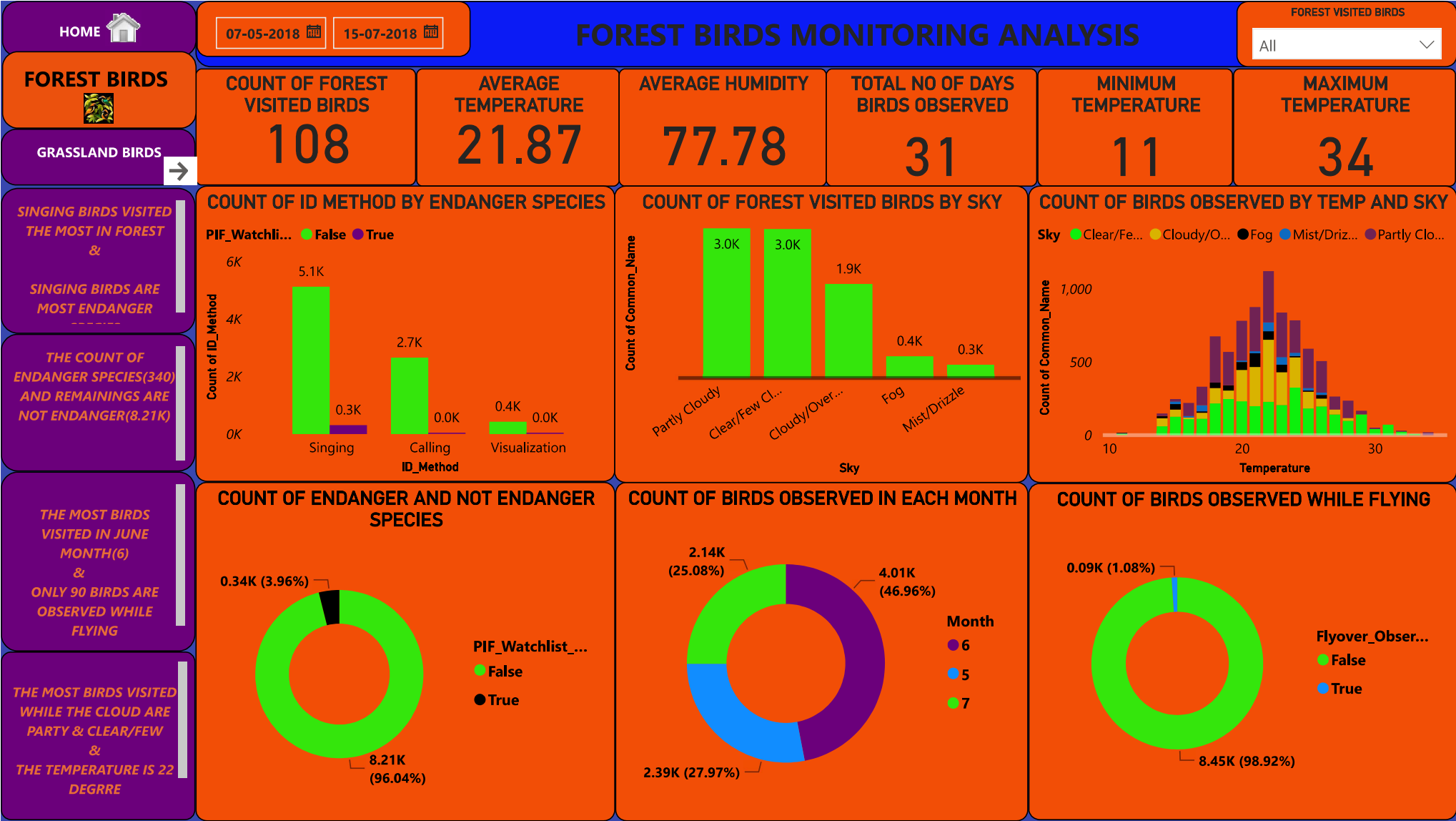
A donut chart illustrating the distribution of the number of publications per author. The chart is divided into three segments: a blue segment representing 3.11K publications (36.41%), a brown segment representing 2.99K publications (35.07%), and a green segment representing 2.43K publications (28.52%).

Number of Publications	Percentage
3.11K	36.41%
2.99K	35.07%
2.43K	28.52%

- Elizabeth Os...
- Kimberly Ser...
- Brian Swimelar

Common Name	Count of Visit
Red-eyed Vireo	694
Carolina Chickadee	646
Northern Parula	595
Eastern Towhee	541
Eastern Bluebird	486
Acadian Flycatcher	436
Red-bellied Nuthatch	398
Blue-gray Gnatcatcher	310
Ovenbird	303
American Goldfinch	294
Wood Thrush	290
Carolina Wren	273
Blue Jay	213
Downy Woodpecker	208
Scarlet Tanager	199
White-breasted Nuthatch	188
Mourning Dove	162

Common Name	Sum of Visit
European...	1216
Northern ...	1010
Field Spar...	1010
Indigo Bu...	846
American...	716
Carolina ...	716
Chipping ...	691
Grasshop...	628
Red-wing...	533
Barn Swal...	493
Song Spa...	471
Mourning...	420
Brown-he...	396
American...	381
Eastern T...	360
Eastern ...	360



HOME



07-05-2018



19-07-2018



## GRASSLAND BIRDS MONITORING ANALYSIS

GRASSLAND VISITED BIRDS

All



FORSET BIRDS



GRASSLAND BIRDS

COUNT OF GRASSLAND  
VISITED BIRDS

107

AVERAGE  
TEMPERATURE

23.25

AVERAGE HUMIDITY

69.61

TOTAL NO OF DAYS  
BIRDS OBSERVED

22

MINIMUM  
TEMPERATURE

11

MAXIMUM  
TEMPERATURE

37

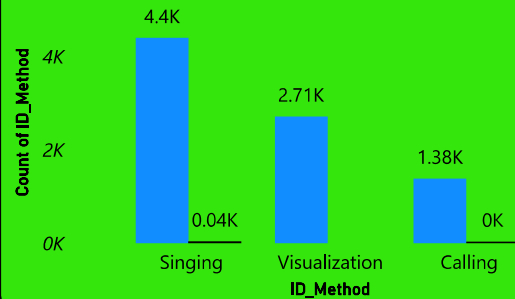
SINGING BIRDS VISITED  
THE MOST IN  
GRASSLAND  
&  
SINGING BIRDS ARE  
ONLY ENDANGER  
SPECIES

THE COUNT OF  
ENDANGER SPECIES(40)  
AND REMAININGS ARE  
NOT ENDANGER(8.49K)

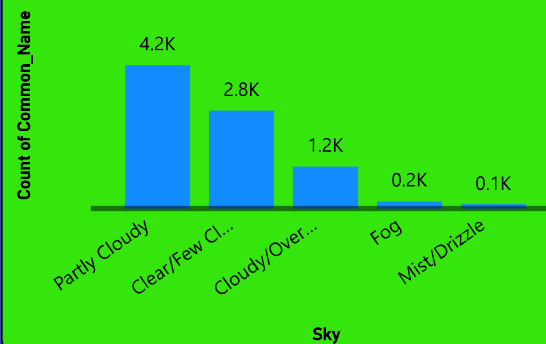
THE MOST BIRDS  
VISITED IN MAY  
MONTH(6)  
&  
NEARLY 1400 BIRDS ARE  
OBSERVED WHILE  
FLYING

THE MOST BIRDS VISITED  
WHILE THE CLOUD ARE  
PARTY  
&  
THE TEMPERATURE IS 22  
DEGRRE

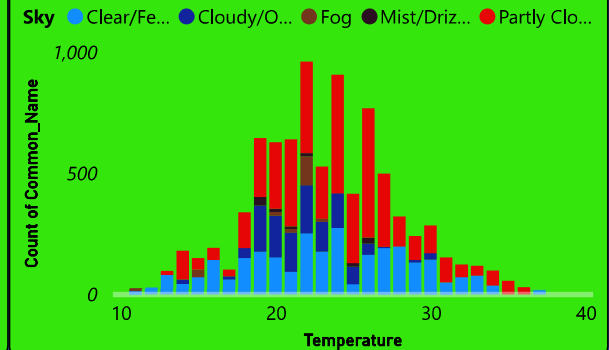
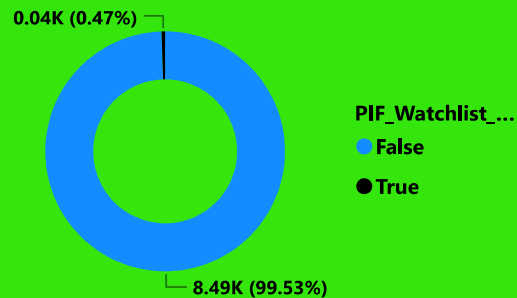
COUNT OF ID METHOD BY ENDANGER SPECIES

PIF\_Watchli... False True

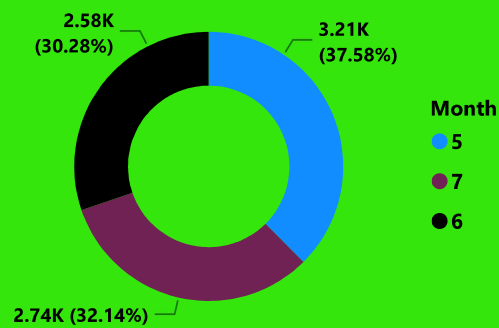
BIRDS VISITS BY SKY



BIRDS OBSERVED BY TEMP AND SKY

COUNT OF ENDANGER AND NOT ENDANGER  
SPECIES

BIRDS OBSERVED IN EACH MONTH



COUNT OF BIRDS OBSERVED WHILE FLYING

