

# PIZZA SALES REPORT

JAN 15 - DEC 15

pizza\_category

All

01-01-2015

31-12-2015



HOME

WORST OR  
BEST SELLER

817.86K  
Total\_Revenue

38.31  
Avg Order Value

49574  
Total Pizzas Sold

21350  
Total\_Order

2.32  
Avg Pizzas Per Order

DAYS

HIGHEST ORDER  
ON FRIDAY AND  
SATURDAY/  
THURSDAY

MONTH

HIGHEST ORDER  
ON JULY AND  
MAY

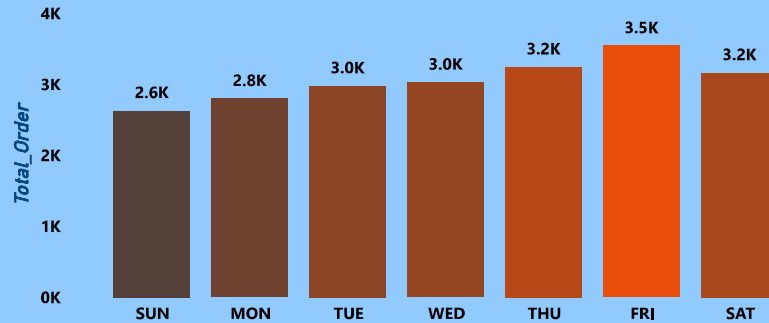
CATEGORY

CLASSIC CATEGORY  
CONTRIBUTES TO  
MAX SALES & TOTAL  
ORDERS

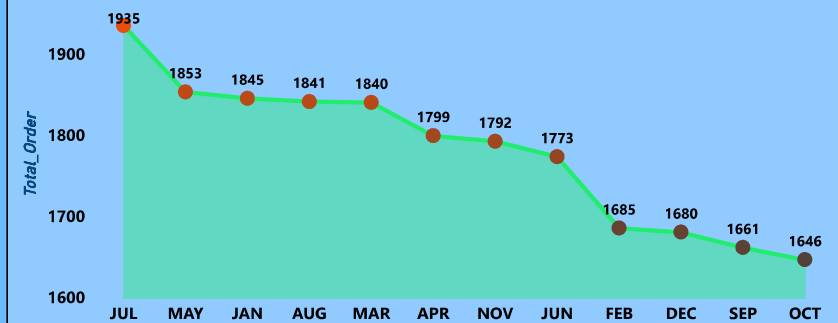
SIZE

LARGE SIZE PIZZA  
CONTRIBUTES TO  
MAX SALES

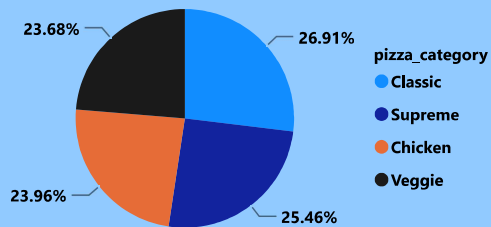
DAILY TREND FOR TOTAL ORDERS



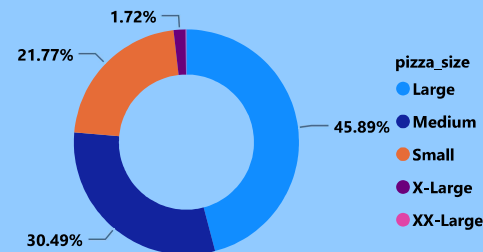
DAILY TREND FOR TOTAL ORDERS



PERCENTAGE OF SALES BY PIZZA CATEGORY



PERCENTAGE OF SALES BY PIZZA SIZE



TOTAL PIZZA SOLD BY PIZZA CATEGORY

