



<https://www.linkedin.com/in/panuganti-arun-kumar/>

SUPER STORE SALES REPORT

Sales by Category

Technology 0.84M

Furniture 0.74M

Office Supplies 0.72M

Total Sales

2M

Total Profit

286.40K

Total Quantity

38K

Avg. delivery days

3.96

Region

Central

East

South



Sales by Ship Mode

Standard Class 1.4M

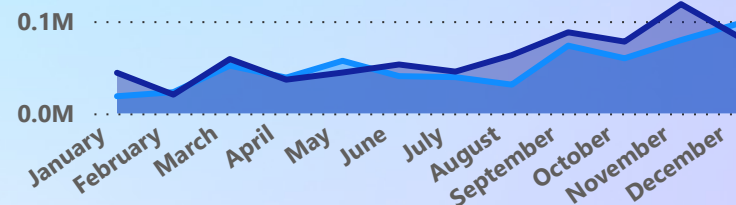
Second Class 0.5M

First Class 0.4M

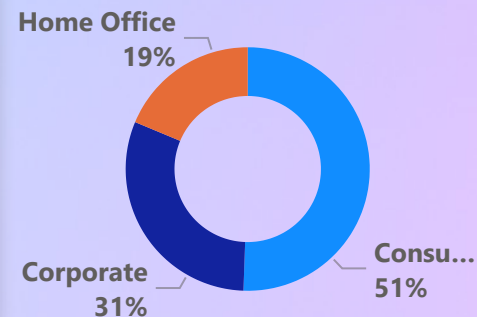
Same Day 0.1M

Monthly Sales by YoY

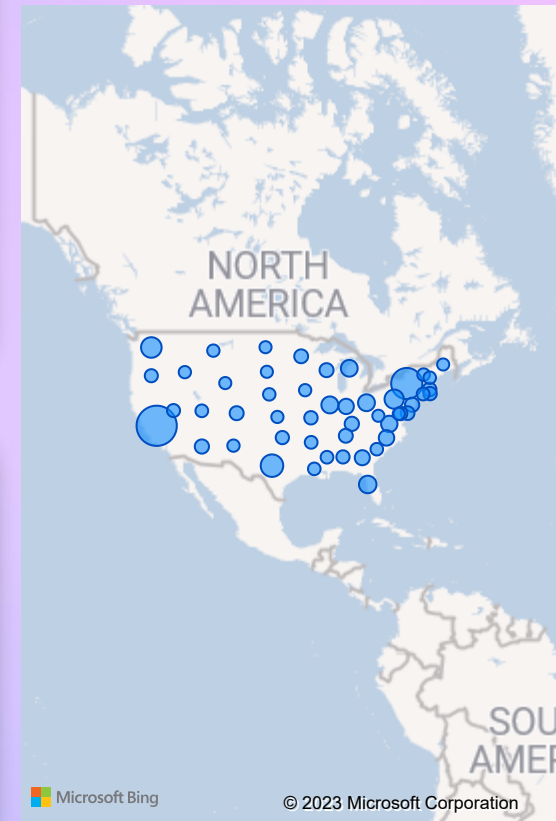
Year ● 2018 ● 2019



Sales by Segment



Sales and Profit by State



Sales by Sub-Category

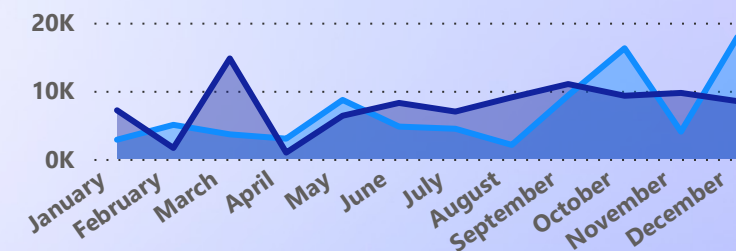
Phones 0.33M

Chairs 0.33M

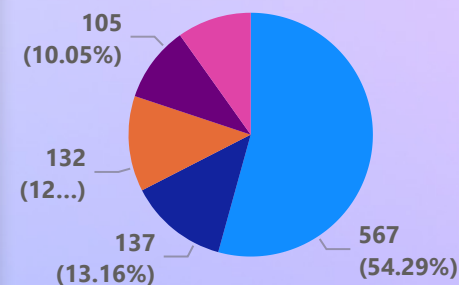
Storage 0.22M

Monthly Profit by YoY

Year ● 2018 ● 2019

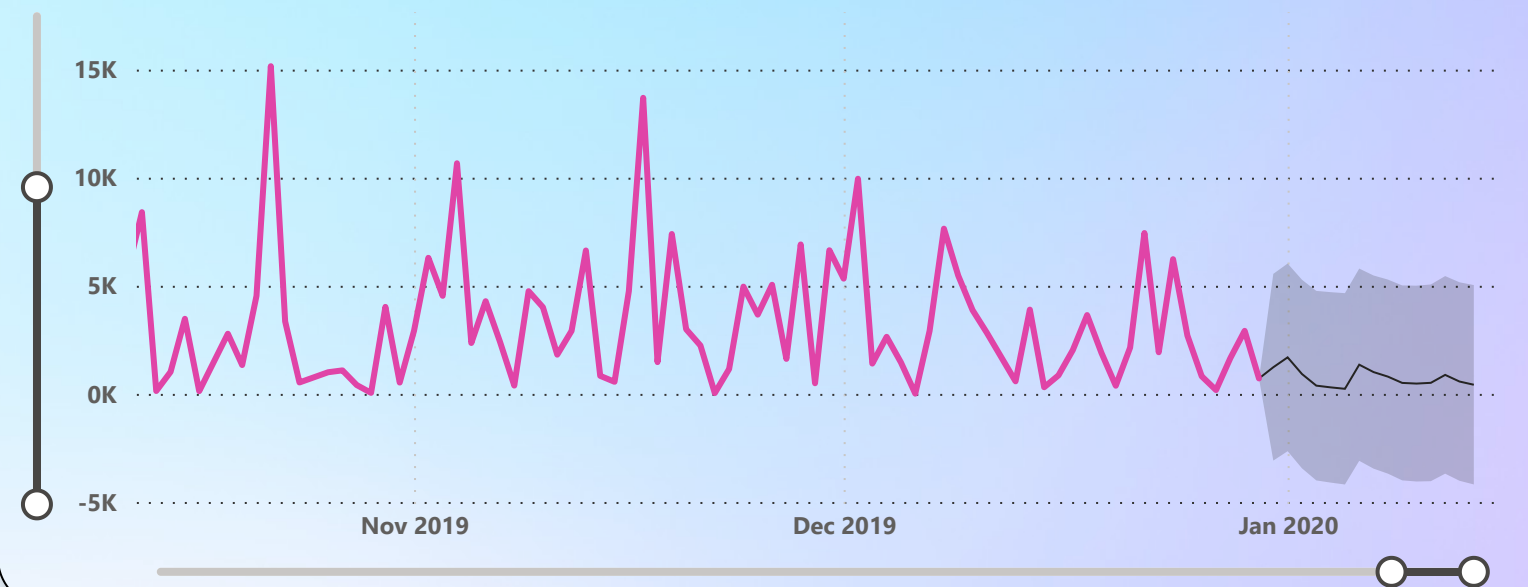


Discount by Sub-Category



SUPER STORE SALES FORECAST 15-DAYS FORECAST

Sum of TotalSales by Year, Quarter, Month and Day



Sales by States every Year

