

# HR ANALYTICS DASHBOARD

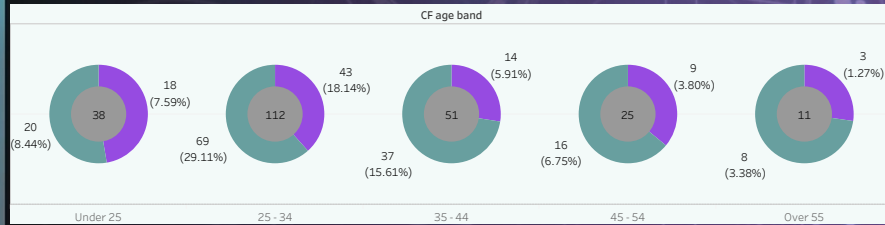
## KPI

Employee Count	Attrition Count	Attrition Rate	Active Employees	Avg. Age
1,470	237	16.12%	1,233	37

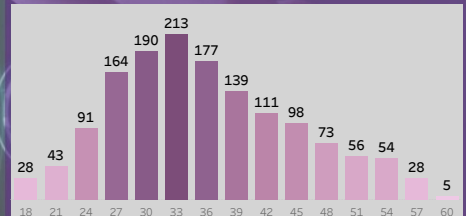
## Attrition by Gender

Gender	Count
Female	87
Male	150

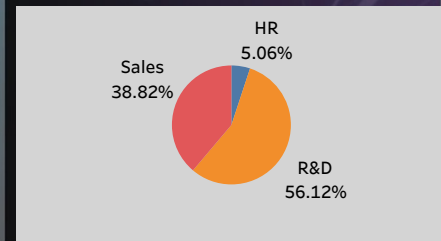
## Attrition Rate By Gender For Different Age Group



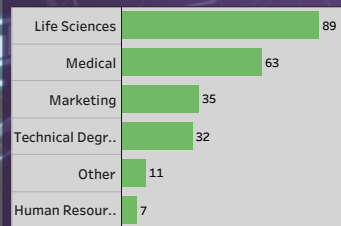
## No. of employees by age group



## Department wise attrition



## Education field wise attrition



## Job satisfaction rating

Job Role	Job Satisfaction				Grand Total
	1	2	3	4	
Healthcare Represe..	26	19	43	43	131
Human Resources	10	16	13	13	52
Laboratory Technici..	56	48	75	80	259
Manager	21	21	27	33	102
Manufacturing Direc..	26	32	49	38	145
Research Director	15	16	27	22	80
Research Scientist	54	53	90	95	292
Sales Executive	69	54	91	112	326
Sales Representative	12	21	27	23	83
Grand Total	289	280	442	459	1,470