

Super Store Sales Dashboard

Overview

Central

East

South

West

Sum of Sales

1.6M

Sum of...

22.3K

Count of...

5.9K

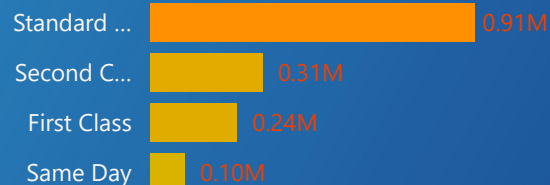
Sum of Profit

175.3K

Average of...

10

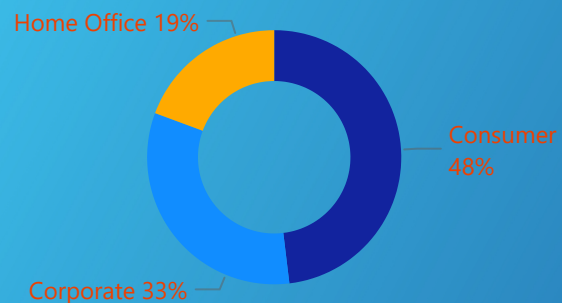
Sales by Ship Mode



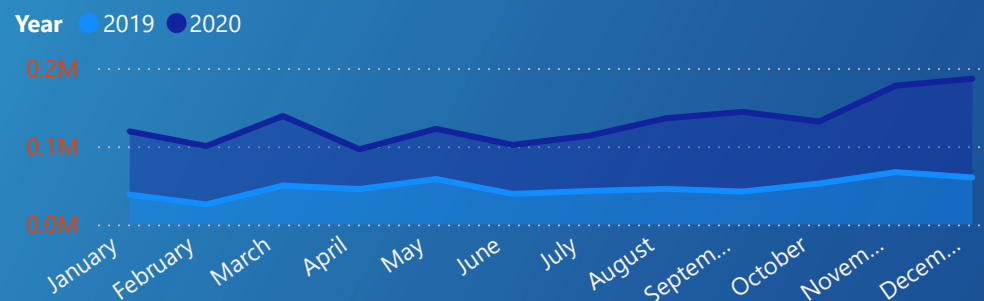
Sales and Profit by State



Sum of Sales by Segment



Monthly Sales by Year



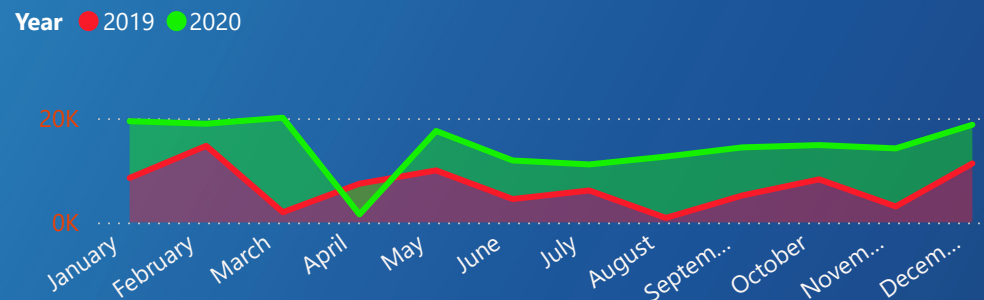
Sales by Category



Sum of Sales by Payment Mode



Monthly Profit by Year



Sales by Sub-Category



Super Store Sales Dashboard

Forecast (15 Days)

