

Arosa

Program Summary

[Download PDF](#)

Dec 1, 2022 - Dec 31, 2022

Total Program Costs this Period

\$876

Rewards Redeemed \$660

Program Fee \$216



Registered Caregivers

51%

Total Eligible Caregivers

283

Participating Branches

4

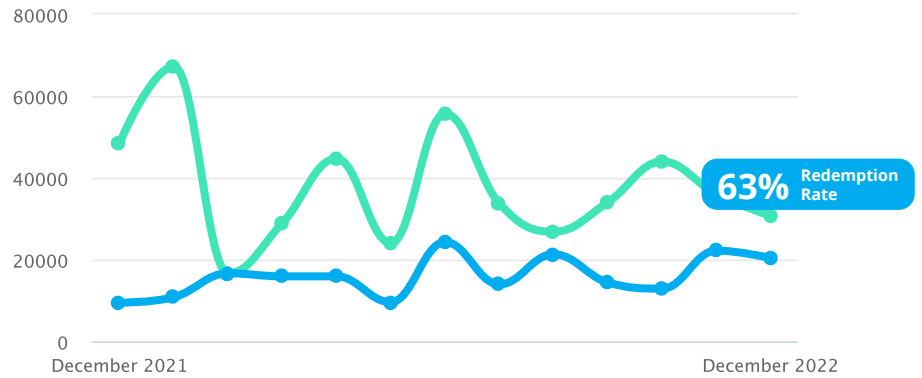
% Vaccinated/Boosted

38%

Average Caregiver Rating: 4.96



Incentives Earned vs Redeemed

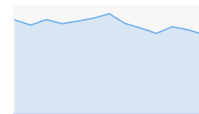


This Period

From Start of Program

56%

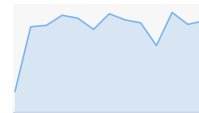
Successful Check-in/Out

**-15% ↓****24**

Missed Shifts

**60% ↑****54.83**

Avg Hours/caregiver

**352% ↑**

Total Redemptions this Period

Amazon - \$10	\$110	23.91%
Dunkin' Donuts - \$10	\$30	6.52%
Kroger - \$10	\$40	8.7%
Ulta Beauty - \$10	\$20	4.35%
HomeGoods - \$15	\$15	2.17%
Target - \$15	\$105	15.22%
Bloomin - \$20	\$20	2.17%
Darden Restaurants - \$20	\$20	2.17%
Walmart - \$20	\$320	34.78%

Arosa

Program Detail

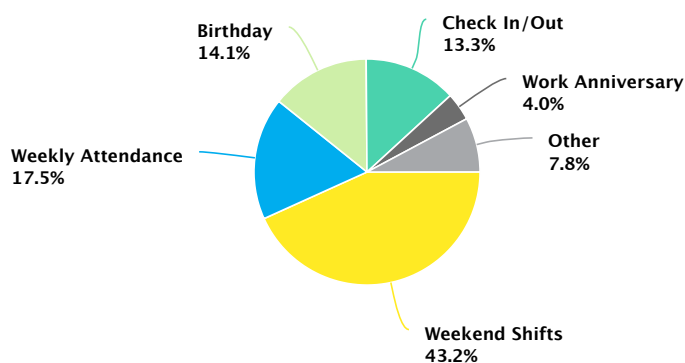
Branches

Name	Eligible Caregivers	% Registered	This period	All of program
			Rewards Redeemed	Total Rewards Redeemed
Boston	86	38%	\$70	\$270
CentralCoast	56	41%	\$160	\$995
Chicagoland	116	59%	\$265	\$4,115
OrangeCounty	25	80%	\$165	\$1,545
Totals	283	51%	\$660	\$6,925

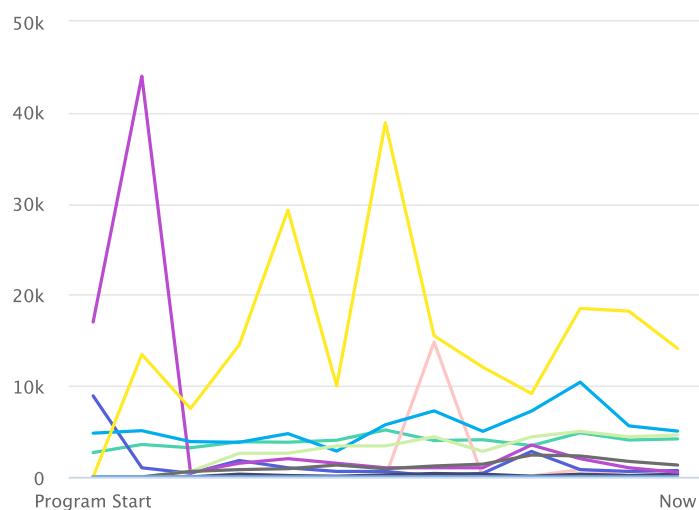
Caregiver Incentive Categories

This period

Dec 1, 2022 - Dec 31, 2022



Total trend since start of program



Legend

- Weekend Shifts 43.2%
- Weekly Attendance 17.5%
- Birthday 14.1%
- Check In/Out 13.3%
- Work Anniversary 4%
- Monthly Attendance 3.3%
- Register 2.1%
- COVID-19 Vaccination 1.5%
- One Time Reward 0.9%
- Caregiver Rating 0%