

HR ANALYSIS

Human Resources

Research & Developm...

Sales

Total no.
of employe...

9...

Attrition

133

Attrition_r
ate

1...

Avg age
of emp

37

Avg sal of
emp

6....

avg year

6.9

Attrition by
Gender

Male

Fem...

90

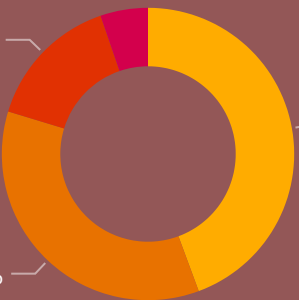
43

Attrition by education

Technical Degree
15.0%

Life Sciences
44.4%

Medical 35.3%



Attrition by Age

50

0

67

25

24

9

8

26-35

36-45

18-25

46-55

55+

AgeGroup

Attrition by Salary

Upto 5k

110

5k-10k

12

10k-15k

8

15k+

3

SalarySlab

0

100

Attrition by year

40

10

0

9

0

38

8

13

YearsAtCompany

8

14

0

Attrition by job role

Laboratory T...

62

Research Sci...

47

Manufacturi...

10

Healthcare R...

9

JobRole

0

50

HR ANALYSIS

Human Resources

Research & Developm...

Sales

Attrition performance based

low

73

Total no. of employees

446

Attrition

92

Attrition_rate

21%

Avg age of emp

37


Avg sal of emp

7.0K

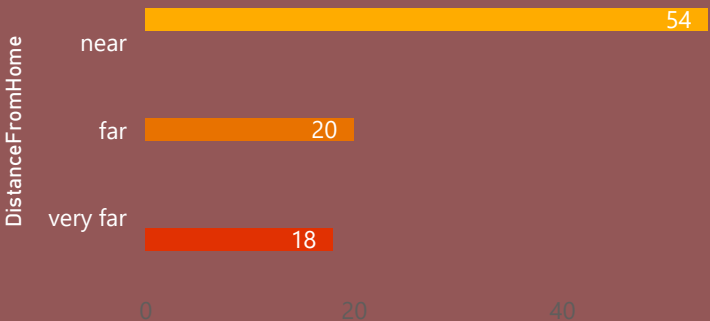
avg year

7.3

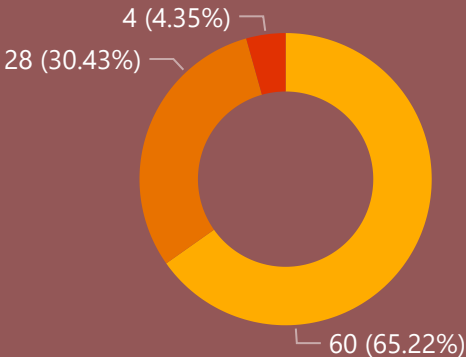
Attrition by work life balance




Attrition by distance



Attrition by business travel



Attrition by marital status



Attrition by job role

