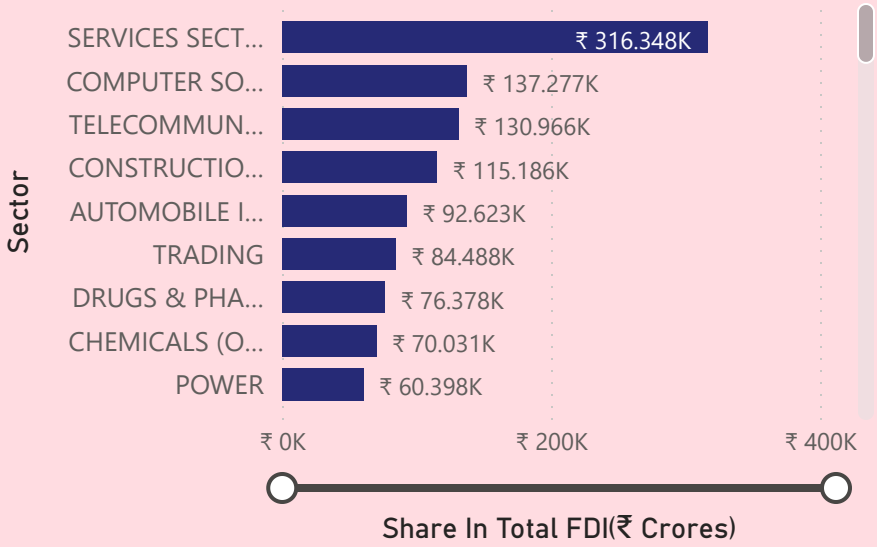





# FDI ANALYTICS

Sector-wise Share In FDI



Year-wise Share of a Sector



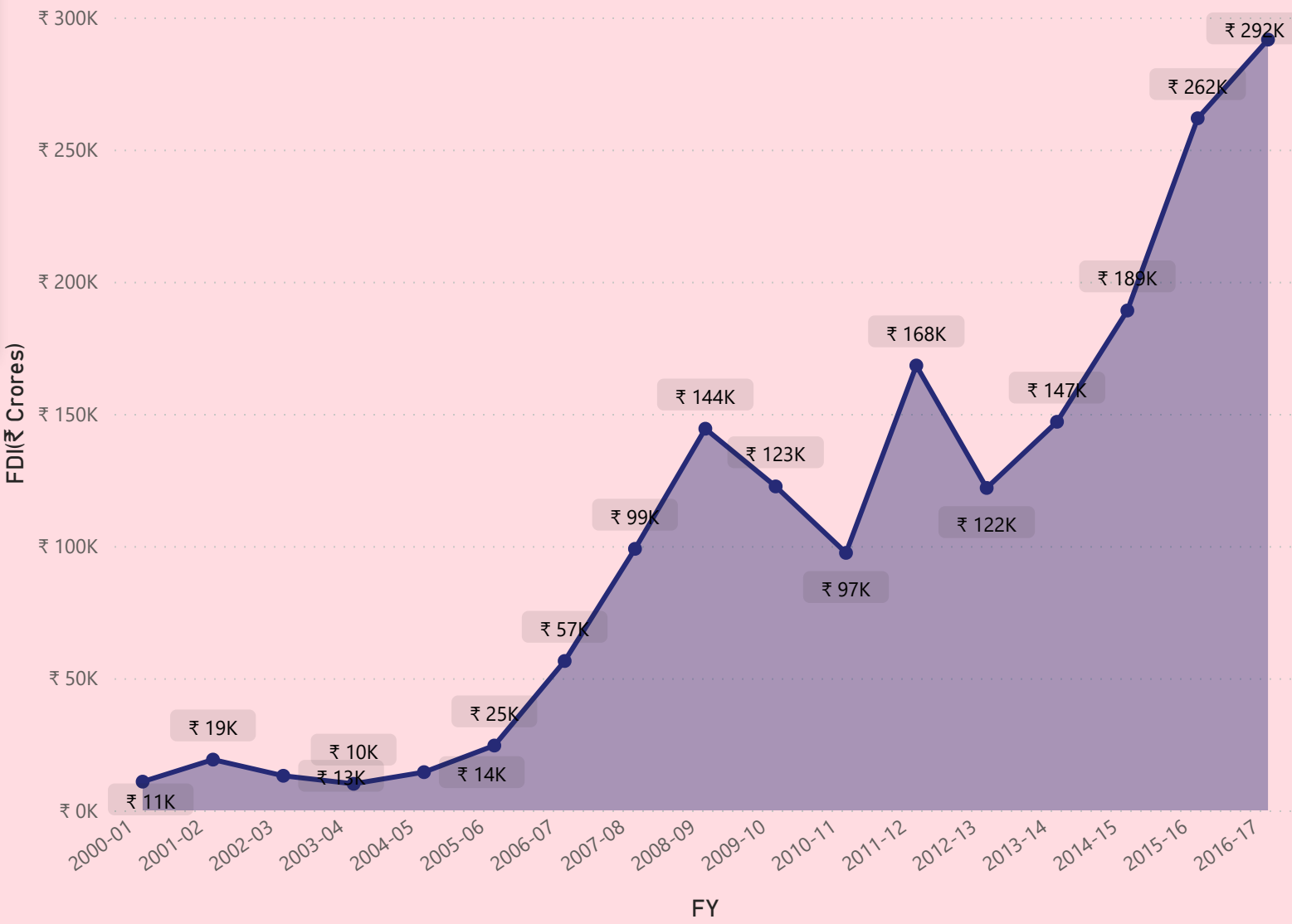
₹ 17,91,880.38

FDI(₹ Crores)

\$3,31,990.99

FDI(US\$ Million)

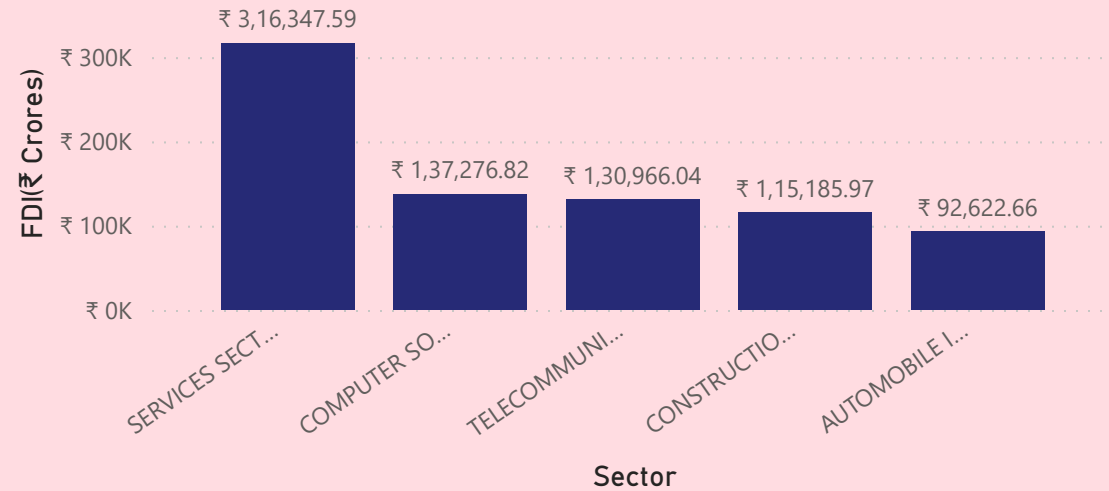
Year-wise FDI Inflow



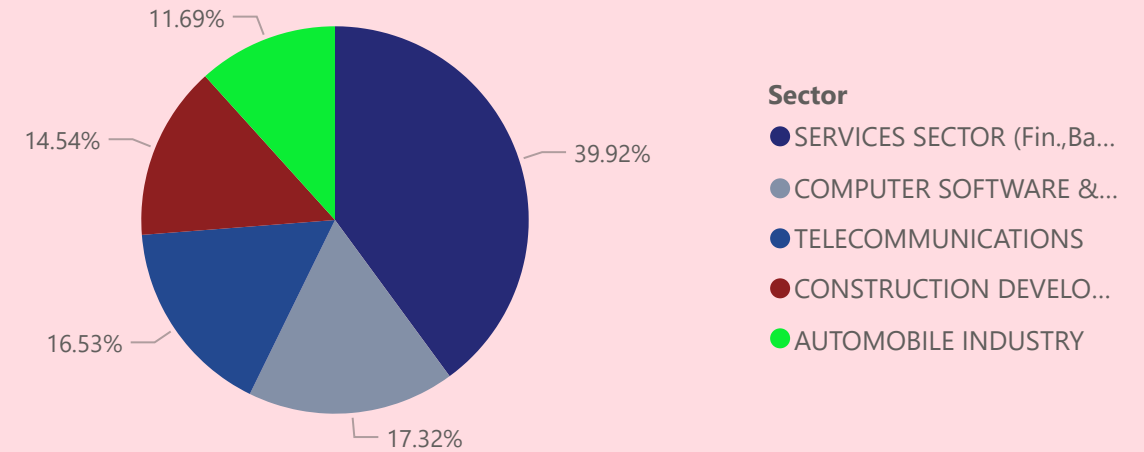
FY

All

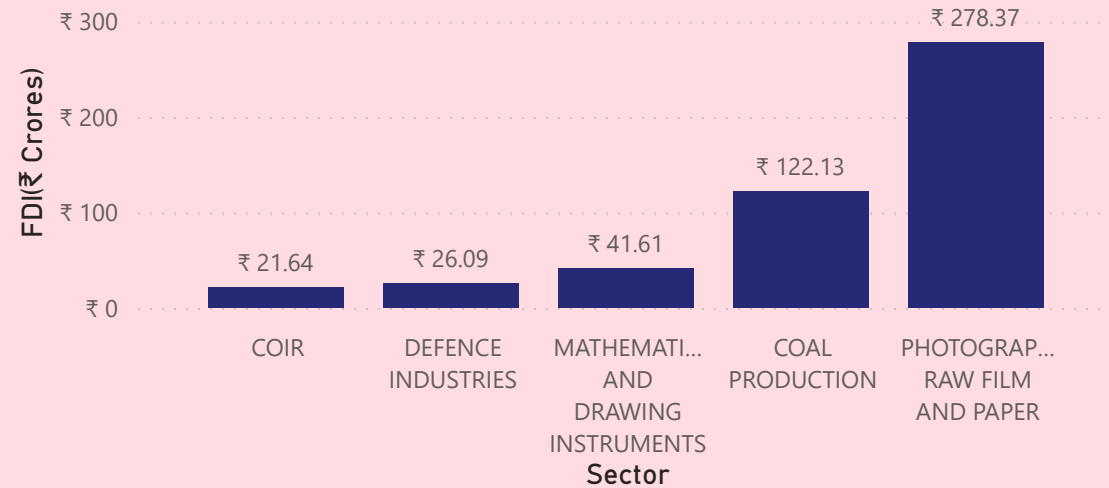
Top 5 Sectors by FDI Inflow



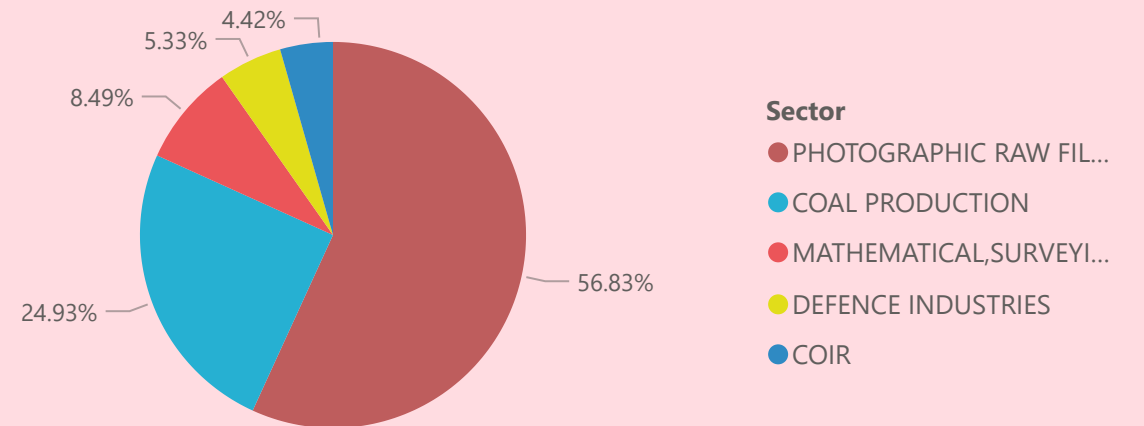
Share Among Top 5 Sectors



Bottom 5 Sectors by FDI Inflow



Share Among Bottom 5 Sectors





Sector	FDI(₹ Crores)	FDI(US\$ Million)	Year-wise Trend
SERVICES SECTOR (Fin.,Banking,Insurance,Non Fin/Business,Outsourcing,R&D,Courier,Tech. Testing and Analysis, Other)	₹ 3,16,347.59	\$59,476.49	
COMPUTER SOFTWARE & HARDWARE	₹ 1,37,276.82	\$24,669.49	
TELECOMMUNICATIONS	₹ 1,30,966.04	\$23,946.01	
CONSTRUCTION DEVELOPMENT: Townships, housing, built-up infrastructure and construction-development projects	₹ 1,15,185.97	\$24,293.09	
AUTOMOBILE INDUSTRY	₹ 92,622.66	\$16,673.92	
TRADING	₹ 84,487.83	\$14,210.88	
DRUGS & PHARMACEUTICALS	₹ 76,377.64	\$14,706.90	
CHEMICALS (OTHER THAN FERTILIZERS)	₹ 70,031.18	\$13,293.09	
POWER	₹ 60,397.97	\$11,589.13	
CONSTRUCTION (INFRASTRUCTURE) ACTIVITIES	₹ 60,099.59	\$9,817.47	
HOTEL & TOURISM	₹ 55,827.59	\$10,143.46	
METALLURGICAL INDUSTRIES	₹ 53,671.13	\$10,330.54	
MISCELLANEOUS INDUSTRIES	₹ 50,106.59	\$10,043.45	
FOOD PROCESSING INDUSTRIES	₹ 44,155.90	\$7,542.92	
ELECTRICAL EQUIPMENTS	₹ 36,830.03	\$6,567.41	
INFORMATION & BROADCASTING (INCLUDING PRINT MEDIA)	₹ 36,383.98	\$6,493.71	
PETROLEUM & NATURAL GAS	₹ 33,721.15	\$6,856.16	
NON-CONVENTIONAL ENERGY	₹ 29,592.58	\$5,181.49	
CEMENT AND GYPSUM PRODUCTS	₹ 29,269.66	\$5,239.23	
HOSPITAL & DIAGNOSTIC CENTRES	₹ 24,974.67	\$4,339.49	
INDUSTRIAL MACHINERY	₹ 24,290.75	\$4,393.88	
<b>Total</b>	<b>₹ 17,91,880.38</b>	<b>\$3,31,990.99</b>	