

Credit Card Transaction Report

Revenue

55M

Amount

45M

Total Interest

8M

Count

656K

F

M

Q4

Q3

Q2

Q1

Week_Start_Date

All

Low

Mid

High

Silver

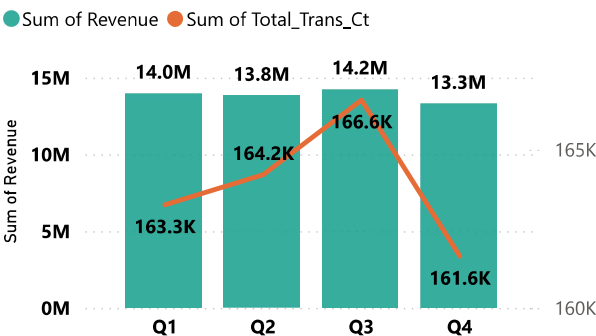
Blue

Gold

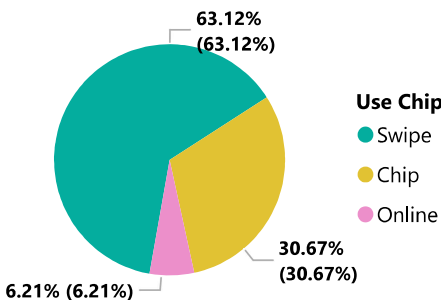
Platinum

Card_Category	Sum of Revenue	Sum of Total_Trans_Amt	Sum of Interest_Earned
Blue	46139398	36957875	6495888
Gold	2454072	2024078	373784
Platinum	1135608	953314	161629
Silver	5586332	4586746	812081
Total	55315410	44522013	7843382

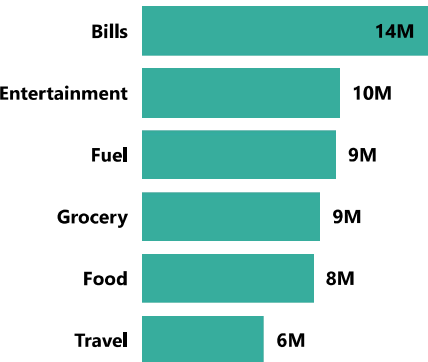
QTR Revenue and Total_Trans_Count



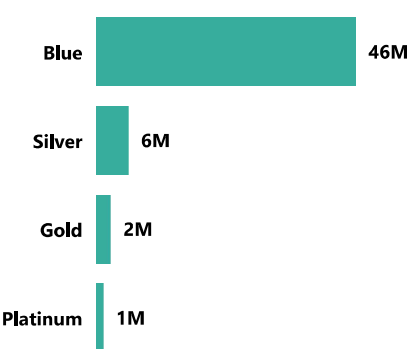
Revenue by Chip



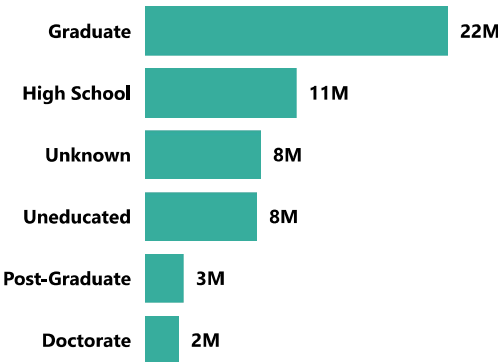
Revenue by Expenditure



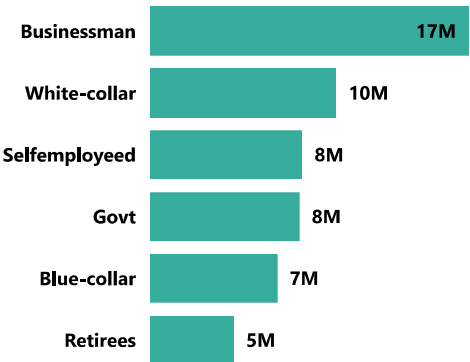
Revenue by Card



Revenue by Education



Revenue by Customer Jobs



Credit Card Customer Report

Revenue

55M

Amount

45M

Total Income

576M

CSS

3.19

F

M

Q4

Q3

Q2

Q1

Week_Start_Date

All

Low

Mid

High

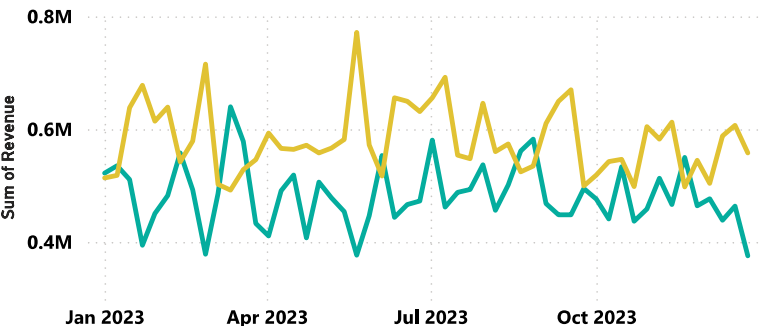
Silver

Blue

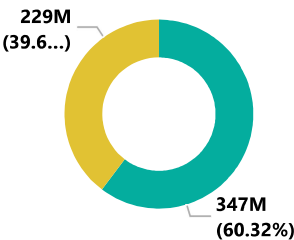
Gold

Platinum

Sum of Revenue by Year and Gender

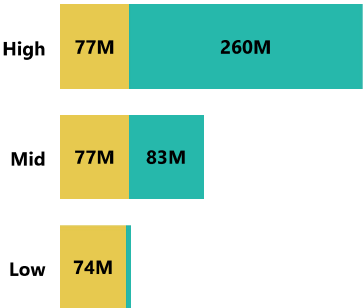


Revenue by Gender

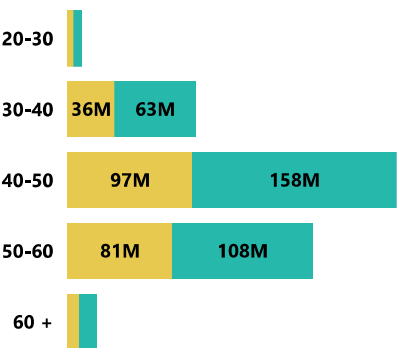


Customer_Job	Sum of Revenue	Sum of Income	Sum of Interest_Earned
Blue-collar	6904279	72262158	952801
Businessman	17387832	186959919	2539390
Govt	8111701	88773989	1160016
Retirees	4535184	48675030	630359
Selfemployeed	8261758	75313288	1119742
Total	55315410	575914439	7843382

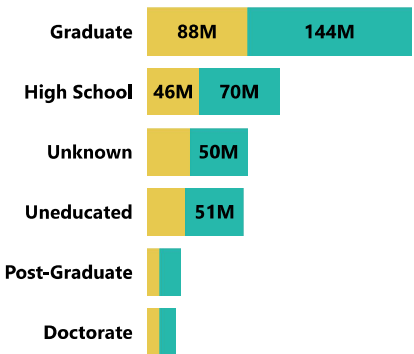
Revenue by IncomeGroup



Revenue by AgeGroup



Revenue by Education



Top 5 States

