

Filter Panel

Outlet Location Type

- ☐ Tier 1
☐ Tier 2
☐ Tier 3

Outlet Size

- ☐ High
☐ Medium
☐ Small

Item Type

All

Est. Year

All



\$1.20M

Total Sales



\$141

Average Sales



8523

No. of Items



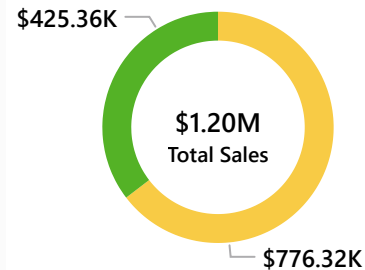
3.9

Average Rating



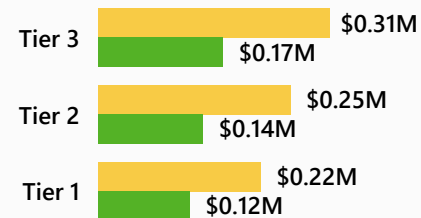
Fat Content

Low Fat Regular

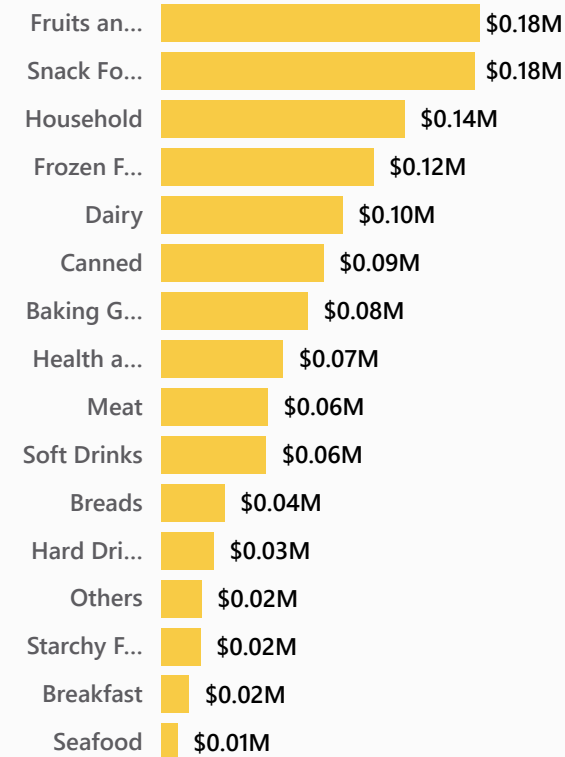


Fat By Outlet

Low Fat Regular

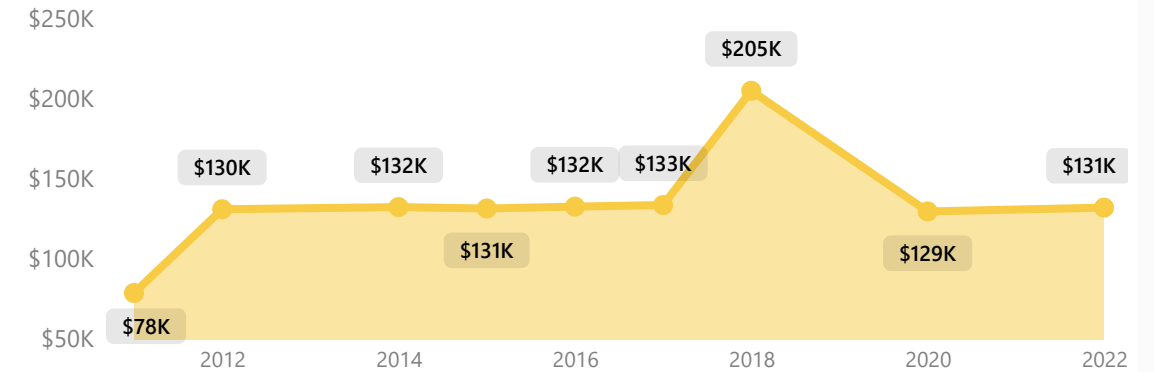


Item Type



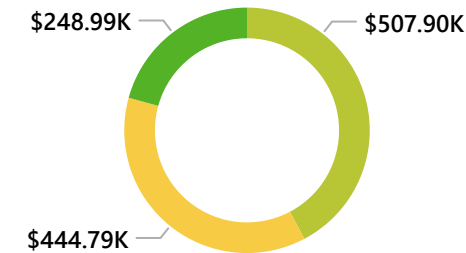
Blinkit Retail Performance & Revenue Analytics Dashboard (2011-2022)

Outlet Establishment

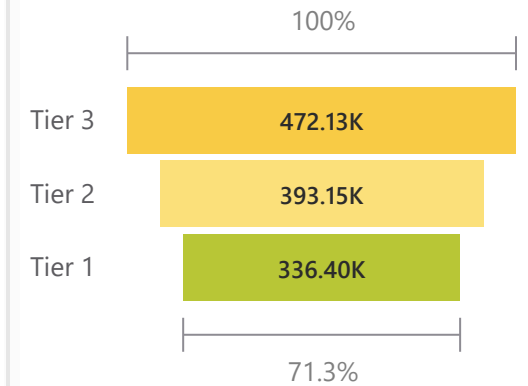


Outlet Size

Medium Small High



Outlet Location



Outlet Type

	Total Sales	No. of Items	Avg Sales	Avg Rating	Item Visibility
Grocery Store	\$151,939.15	1083	\$140	3.9	0.10
Supermarket Type1	\$787,549.89	5577	\$141	3.9	0.06
Supermarket Type2	\$131,477.78	928	\$142	3.9	0.06
Supermarket Type3	\$130,714.67	935	\$140	3.9	0.06