

BANK LOAN REPORT | SUMMARY



Summary

Overview

Details

States

All



Grade

All



Purpose

All



Total Loan Applications

38.6K

MTD

4.3K

MoM

6.9%

Total Funded Amount

\$435.8M

MTD

\$54.0M

MoM

13.0%

Total Received Amount

\$473.1M

MTD

\$58.1M

MoM

15.8%

Average Interest Rate

12.05%

MTD

12.4%

MoM

3.5%

Average DTI

13.33%

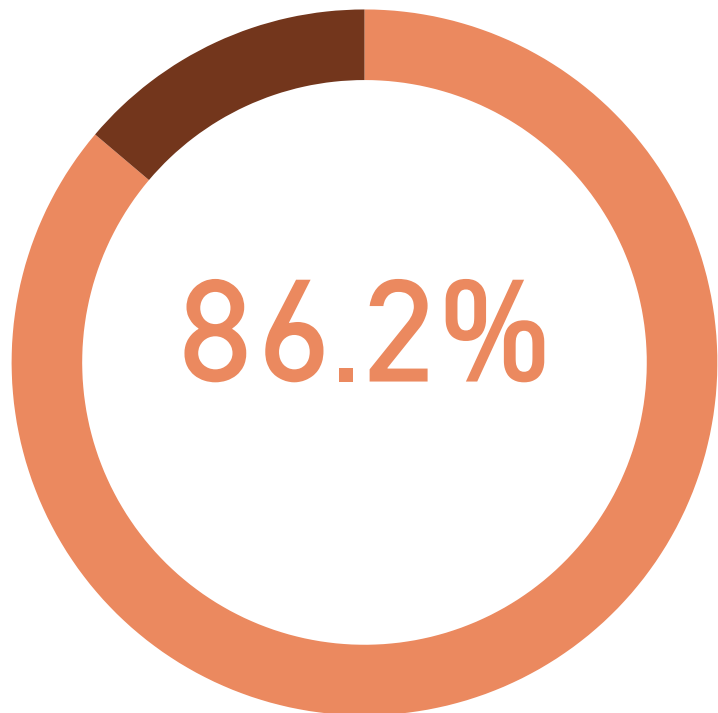
MTD

13.7%

MoM

2.7%

GOOD LOAN



Good Loan Applications

33K

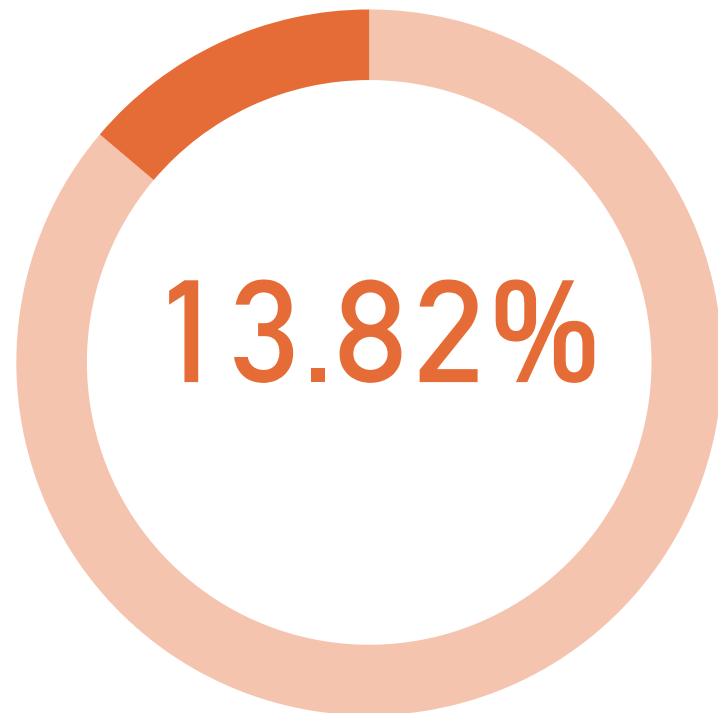
Good Loan Funded Amount

\$370.2M

Good Loan Received Amount

\$435.8M

BAD LOAN



Bad Loan Applications

5.3K

Bad Loan Funded Amount

\$65.5M

Bad Loan Received Amount

\$37.3M

LOAN STATUS

Loan Status	Total Applications	Total Funded Amount	Total Received Amount	MTD Funded Amount	MTD Received Month	Average Interest Rate	Average DTI
Current	1098.0	\$18,866,500.0	\$24,199,914.0	\$3,946,625.00	\$4,934,318	15.10%	14.72%
Charged Off	5333.0	\$65,532,225.0	\$37,284,763.0	\$8,732,775.00	\$5,324,211	13.88%	14.00%
Fully Paid	32145.0	\$351,358,350.0	\$411,586,256.0	\$41,302,025.00	\$47,815,851	11.64%	13.17%
Total	38576.0	\$435,757,075.0	\$473,070,933.0	\$53,981,425.00	\$58,074,380	12.05%	13.33%

BANK LOAN REPORT | OVERVIEW



Summary

Overview

Details

Selected Measure

Total Funded Am... ▾

States

All ▾

Grade

All ▾

Good Vs Bad Loan

All ▾

Total Loan Applications

38.6K

MTD

4.3K

MoM

6.9%

Total Funded Amount

\$435.8M

MTD

\$54.0M

MoM

13.0%

Total Received Amount

\$473.1M

MTD

\$58.1M

MoM

15.8%

Average Interest Rate

12.05%

MTD

12.4%

MoM

3.5%

Average DTI

13.33%

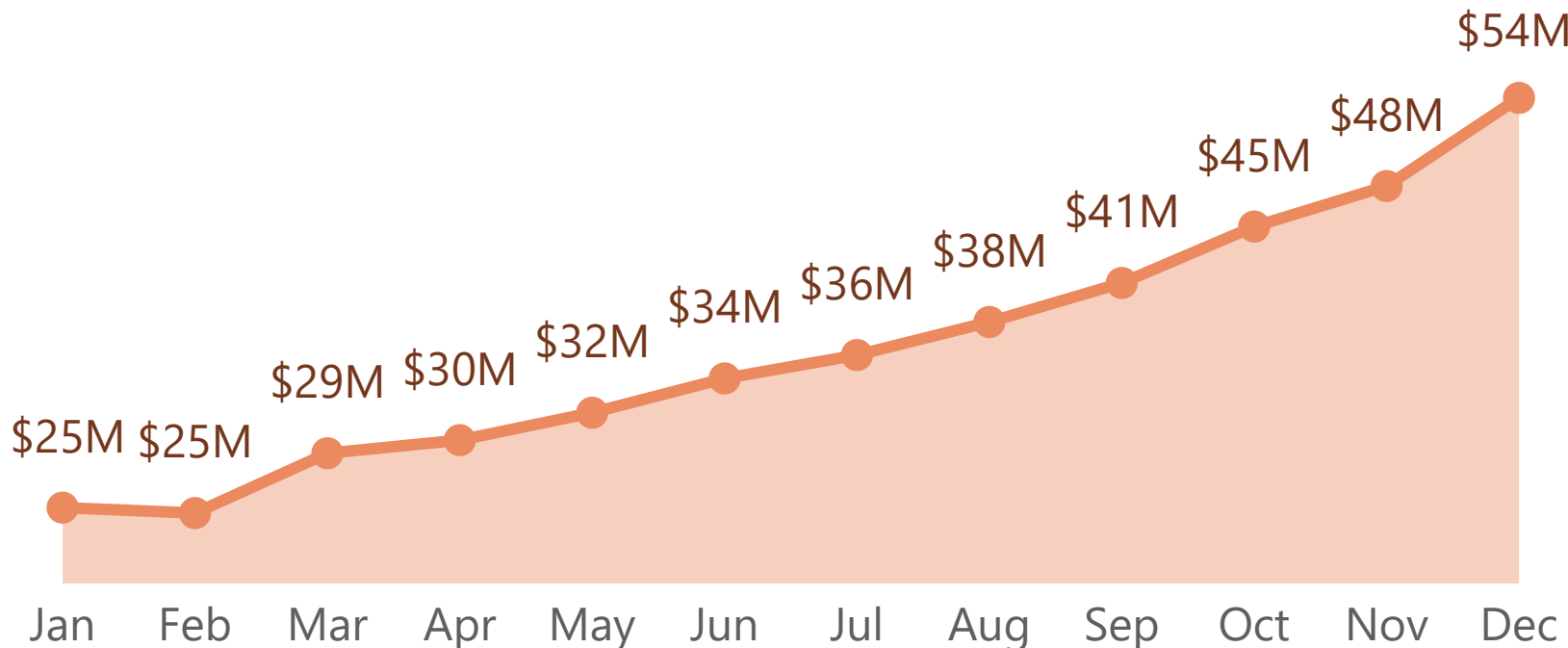
MTD

13.7%

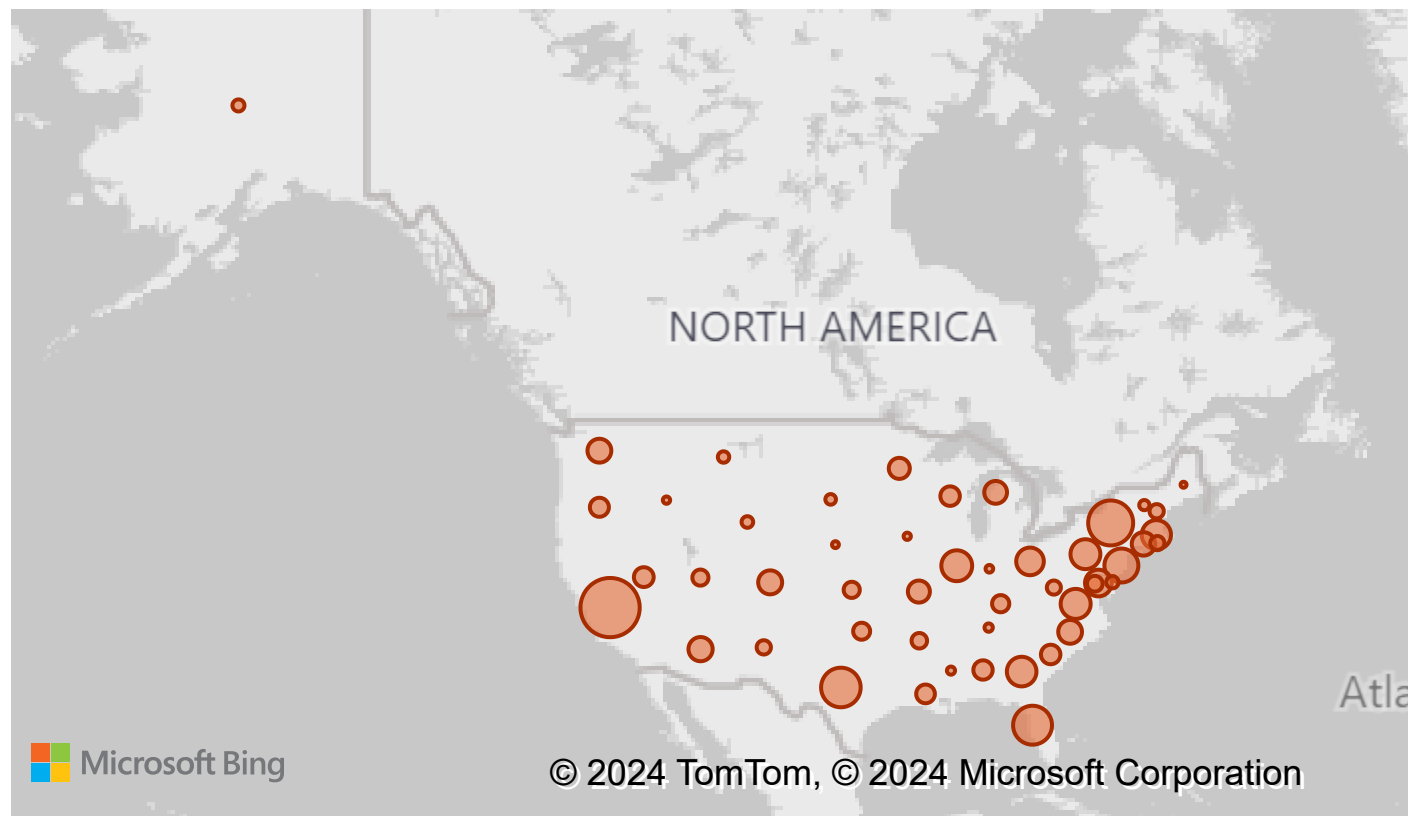
MoM

2.7%

Total Funded Amount by Month

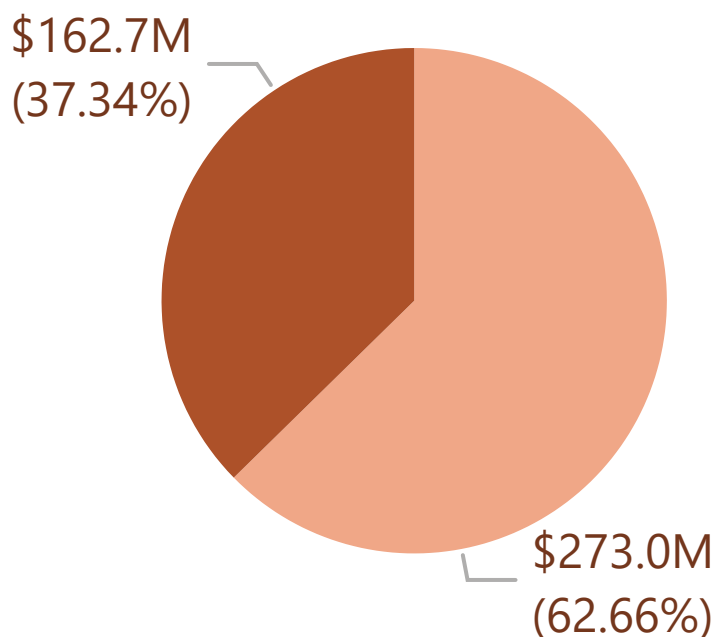


Total Funded Amount by State

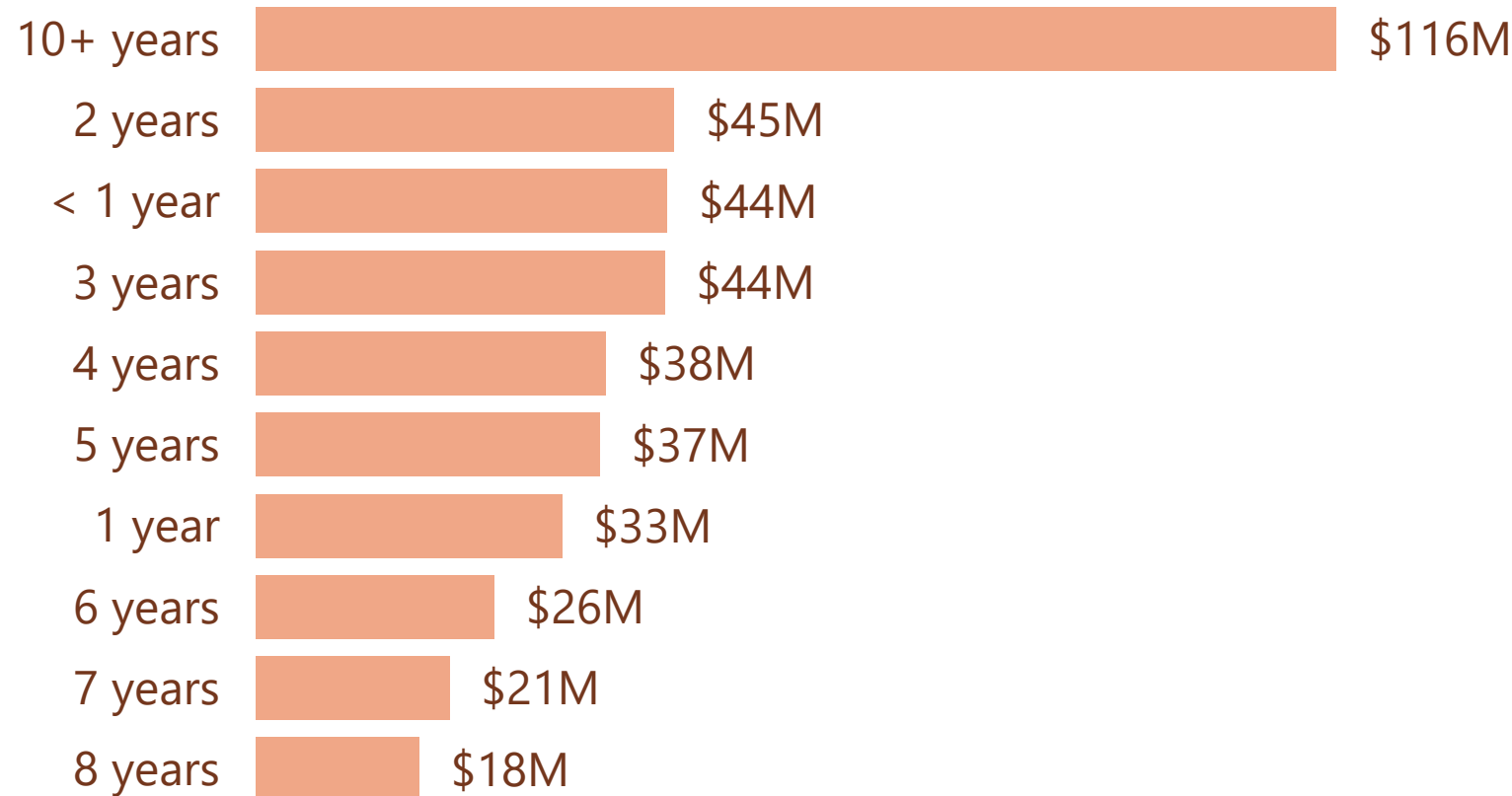


Total Applications by Term

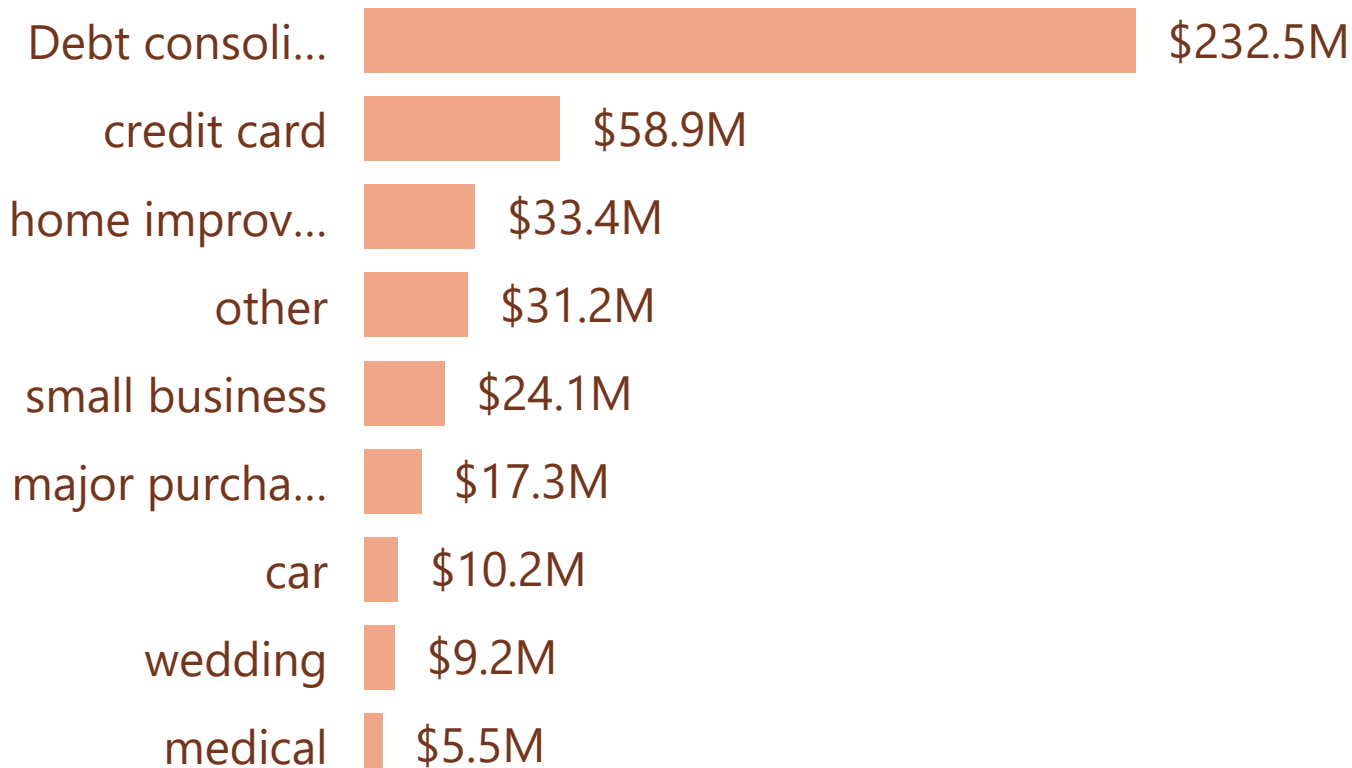
Term ● 36 months ● 60 months



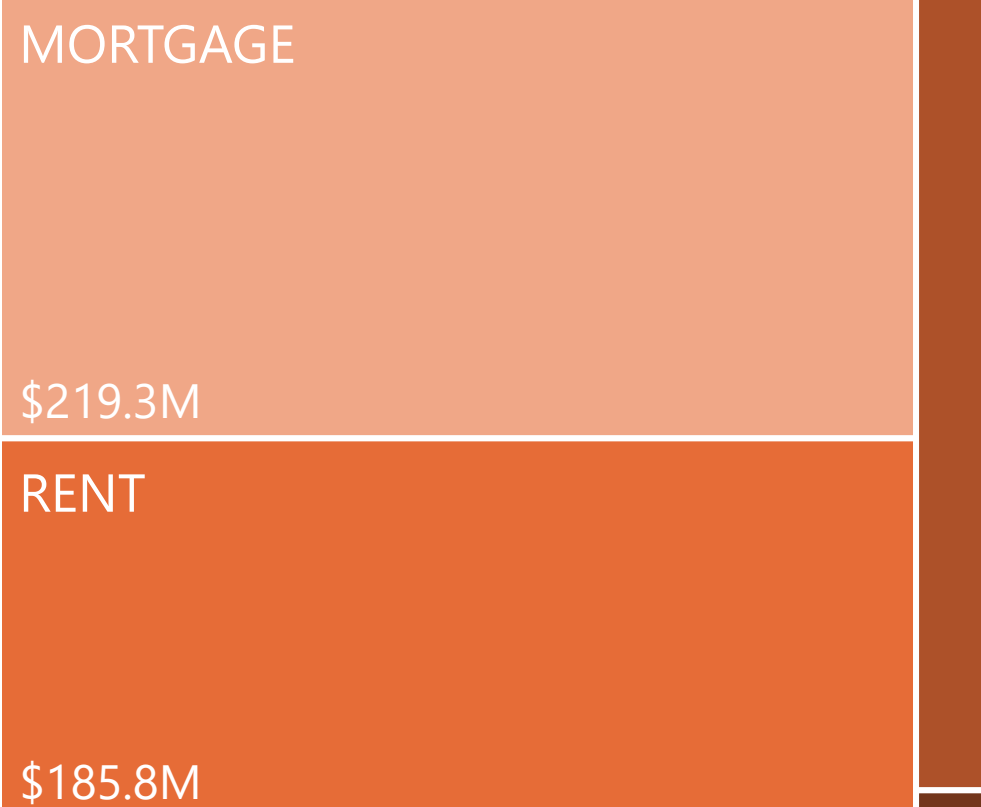
Total Funded Amount by Employee Length



Total Funded Amount by Employee Length



Total Funded Amount by Home Ownership





BANK LOAN REPORT | DETAILS



Summary

Overview

Details

States

All



Grade

All



Good Vs Bad Loan

All



Total Loan Applications

38.6K

MTD

4.3K

MoM

6.9%

Total Funded Amount

\$435.8M

MTD

\$54.0M

MoM

13.0%

Total Received Amount

\$473.1M

MTD

\$58.1M

MoM

15.8%

Average Interest Rate

12.05%

MTD

12.4%

MoM

3.5%

Average DTI

13.33%

MTD

13.7%

MoM

2.7%

ID	Purpose	Home Ownership	Grade	Sub Grade	Issue Date	Total Funded Amount	Total Received Amount	Average Interest Rate	Sum of Installment
989285	Debt consolidation	RENT	G	G1	11 October 2021	\$35,000.0	\$58,564.0	22.74%	981.45
812976	Debt consolidation	MORTGAGE	G	G2	11 August 2021	\$35,000.0	\$58,480.0	22.48%	976.24
972576	credit card	MORTGAGE	F	F5	11 October 2021	\$35,000.0	\$57,835.0	22.35%	973.64
874599	Debt consolidation	MORTGAGE	G	G3	11 September 2021	\$35,000.0	\$56,849.0	22.85%	983.66
768930	small business	MORTGAGE	F	F3	11 June 2021	\$35,000.0	\$56,663.0	20.99%	946.68
674448	Debt consolidation	MORTGAGE	G	G2	11 February 2021	\$35,000.0	\$56,199.0	20.48%	936.66
914211	Debt consolidation	MORTGAGE	F	F1	11 October 2021	\$35,000.0	\$55,907.0	20.89%	944.71
772157	small business	RENT	G	G1	11 June 2021	\$35,000.0	\$55,769.0	22.11%	968.86
1057770	Debt consolidation	MORTGAGE	E	E5	11 December 2021	\$35,000.0	\$55,139.0	20.30%	933.14
Total						\$435,757,075.0	\$473,070,933.0	12.05%	12,609,065.75