

# UBER MUMBAI ANALYSIS | OVERVIEW

Uber

Total Completed Trips  
243

Total Searches  
243

Total Estimates  
243

Total Quotes  
243

Total Earnings/Day  
₹ 184K

Overview

Details

Location

All

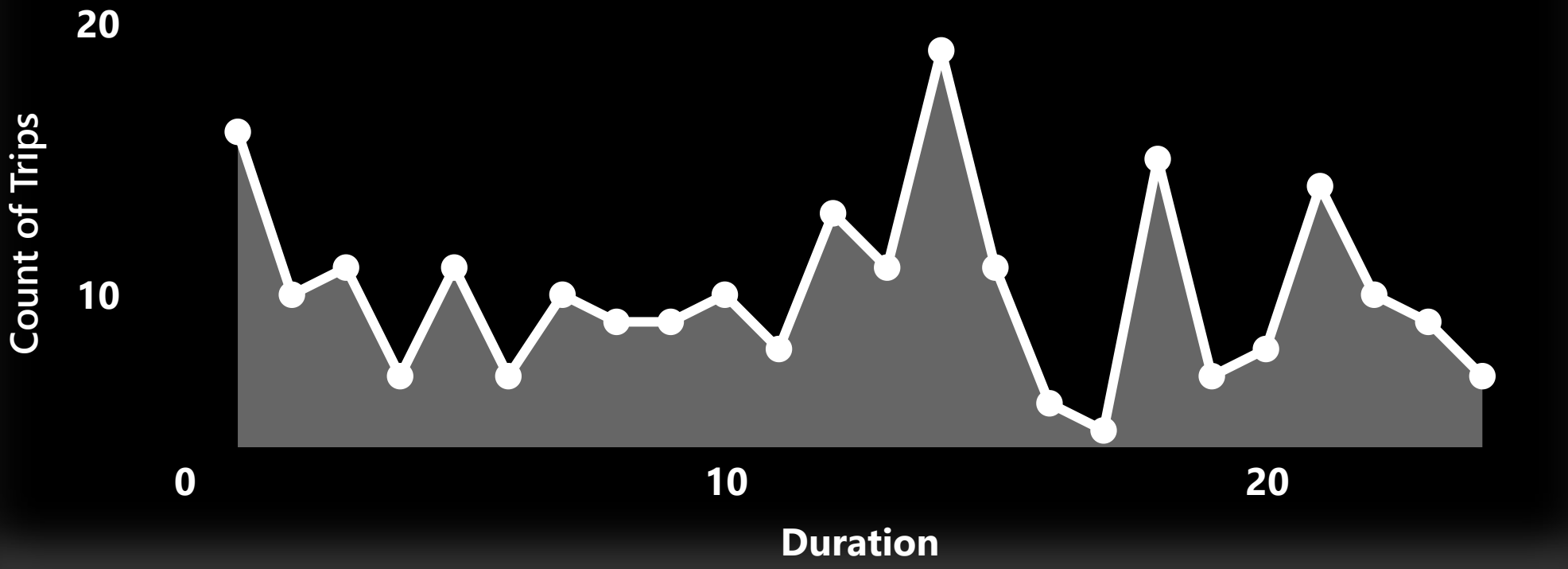
Payment Method

upi

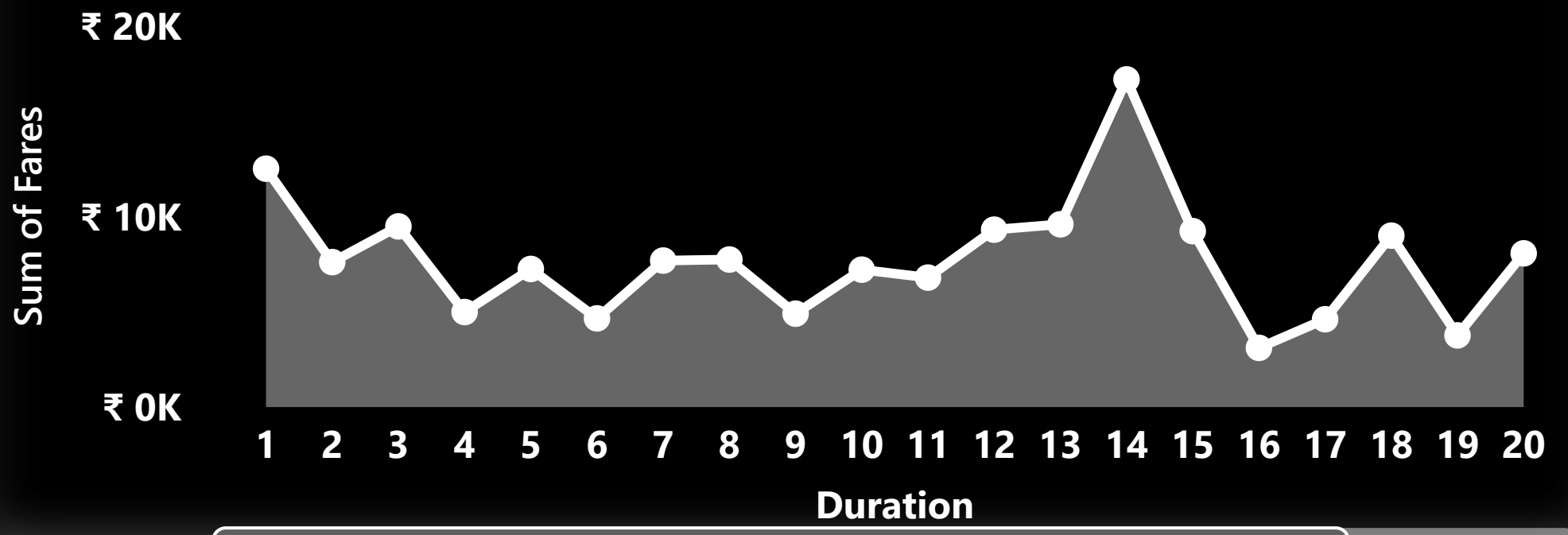
Duration

All

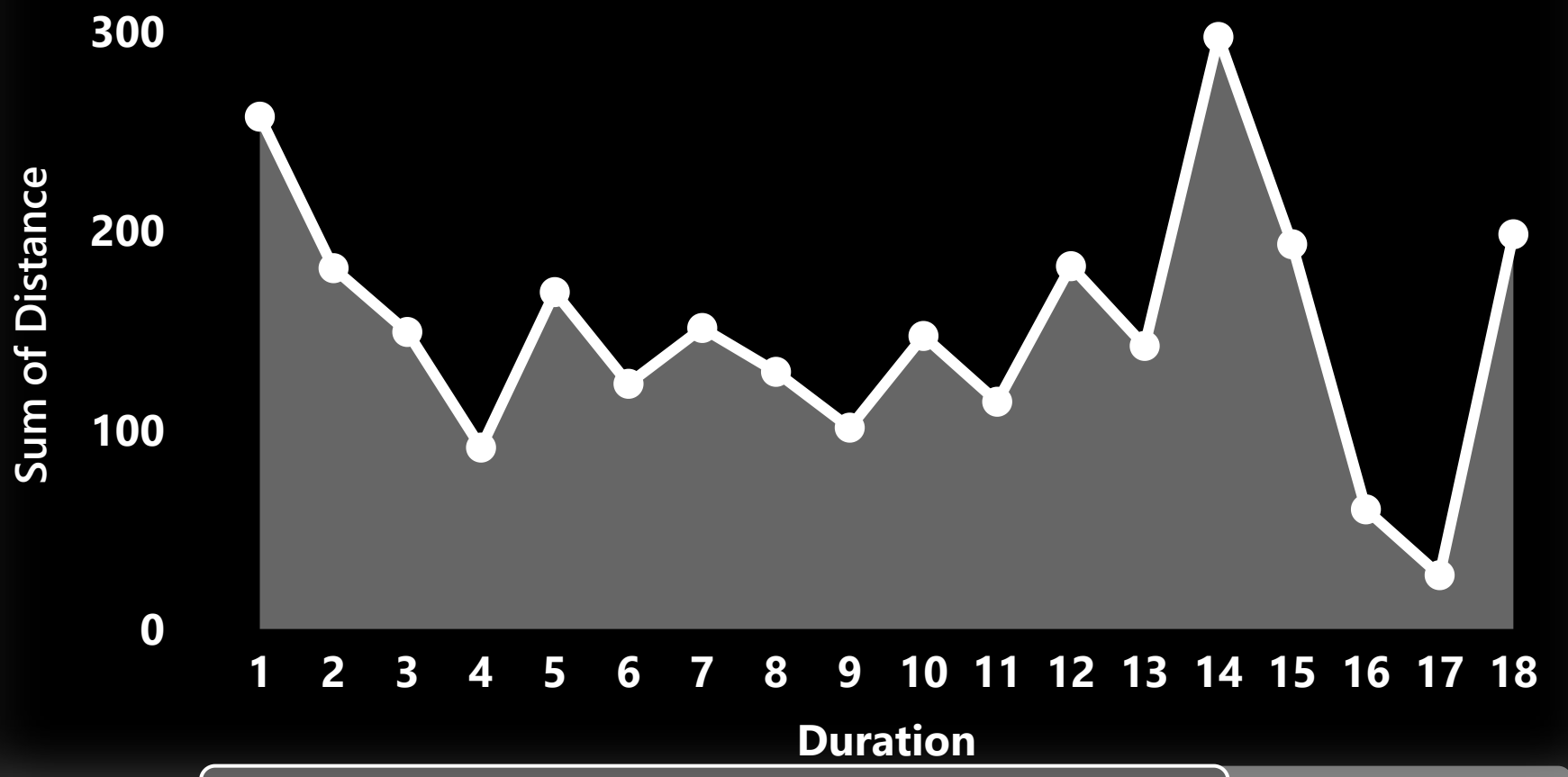
Trips vs Duration



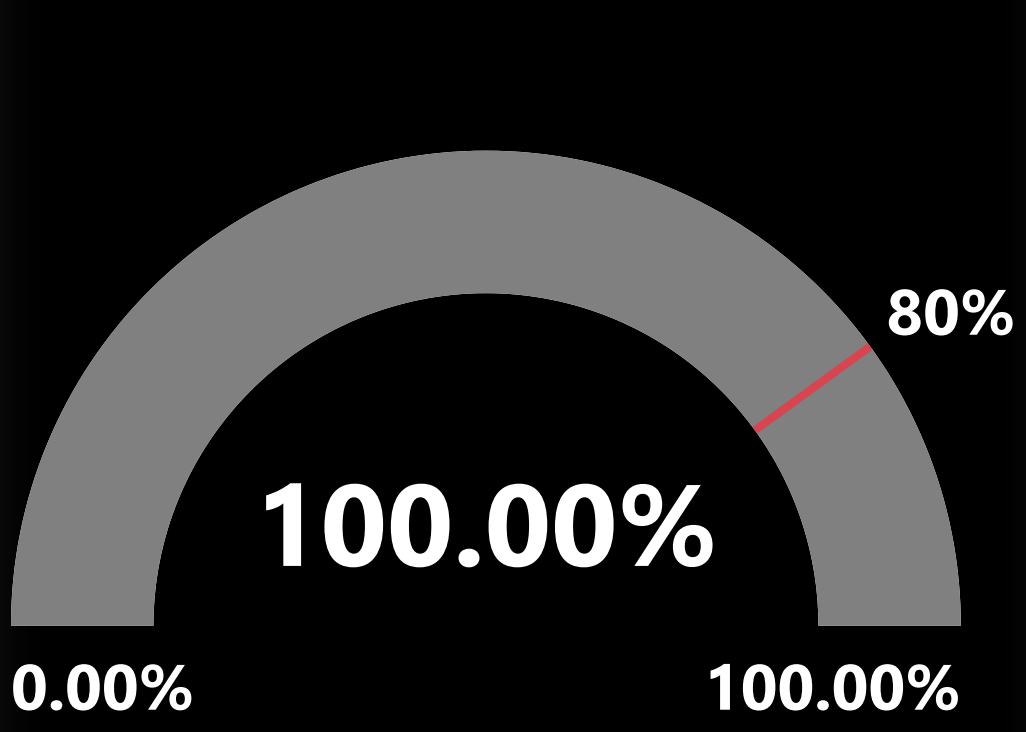
Fares vs Duration



Distance vs Duration



Conversion Rate



Count of Trips by Assembly



UBER MUMBAI ANALYSIS | DETAILS

Uber

Total Completed Trips

983

Total Searches

2161

Total Estimates

1758

Total Quotes

1277

Total Earnings/Day

₹ 751K

Overview

Details

Location

All

Payment Method

All

Duration

All

Locations	Total Searches	Total Requested Searches for Drivers	Total Accepted Searches by Drivers	Total Rides Not Cancelled by Drivers	Total Rides Not Cancelled by Customers	Total Estimates	Conversion Rate	Total Distance (km)	Total Earning
Malabar Hill	57	47	43	38	38	51	57.89%	452	₹ 30,295
Goregaon	69	42	40	37	39	55	52.17%	497	₹ 29,035
Dindoshi	62	47	43	38	36	52	50.00%	401	₹ 28,097
Ghatkopar East	64	39	35	33	34	53	50.00%	511	₹ 26,509
Powai	74	55	46	43	42	64	52.70%	564	₹ 26,225
Borivali	56	40	40	36	34	44	53.57%	462	₹ 25,656
Mankhurd-Shivaji Nagar	70	45	39	36	33	57	42.86%	454	₹ 24,642
Mulund	61	35	34	31	31	45	45.90%	357	₹ 24,026
Andheri West	66	48	39	37	35	54	50.00%	448	₹ 23,624
Magathane	71	47	40	35	37	57	45.07%	517	₹ 23,065
Andheri East	63	49	43	37	35	55	46.03%	368	₹ 22,917
Mumbra-Kalwa	65	43	40	39	32	52	47.69%	487	₹ 22,907
Kandivali East	55	35	32	28	30	46	47.27%	406	₹ 21,682
Ghatkopar West	51	34	32	31	26	42	49.02%	357	₹ 21,538
Dharavi	56	37	33	30	29	44	46.43%	348	₹ 21,334
Bhandup West	60	34	30	28	20	44	45.00%	426	₹ 21,224
Total	2161	1455	1277	1140	1120	1758	45.49%	14148	₹ 751,343