

OYO

REVENUE INSIGHTS FOR OYO ROOMS

W 19 W 20 W 21 W 22 W 23 W 24 W 25 W 26 W 27 W 28 W 29 W 30 W 31 W 32

Filter_By_City

All

Filter_By_Room_Type

All

May 22

Jun 22

Jul 22

Total Revenue

1709M

Average Rating

3.62

RevPar

7.35K

Cancellation_%

24.83

Occupancy_%

57.87

Realisation_%

70.15

DSRN

2.53K

DURN

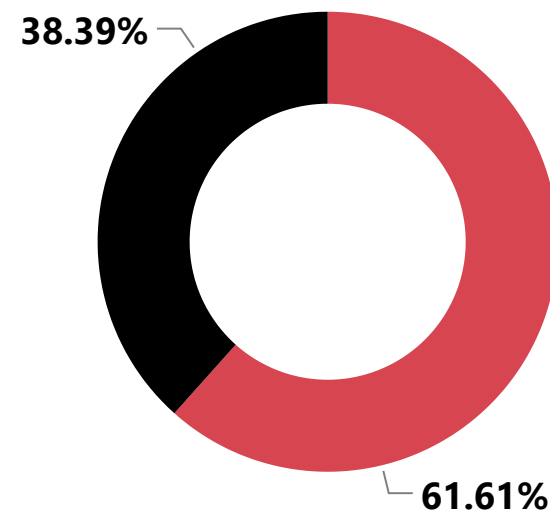
1.03K

DBRN

1.46K

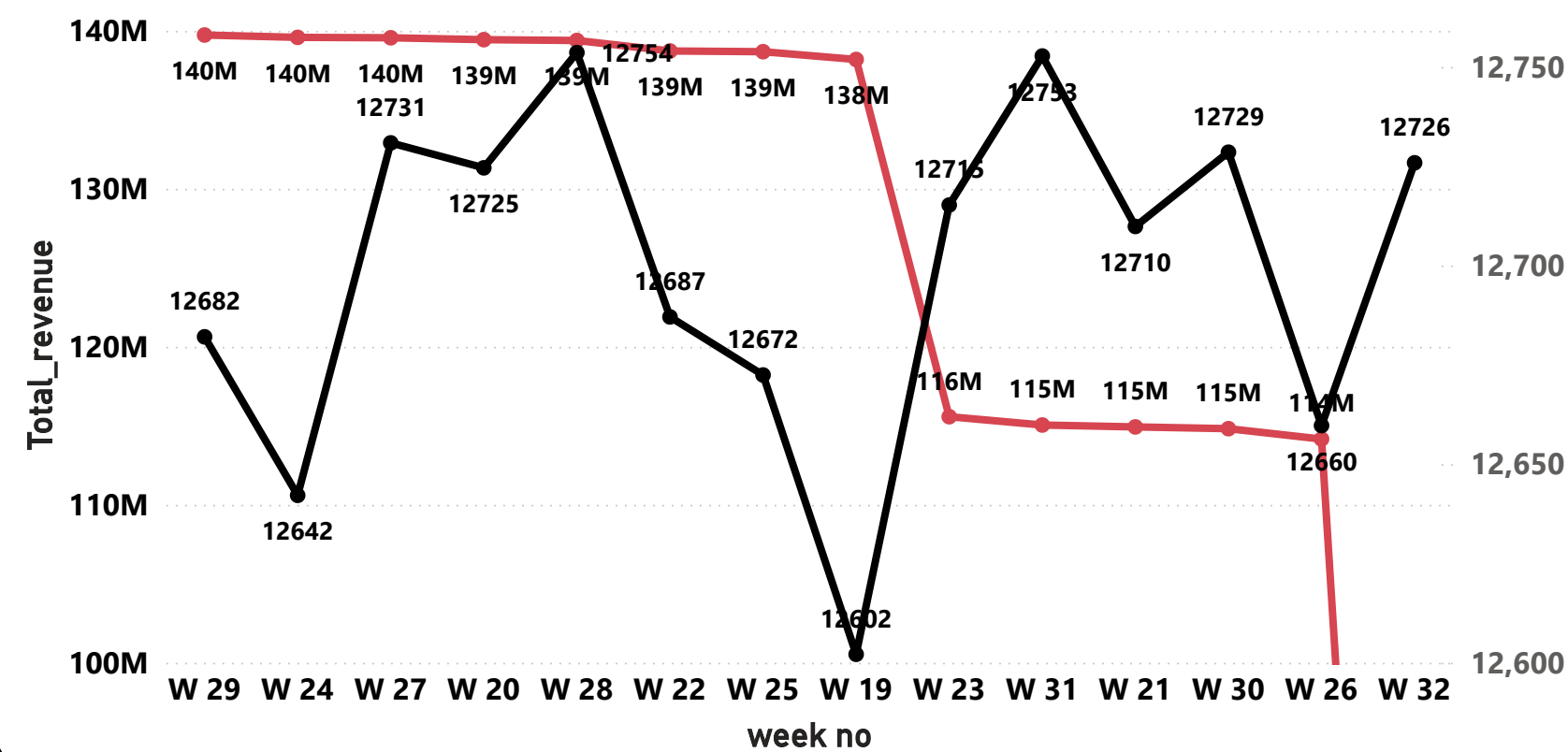
Total_revenue by category

category ●Luxury ●Business



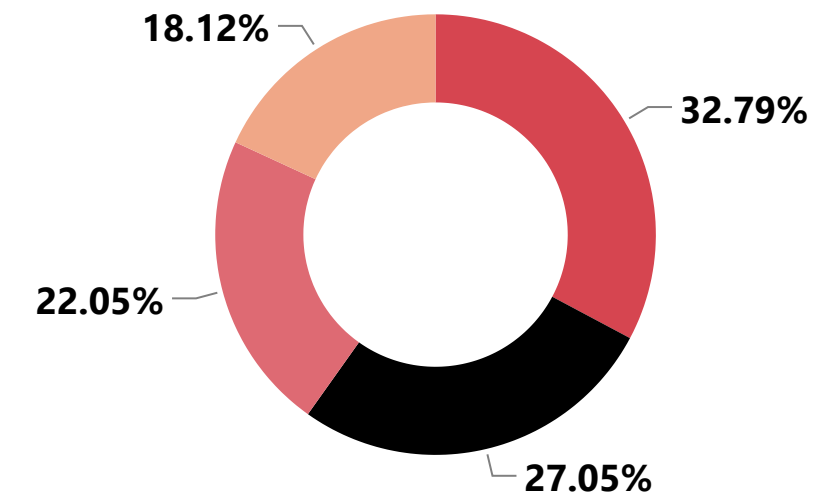
Total_revenue and ADR by week no

●Total_revenue ●ADR



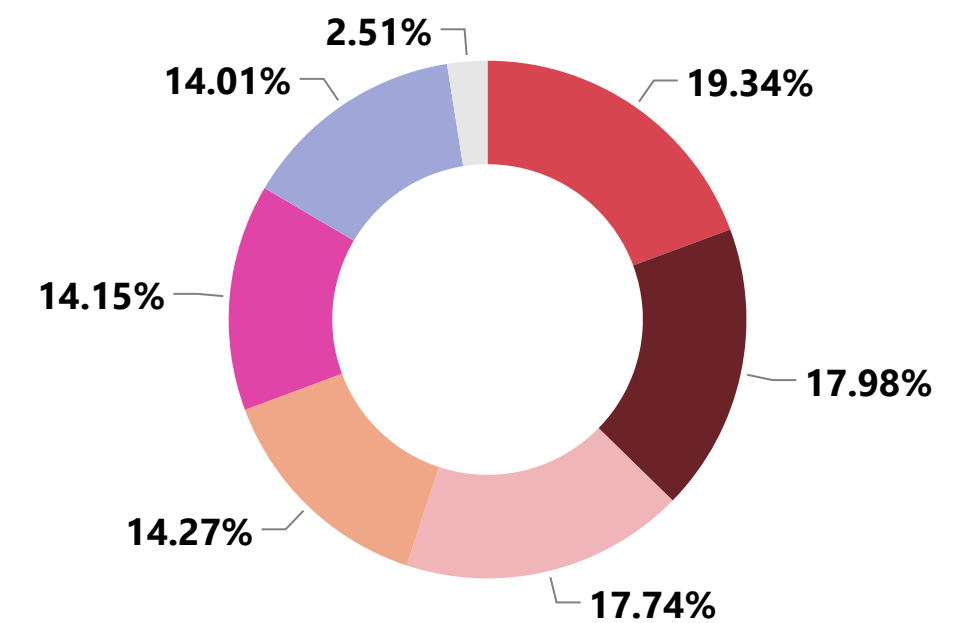
Total_revenue by room_class

room_class ●Elite ●Premium ●Presidential ●Standard



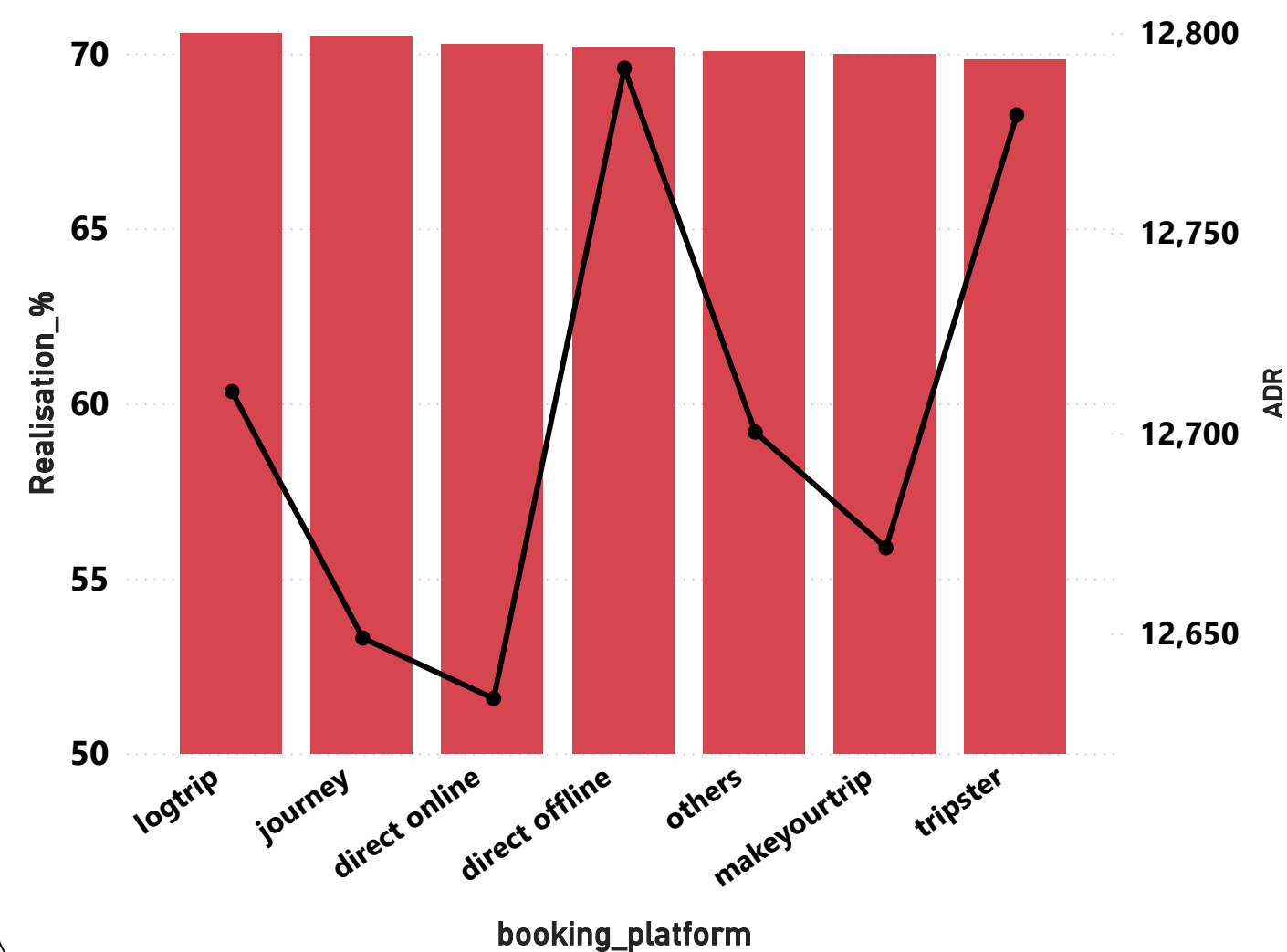
Sum of no_guests by property_name

property_name ●OYO Exotica ●OYO Blu ●OYO Bay ●OYO Palace ●OYO City ●OYO Grands ●OYO Seasons



Realisation_% & ADR by Booking Platform

●Realisation_% ●ADR



Property By Key Metrices

property_id	property_name	city	Total_revenue	Total_booking	Average_Rating	Occupany_%	ADR	Realisation_%	Cancellation_%	DBRN	DSRN	DURN
16563	OYO Palace	Delhi	89M	7147	4.27	66.40	12,472	69.99	25.26	78	117	54
17561	OYO Blu	Mumbai	74M	5183	4.30	66.28	14,262	69.98	24.52	56	85	39
17563	OYO Palace	Mumbai	102M	6337	4.29	66.23	16,019	70.66	24.38	69	104	49
18560	OYO City	Hyderabad	61M	6638	4.26	66.19	9,191	70.99	24.03	72	109	51
17559	OYO Exotica	Mumbai	212M	13480	4.32	66.10	15,760	70.57	24.34	147	101	103
16559	OYO Exotica	Mumbai	212M	13480	4.32	65.92	15,760	70.57	24.34	147	121	103
16558	OYO Grands	Delhi	36M	3153	4.25	65.91	11,437	70.03	25.06	34	52	24
18562	OYO Bay	Hyderabad	69M	7333	4.30	65.87	9,444	70.18	24.70	80	121	56
19562	OYO Bay	Bangalore	82M	5812	4.28	65.81	14,185	70.46	24.33	63	96	45
16561	OYO Blu	Delhi	58M	4418	4.28	65.78	13,113	69.87	25.51	48	73	34
19560	OYO City	Bangalore	82M	5979	4.28	65.65	13,694	69.13	26.38	65	99	45
18561	OYO Blu	Hyderabad	56M	6458	4.25	65.60	8,678	70.46	24.17	70	107	49
19559	OYO Exotica	Bangalore	60M	4705	3.05	53.83	12,757	70.84	24.48	51	95	36
16560	OYO City	Delhi	55M	4693	3.01	53.70	11,705	71.13	24.12	51	95	36
17558	OYO Grands	Mumbai	75M	5036	3.05	53.67	14,839	69.92	25.66	55	102	38
19563	OYO Palace	Bangalore	69M	5413	3.02	53.49	12,672	69.46	25.35	59	110	41
16562	OYO Bay	Delhi	56M	4820	3.07	53.46	11,709	69.29	25.27	52	98	36
18558	OYO Grands	Hyderabad	46M	4475	3.07	53.45	10,334	69.81	24.98	49	91	34
19561	OYO Blu	Bangalore	73M	5736	3.08	53.29	12,720	69.79	24.65	62	117	44
17560	OYO City	Mumbai	88M	6013	3.04	53.14	14,634	69.55	25.06	65	123	45
Total			1709M	134590	3.62	57.87	12,696	70.15	24.83	1,463	2,528	1,026

Sum of successful_bookings and Sum of capacity by week no

●Sum of successful_bookings ●Sum of capacity

