

HTML PROJECT

CORSE CODE: CSE326

PROJECT TITLE: RESTAURANT

GROUP MEMBERS:

1. ARYAN GUPTA (12205417)
2. MOHIT YADAV (12205756)
3. KUMAR RAUNAK RAJ (12215847)

OUR HOME PAGE

- TURF PARADISE is our restaurant name.
- About us, Contact us, Menu, Feedback, Login sections can access through home page (by using **anchor tag** <a>)
- We add photos through **img src** tag
- **Heading Tag** is used most
- **Centre tag** is also used for aligning headings and photos.



SOME SPECIAL FEATURES OF HOME PAGE

- In our special dishes section when mouse pointer on any dish that particular dish highlights by zoom (by using **css .zoom**)

```
.zoom{transition: transform .2s;}  
.zoom:hover{transform: scale(1.5);}  
.links{border-radius:10px;}
```

- For placing order there is ORDER NOW button on main picture it will redirect to order page.(using **anchor tag <a>**)



ABOUT US

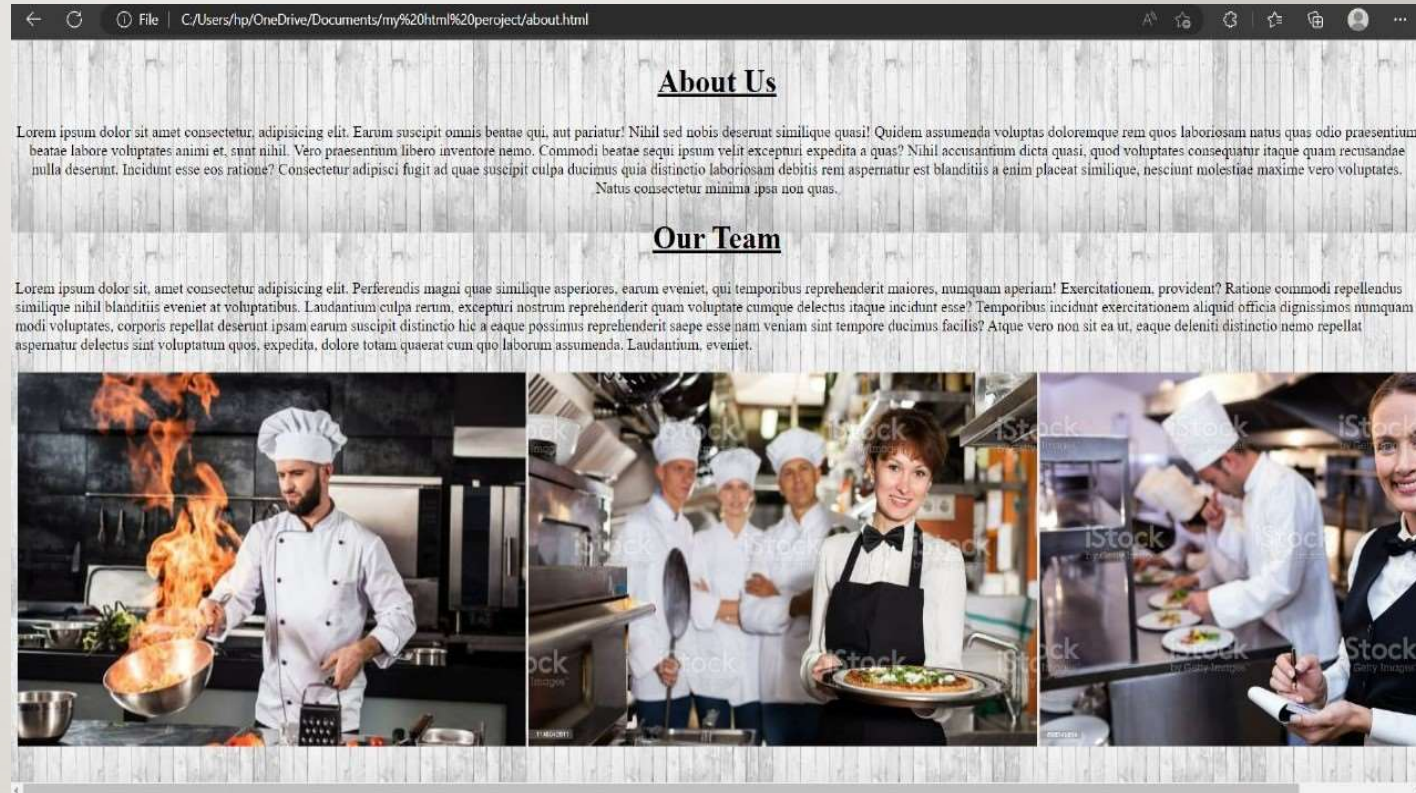
- On clicking about us from home page it will redirect about us page (using **anchor tag**)

About us

- <heading> tag is used most
- Background photo added by

```
body{  
  background-image: url(pexelsforaboutus.jpg);  
}
```

- Main photos added by img src tag



CONTACT US

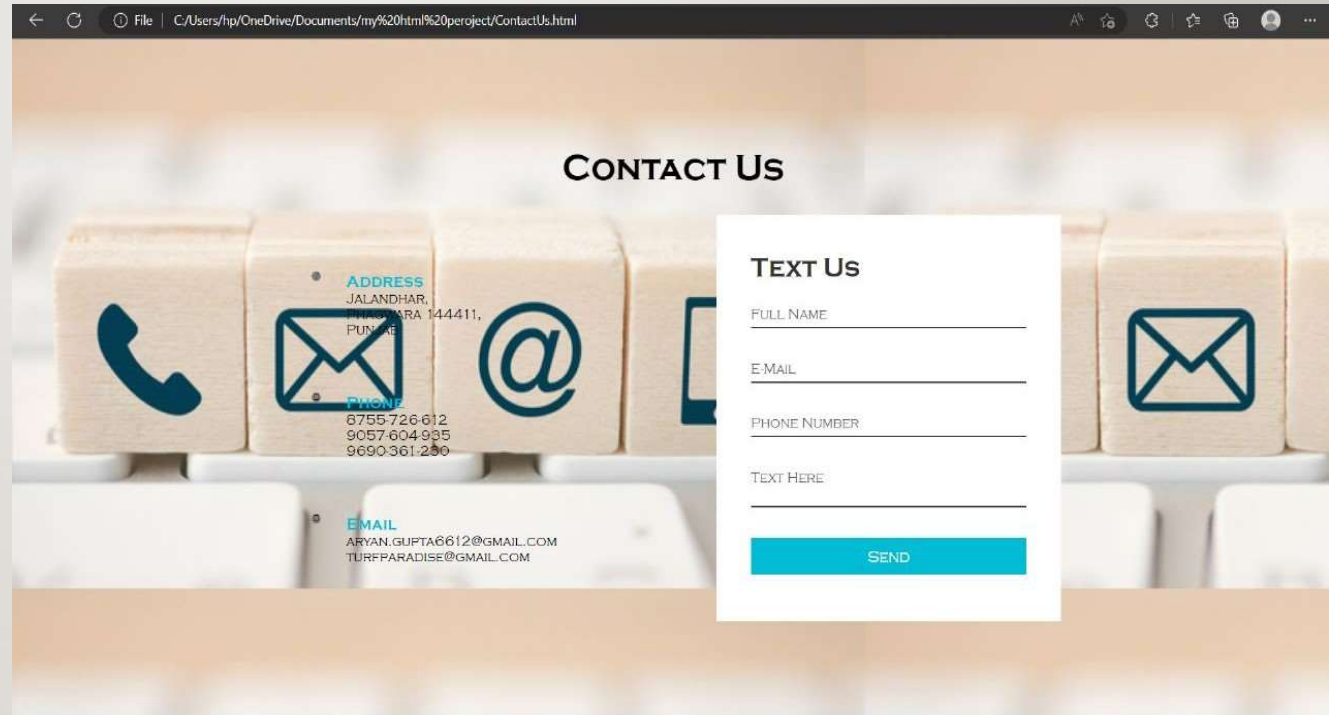
Access through home page

Most used tags:

- `<form>` tag
- `` tag
- `<div>`
- `<section>` tag
- `<input>` tag

```
*{  
  margin:0;  
  padding:0;  
  box-sizing:border-box;  
  font-family:copperplate gothic;  
}
```

```
<div class="container">  
  <div class="contactInfo">  
    <div class="box">  
      <div class="icon"><i class="fa-thin fa-map"></i></div>  
      <div class="text">  
        <h3> Address</h3>  
        <p>Jalandhar,<br>Phagwara 144411,<br>Punjab</p>  
      </div>  
    </div>  
  </div>  
</div>
```



ORDER PAGE

Most used tags:

- <div> tag
- tag
- image src
- <form> tag
- <input> tag

The screenshot shows a web browser window with the address bar displaying a file path. The main content area has a dark background. At the top, there's a yellow 'Order Now' header with decorative wavy lines. Below it, a message says 'We can't wait to serve you.' The form consists of several input fields: 'Your full name ?' with placeholder 'Write your name here...', 'Your email address ?' with placeholder 'Write your email here...', 'How many people ?' with a dropdown menu showing '---People---', 'What time ?' with a placeholder 'Time', 'What is the date ?' with a placeholder 'dd-mm-yyyy', and 'Your phone number ?' with placeholder 'Write your number here...'. A yellow 'SUBMIT' button is at the bottom.

```
<div class="form">
  <div class="form-text">
    <h1><span></span>Order Now <span></span></h1>
    <p>We can't wait to serve you.</p>
  </div>
  <div class="main-form">
    <form action="C:\Users\hp\OneDrive\Documents\my html pproject\restaurant website design.html" method="get">
      <div>
        <span>Your full name ?</span>
        <input type="text" name="name" id="name" placeholder="Write your name here..." required>
      </div>
      <div>
        <span>Your email address ?</span>
        <input type="email" name="name" id="name" placeholder="Write your email here..." required>
      </div>
      <div>
        <!-- ---this is the select option--->
        <span>How many people ?</span>
        <select name="people" id="people" required>
          <option value=""><---People---></option>
          <option value="1">1 People</option>
          <option value="2">2 People</option>
          <option value="3">3 People</option>
          <option value="4">4 People</option>
        </select>
      </div>
    </form>
  </div>
</div>
```

- Elements like margin, padding, font-family, font-size background(prt of css) to make webpage beautiful.
- .form, hover, .form-text, .main-bg also used.

```
.form-text{
  text-align: center;
  margin: 0 0 40px 0;
```

```
#submit input:hover{
  font-family: 'Akaya Telivigala', cursive;
  width: 200px;
  background-color: black !important;
  color: #fff !important;
```

MENU PAGE

Access through home page

- `<table>` tag is mostly used in this part

```
<h2><b>Cold Coffee</b></h2>
<table>
  <tr>
    <th><b>
      Items
    </b></th>
    <th><b>price</b></th>
  </tr>
```

- `.hover`, `.container`, `.items` a part of css which is used

```
td:hover{background-color: orange;}
```

```
.item{
  height:300px ;
  width:300px ;
}
```

```
.container{
  height:730px;
  display:grid;
  grid-template-rows: repeat(3,1fr);
  grid-template-columns: repeat(3,1fr);
  row-gap: 12px ;
  column-gap: 12px ;
  justify-items: center;
}
```



FEEDBACK PAGE

- <centre>,
 , <div>, <label> tag used most.
- For taking input from user <input> tag used.

```
<center>
<form action="backend.php">
  <div>
    <h4>Name</h4>
    <label for="name"></label>
    <input type="text" name="myname" required autofocus id="name">
  </div>
  <div>
    <h4>Email</h4>
    <label for="email"></label>
    <input type="email" name="myemail" id="email">
  </div>
  <div>
    <h4>Phone Number</h4>
    <label for="phonenumber"></label>
    <input type="number" name="myphonenumber" id="phonenumber">
  </div>
  <div>
    <h4>Location you Visited:</h4>
    <label for="location"></label>
    <input type="text" name="mylocation" id="location">
  </div>
  <div>
    <h4>Day Visited</h4>
    <label for="dayvisited"></label>
    <input type="datetime-local" name="myvisitedday" id="dayvisited">
  </div>
  <div>
    <h4>Food Quality</h4>
    Excellent <input type="radio"/> Good <input type="radio"/> Average <input type="radio"/> Dissatisfied <input type="radio"/>
    <input type="submit" value="Submit"/>
    <input type="reset" value="Reset"/>
  </div>
</form>
</center>
```

WE APPRECIATE YOUR FEEDBACK

Name

Email

Phone Number

Location you Visited:

Day Visited

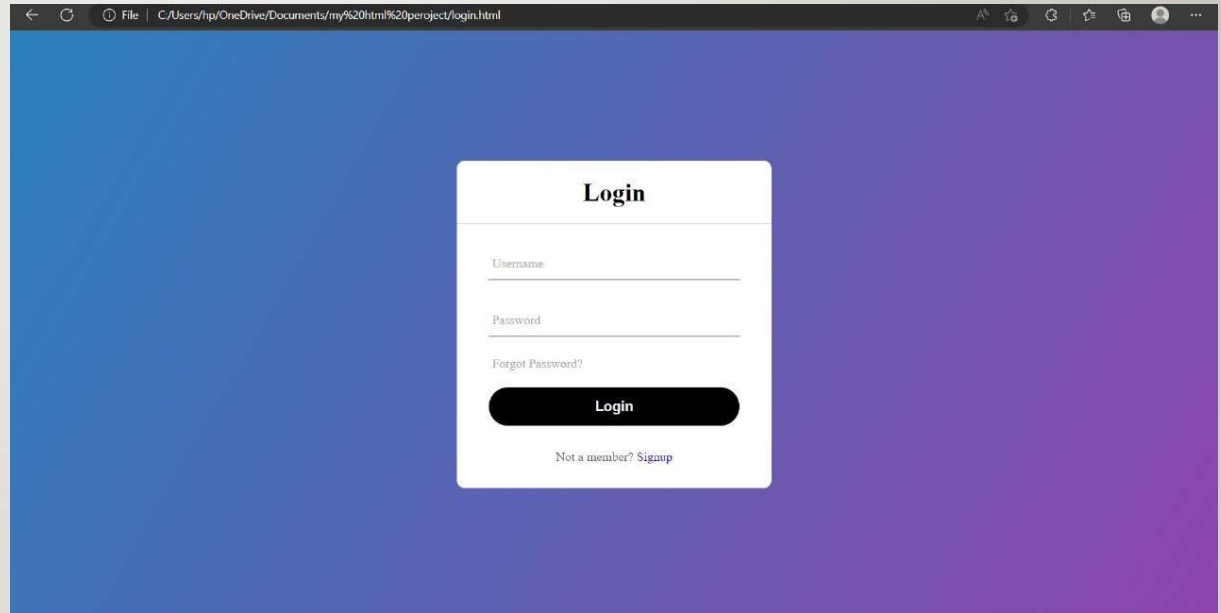
Food Quality
Excellent ☐ Good ☐ Average ☐ Dissatisfied ☐

LOGIN PAGE

Most used tags:

- `<form>` tag
- `` tag
- `<div>`
- `<input>` tag

```
<div class="center">
  <h1>Login</h1>
  <form method="post">
    <div class="txt_field">
      <input type="text" required>
      <span></span>
      <label>Username</label>
    </div>
    <div class="txt_field">
      <input type="password" required>
      <span></span>
      <label>Password</label>
    </div>
    <div class="pass">Forgot Password?</div>
    <input type="submit" value="Login">
    <div class="signup_link">
      Not a member? <a href="#">Signup</a>
    </div>
  </form>
</div>
```



- We use id, class and elements like margin, padding, font-family, background(prt of css) to make webpage beautifull.

```
body{
  margin: 0;
  padding: 0;
  font-family: montserrat;
  background: linear-gradient(120deg, #2980b9, #8e44ad);
  height: 100vh;
  overflow: hidden;
}
```

THANK YOU