

blinkit

India's Last Minute App

Filter Panel

Outlet Location Type

All

Outlet Size

All

Item Type

All

Clear all slicers

\$1.20M

TOTAL SALES



\$141

AVERAGE SALES



8523

NO OF ITEMS



3.9

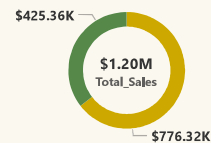
AVERAGE RATING



Total_Sales Avg_Sales No_of_Items Avg_Ratings

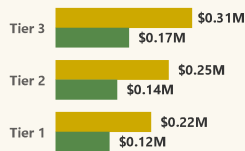
FAT CONTENT

Low Fat Regular



FAT BY OUTLET

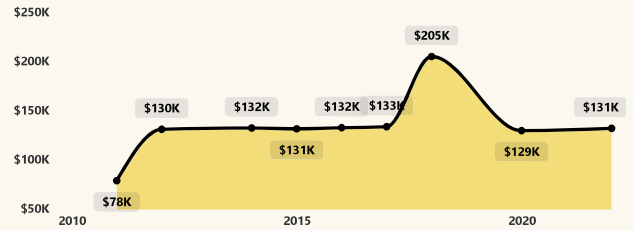
Low Fat Regular



ITEM TYPE

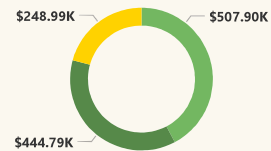


OUTLET ESTABLISHMENT

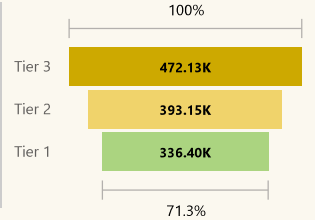


OUTLET SIZE

Medium Small High



OUTLET LOCATION



OUTLET TYPE

Outlet Type	Total Sales	No of items	Avg_Sales	Avg_Ratings	Item Visibility
Grocery Store	\$151.9K	1083	\$140	3.9	0.10
Supermarket Type1	\$787.5K	5577	\$141	3.9	0.06
Supermarket Type2	\$131.5K	928	\$142	3.9	0.06
Supermarket Type3	\$130.7K	935	\$140	3.9	0.06