

Intercity Bus Travel Dashboard

Total Revenue

₹ 80,43,96,443

Avg Fare

₹ 1,609.14

Total Trips

4,99,891

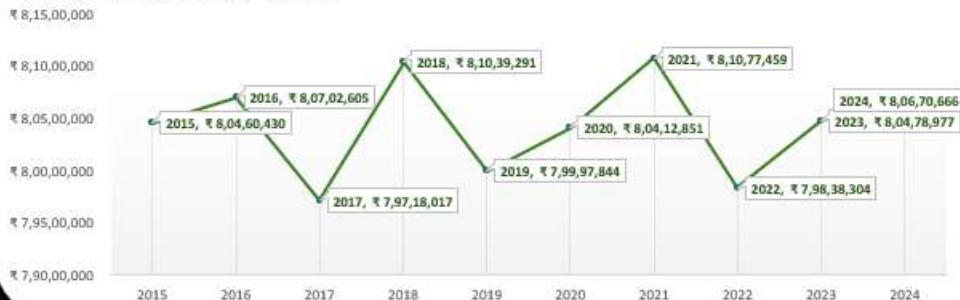
Most Popular Route

Kolkata → Hyderabad

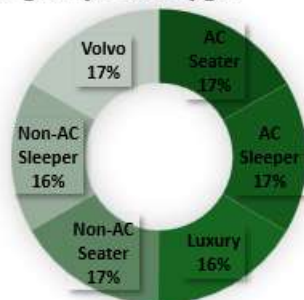
Avg Duration

11.49

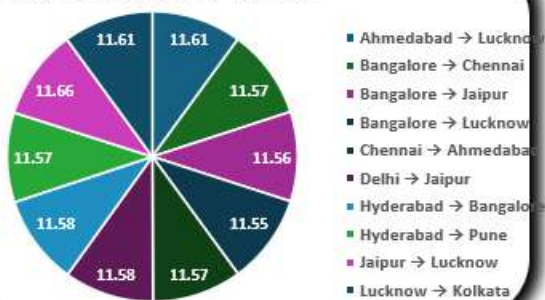
Fare Trend Over Time



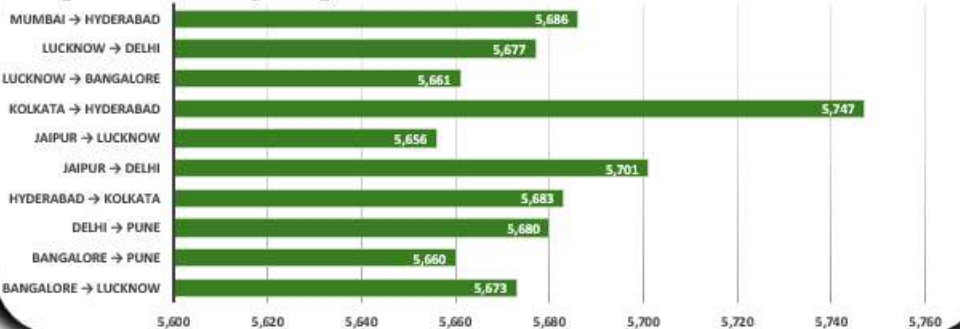
Trips By Bus Type



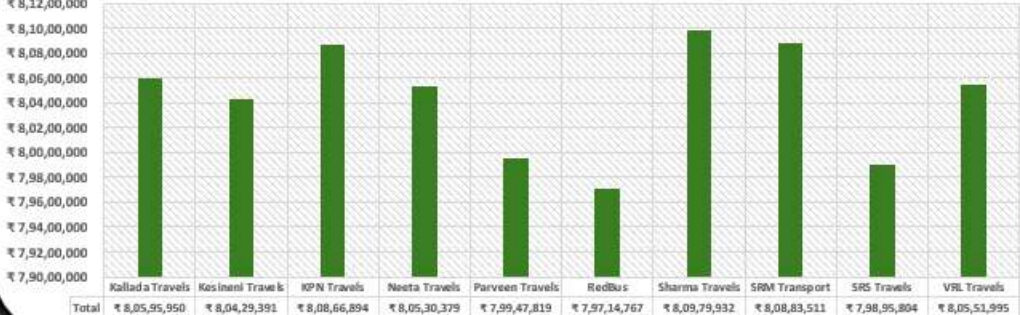
Avg Duration By Route



Top 10 Routes By Trips



Revenue By Agency



Refine Results

Agency

Kallada Travels	Kesineni Travels
KPN Travels	Neeta Travels
Parveen Travels	RedBus
Sharma Travels	SRM Transport
SRS Travels	VRL Travels

Bus Type

AC Seater	AC Sleeper
Luxury	Non-AC Seater
Non-AC Sleeper	Volvo

Years (Travel Date)

2015
2016
2017
2018
2019
2020
2021
2022
2023
2024