



Power Hitters/Openers

Qualifier

Super 12

Combined Performance

20.16

Batting Avg

117.08

Batting S/R

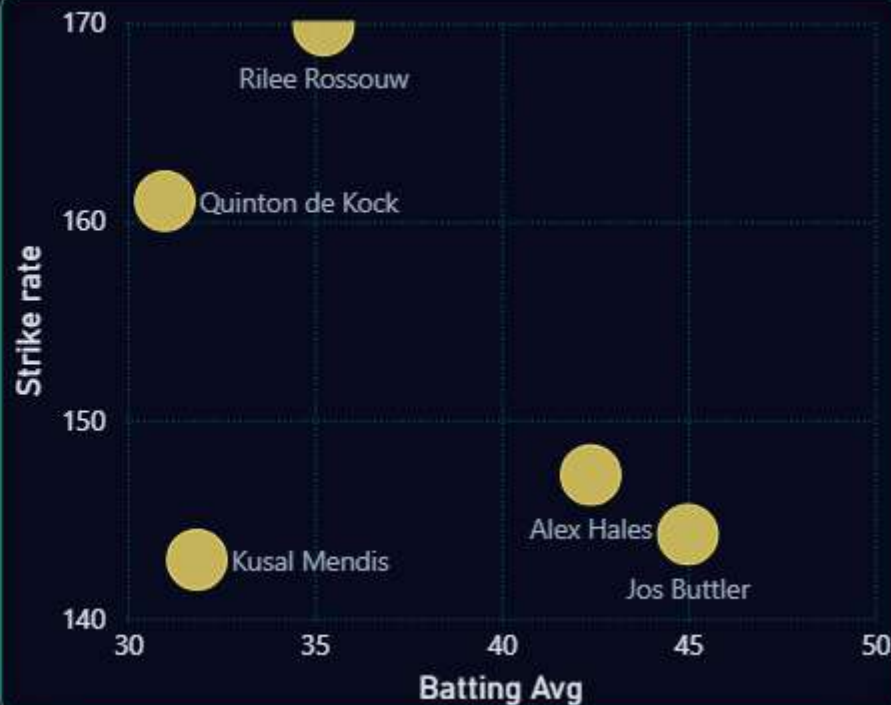
13.65

Avg. balls Faced

50.34

Boundary %

Name	Team	Batting Style	Innings Batted	Runs	Balls Faced	Strike Rate	Batting Avg	Batting Position	Boundary %
Jos Buttler	England	Right hand Bat	6	225	156	144.23	45.00	1	61.33
Kusal Mendis	Sri Lanka	Right hand Bat	8	223	156	142.95	31.86	2	57.40
Alex Hales	England	Right hand Bat	6	212	144	147.22	42.40	2	64.15
Rilee Rossouw	South Africa	Left hand Bat	4	141	83	169.88	35.25	3	63.83
Quinton de Kock	South Africa	Left hand Bat	5	124	77	161.04	31.00	2	75.81





Anchor/Middle Order

Qualifier

Super 12

Combined Performance

20.16

Batting Avg

117.08

Batting S/R


13.65

Avg. balls Faced

50.34

Boundary %

Name	Team	Batting Style	Innings Batted	Runs	Balls Faced	Strike Rate	Batting Avg	Batting Position	Boundary %	
▲										
Daryl Mitchell	New Zealand	Right hand Bat	4	<div></div>	109	85	128.24	54.50	6	23.85
Glenn Phillips	New Zealand	Right hand Bat	5	<div></div>	201	127	158.27	40.20	4	61.69
Lorcan Tucker	Ireland	Right hand Bat	7	<div></div>	204	163	125.15	40.80	3	49.02
Marcus Stoinis	Australia	Right hand Bat	4	<div></div>	126	78	161.54	42.00	5	65.08
Suryakumar Yadav	India	Right hand Bat	6	<div></div>	239	126	189.68	59.75	4	66.11
Virat Kohli	India	Right hand Bat	6	<div></div> 296	217		136.41	98.67	3	50.00





Finisher

Qualifier

Super 12

Combined Performance

20.16

Batting Avg

117.08

Batting S/R

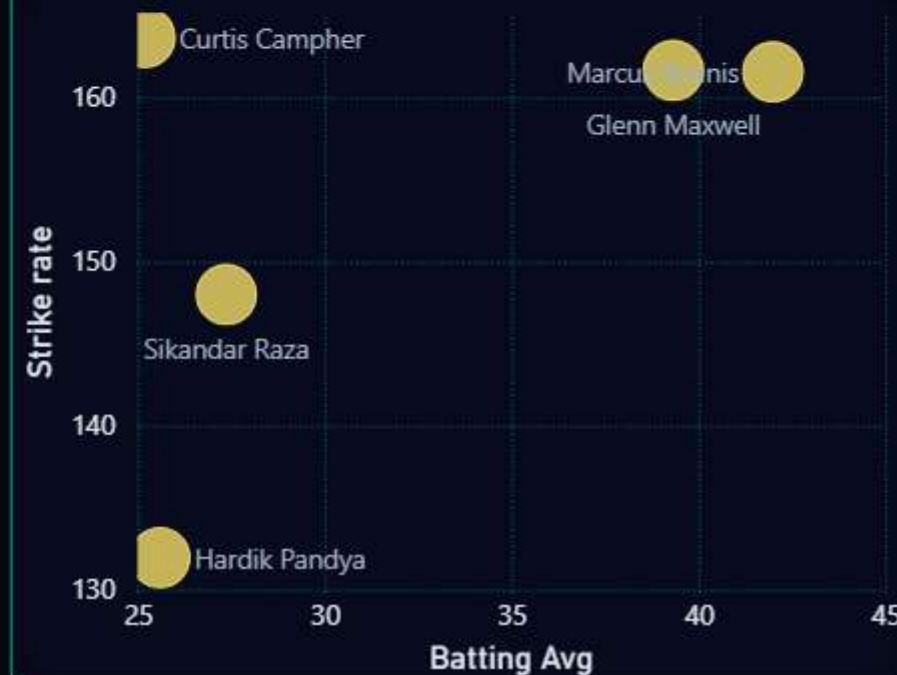
13.65

Avg. balls Faced

50.34

Boundary %

Name	Team	Batting Style	Innings Batted	Runs	Balls Faced	Strike Rate	Batting Avg	Batting Position	Boundary %	Innings Bowled	
▲											
Curtis Campher	Ireland	Right hand Bat	6	<div></div>	126	77	163.64	25.20	6	47.62	4
Glenn Maxwell	Australia	Right hand Bat	4	<div></div>	118	73	161.64	39.33	5	67.80	2
Hardik Pandya	India	Right hand Bat	5	<div></div>	128	97	131.96	25.60	6	54.69	6
Marcus Stoinis	Australia	Right hand Bat	4	<div></div>	126	78	161.54	42.00	5	65.08	4
Sikandar Raza	Zimbabwe	Right hand Bat	8	<div></div>	219	148	147.97	27.38	5	59.36	8





Player Analysis

Final 11

Power Hitters

Anchor

Finisher

All Rounder

Fast Bowlers



All Rounder

Qualifier

Super 12

Combined Performance

20.16

Batting Avg

117.08

Batting S/R

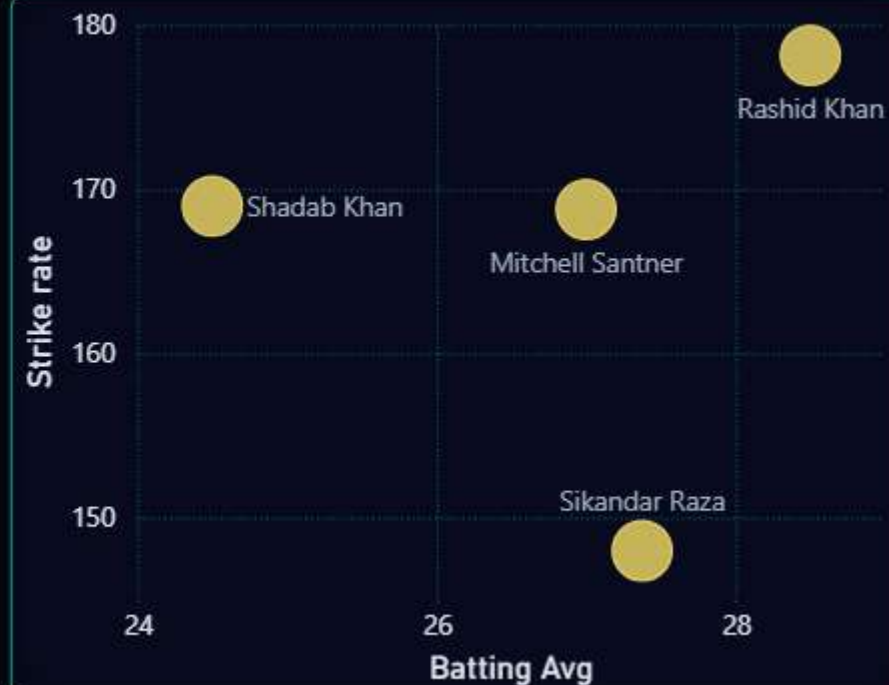

13.65

Avg. balls Faced

50.34

Boundary %

Name	Team	Batting Style	Innings Batted	Runs	Strike Rate	Batting Avg	Batting Position	Boundary %	Innings Bowled	Economy	Bowling S/R
Sikandar Raza	Zimbabwe	Right hand Bat	8	219	147.97	27.38	5	59.36	8	6.50	14.40
Shadab Khan	Pakistan	Right hand Bat	6	98	168.97	24.50	6	59.18	7	6.35	14.18
Rashid Khan	Afghanistan	Right hand Bat	3	57	178.13	28.50	8	70.18	3	6.42	18.00
Mitchell Santner	New Zealand	Left hand Bat	3	27	168.75	27.00	7	44.44	5	6.45	13.33





Fast Bowlers

Qualifer

Super 12

Combined Performance

22.50

Bowling Avg

18.43

Bowling S/R

7.32

Economy

40.26%

Dot ball %

Name	Team	bowlingStyle	Runs	Strike Rate	Innings Bowled	Economy	Bowling S/R	Bowling Average	Dot ball %
Shaheen Shah Afridi	Pakistan	Left arm Fast	22	183.33	7	6.16	13.73	14.09	46.36%
Sam Curran	England	Left arm Medium fast	12	85.71	6	6.53	10.46	11.38	48.53%
Anrich Nortje	South Africa	Right arm Fast	5	83.33	5	5.37	9.55	8.55	55.24%
Tim Southee	New Zealand	Right arm Medium fast	5	166.67	5	6.58	14.86	16.29	50.00%



Select Your Players

- ☐ Aaron Finch
- ☐ Aayan Afzal Khan
- ☐ Adam Zampa
- ☐ Adil Rashid
- ☐ Afif Hossain
- ☐ Ahmed Raza
- ☐ Aiden Markram
- ☐ Akeal Hosein
- ☐ Alex Hales
- ☐ Alishan Sharafu
- ☐ Alzarri Joseph
- ☐ Andy Balbirnie
- ☒ Anrich Nortje
- ☐ Arshdeep Singh
- ☐ Aryan Lakra
- ☐ Ashton Agar
- ☐ Asif Ali
- ☐ Axar Patel
- ☐ Azmatullah Omarzai
- ☐ Babar Azam
- ☐ Barry McCarthy
- ☐ Bas de Leede

Player Analysis

Final 11



Name	Team	BattingStyle	PlayingRole	BowlingStyle	Batting Avg	S/R	Economy	Bowling S/R	Bowling Avg	Playing Order
Jos Buttler	England	Right hand Bat	Wicketkeeper Batter		45.00	144.23				1
Rilee Rossouw	South Africa	Left hand Bat	Top order Batter	Right arm Offbreak	35.25	169.88				2
Virat Kohli	India	Right hand Bat	Top order Batter	Right arm Medium	98.67	136.41				3
Suryakumar Yadav	India	Right hand Bat	Batter	Right Arm Medium / Offbreak	59.75	189.68				4
Glenn Phillips	New Zealand	Right hand Bat	Wicketkeeper Batter	Right arm Offbreak	40.20	158.27				5
Marcus Stoinis	Australia	Right hand Bat	Batting Allrounder	Right arm Medium	42.00	161.54	9.67	54.00	87.00	6
Sikandar Raza	Zimbabwe	Right hand Bat	Batting Allrounder	Right arm Offbreak	27.38	147.97	6.50	14.40	15.60	7
Shadab Khan	Pakistan	Right hand Bat	Allrounder	Legbreak	24.50	168.97	6.35	14.18	15.00	8
Sam Curran	England	Left hand Bat	Allrounder	Left arm Medium fast	12.00	85.71	6.53	10.46	11.38	9
Shaheen Shah Afridi	Pakistan	Left hand Bat	Bowler	Left arm Fast	11.00	183.33	6.16	13.73	14.09	10
Anrich Nortje	South Africa	Right hand Bat	Bowler	Right arm Fast	5.00	83.33	5.37	9.55	8.55	11

Team Performance

39.60

Batting Avg

154.54

Batting S/R

19.71

Avg. balls Faced

14.12

Bowling Avg

13.09

Bowling S/R

6.47

Economy

60.10

Boundary %