

LEAD

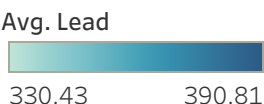
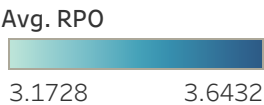
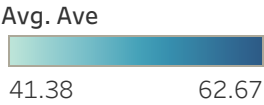
Team	
Australia	390.81
Bangladesh	352.00
England	349.79
India	356.45
New Zealand	330.43
Pakistan	353.28
South Africa	369.15
Sri Lanka	387.27
West Indies	377.76
Zimbabwe	352.50

Run rate

Team	
Australia	3.5508
Bangladesh	3.4390
England	3.3019
India	3.5313
New Zeala..	3.1728
Pakistan	3.3104
South Afri..	3.2970
Sri Lanka	3.6432
West Indies	3.4957
Zimbabwe	3.3430

Average

Team	
Australia	60.92
Bangladesh	62.67
England	56.76
India	59.99
New Zeala..	52.31
Pakistan	57.40
South Afri..	54.31
Sri Lanka	54.83
West Indies	57.52
Zimbabwe	41.38



--	--