

4686

Number Of ODIMatches Played

164551
Sum of 4s

26290
Sum of 6s

1891822
Sum of Runs

2504270
Sum of Balls Bowled

- Decade
- ☐ 1970
 - ☐ 1980
 - ☐ 1990
 - ☐ 2000
 - ☐ 2010
 - ☐ 2020



189

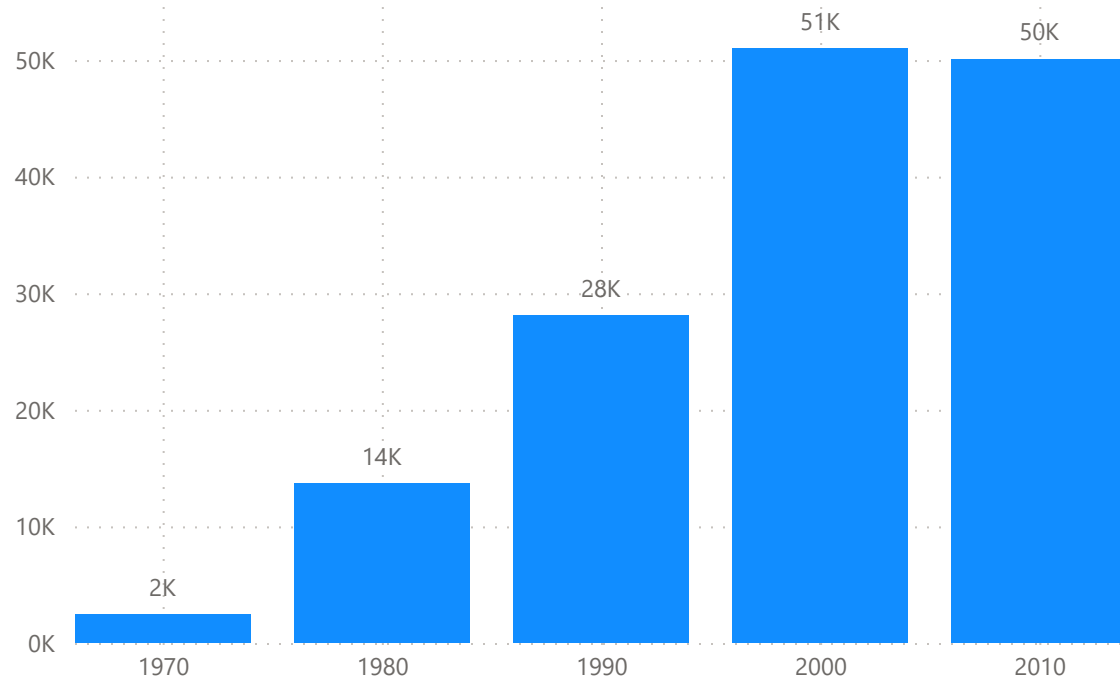
Number Of Grounds Used

25

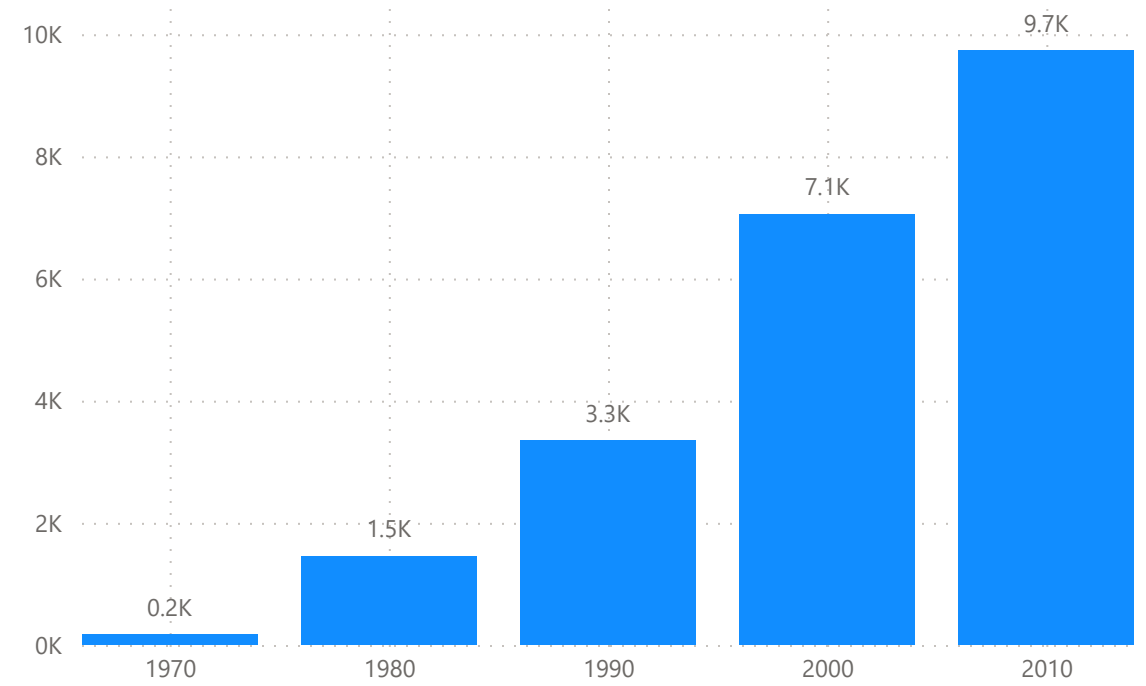
Number Of Teams

Team	Number Of Matches Played	Sum of Runs	Sum of 4s	Sum of 6s	Strike_rate
India	1040	216965	18520	3034	76.89
Australia	990	197600	16960	2289	72.80
Pakistan	957	189396	16057	2101	72.82
Sri Lanka	900	182618	14925	2362	77.06
West Indies	860	168766	13618	1995	71.84
New Zealand	814	165028	14861	2385	75.43
England	788	163767	14859	2046	75.60
South Africa	661	133639	12380	1836	74.59
Zimbabwe	566	119375	10410	1863	78.64
Bangladesh	433	90277	8028	1561	80.30
Ireland	192	41132	3827	801	79.84
Afghanistan	158	31336	2771	511	75.17
Kenya	154	29472	2861	454	76.07
Scotland	150	30012	2742	563	77.96
Netherlands	123	26140	2409	492	82.54
U.A.E.	108	23027	1966	400	79.67
Canada	81	16113	1535	259	78.06
P.N.G.	66	13476	1091	300	75.18
Nepal	59	11016	1006	226	74.68
U.S.A.	51	10238	866	226	75.42
Namibia	48	9602	843	204	74.02
Oman	46	9864	825	186	77.94
Bermuda	35	6972	616	101	80.36
Hong Kong	26	5303	510	90	78.23
East Africa	3	688	65	5	76.02
Total	4686	1891822	164551	26290	75.54

Sum of 4s by Decade

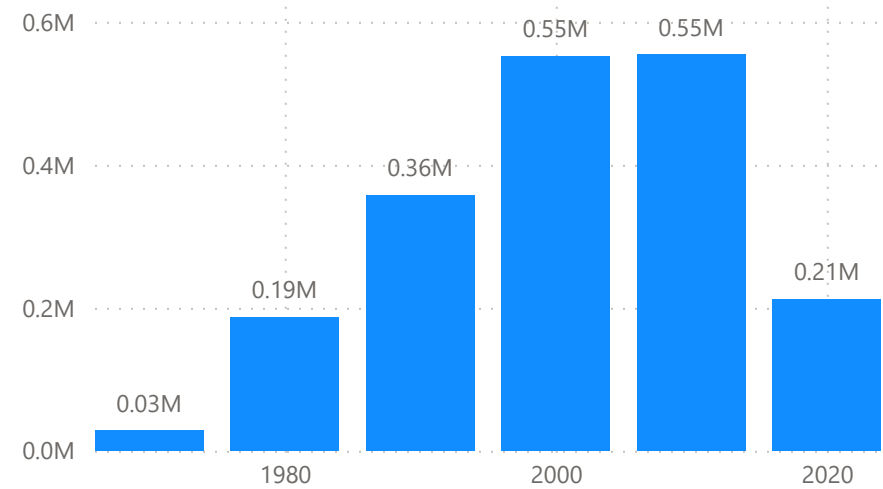


Sum of 6s by Decade

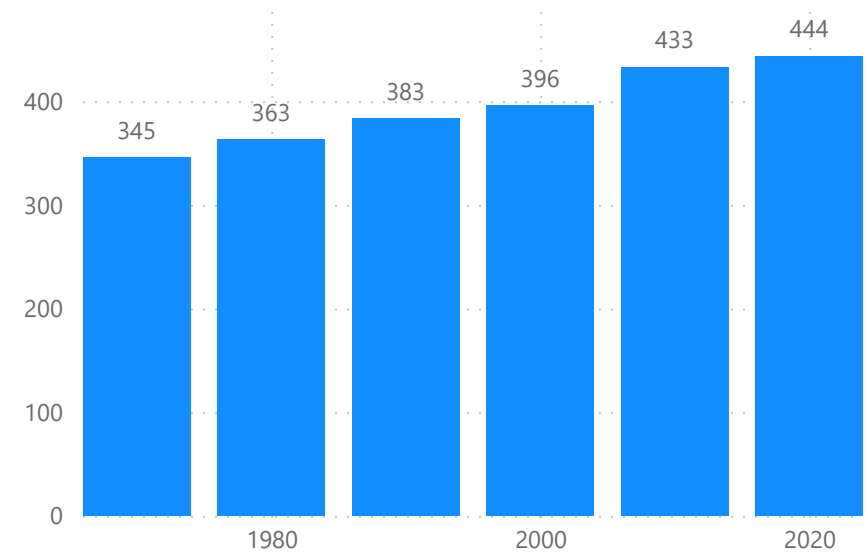




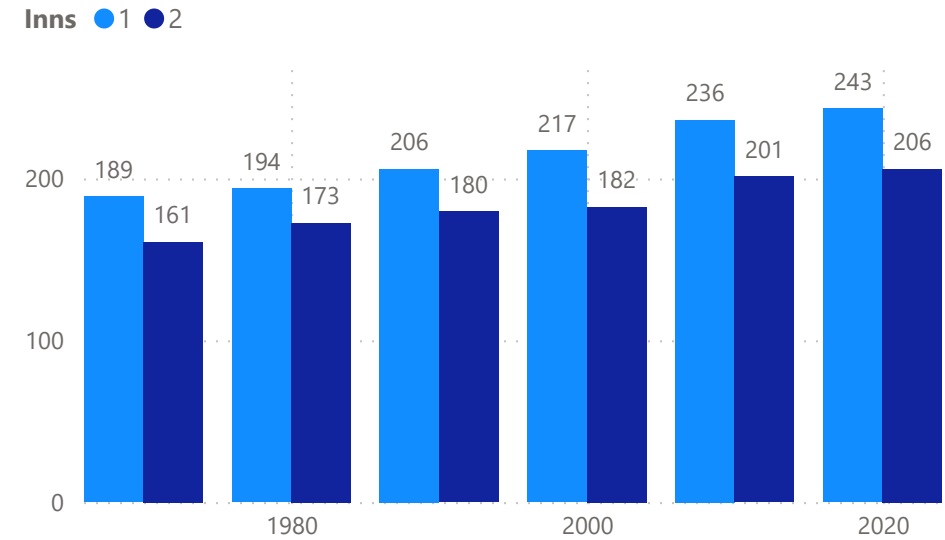
Sum of Runs



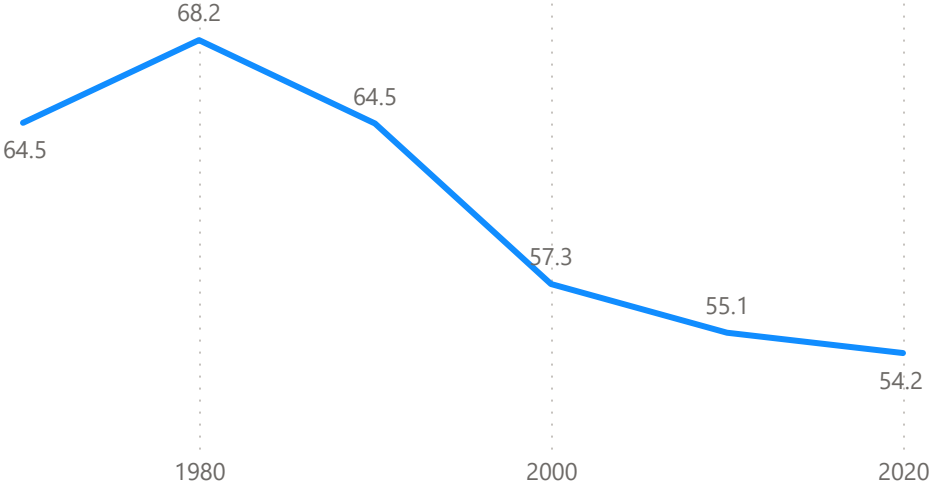
Average Runs Per Match



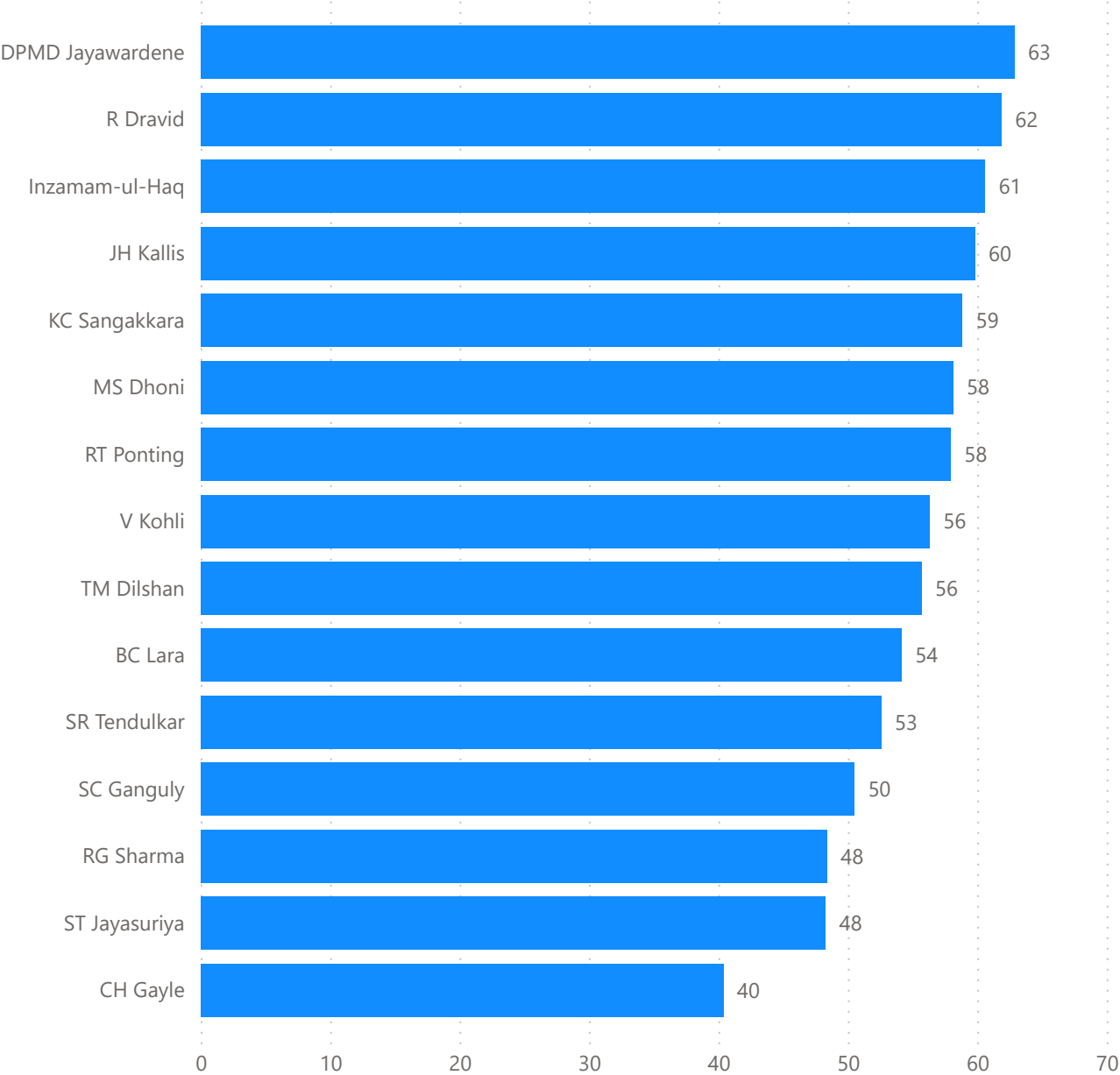
Average Runs Per Innings



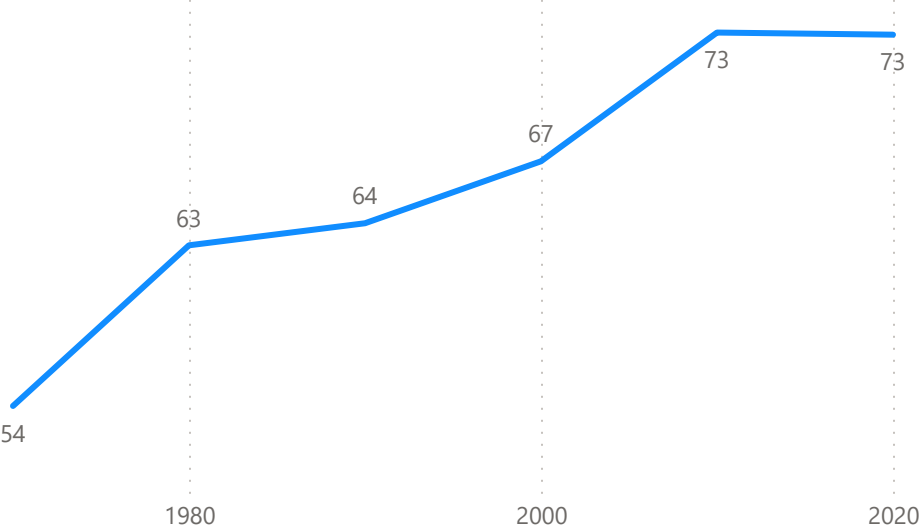
Average Percent Of Runs Scored By Running Between The Wicket



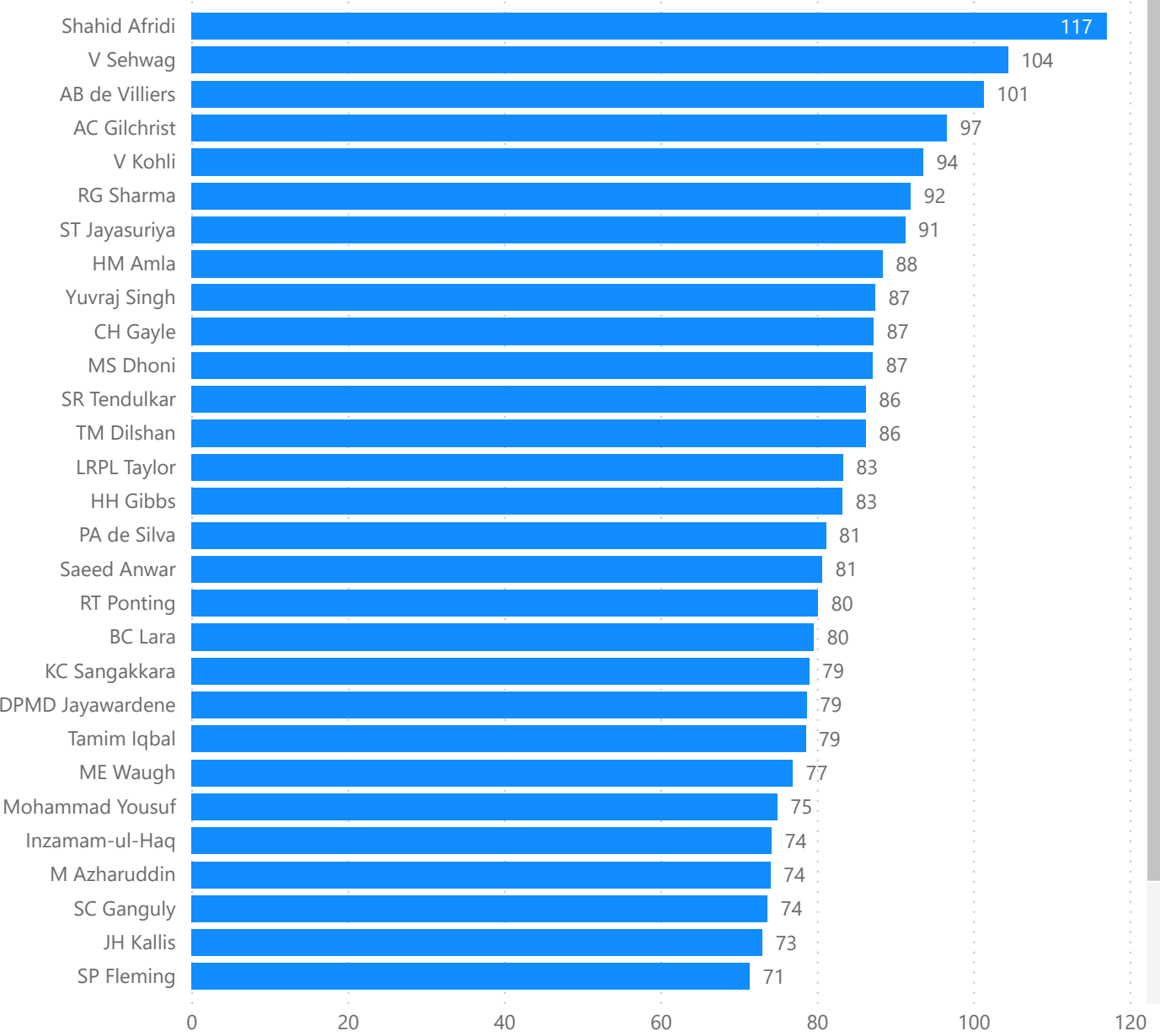
Percentage Of Runs Scored By Running Between The Wickets



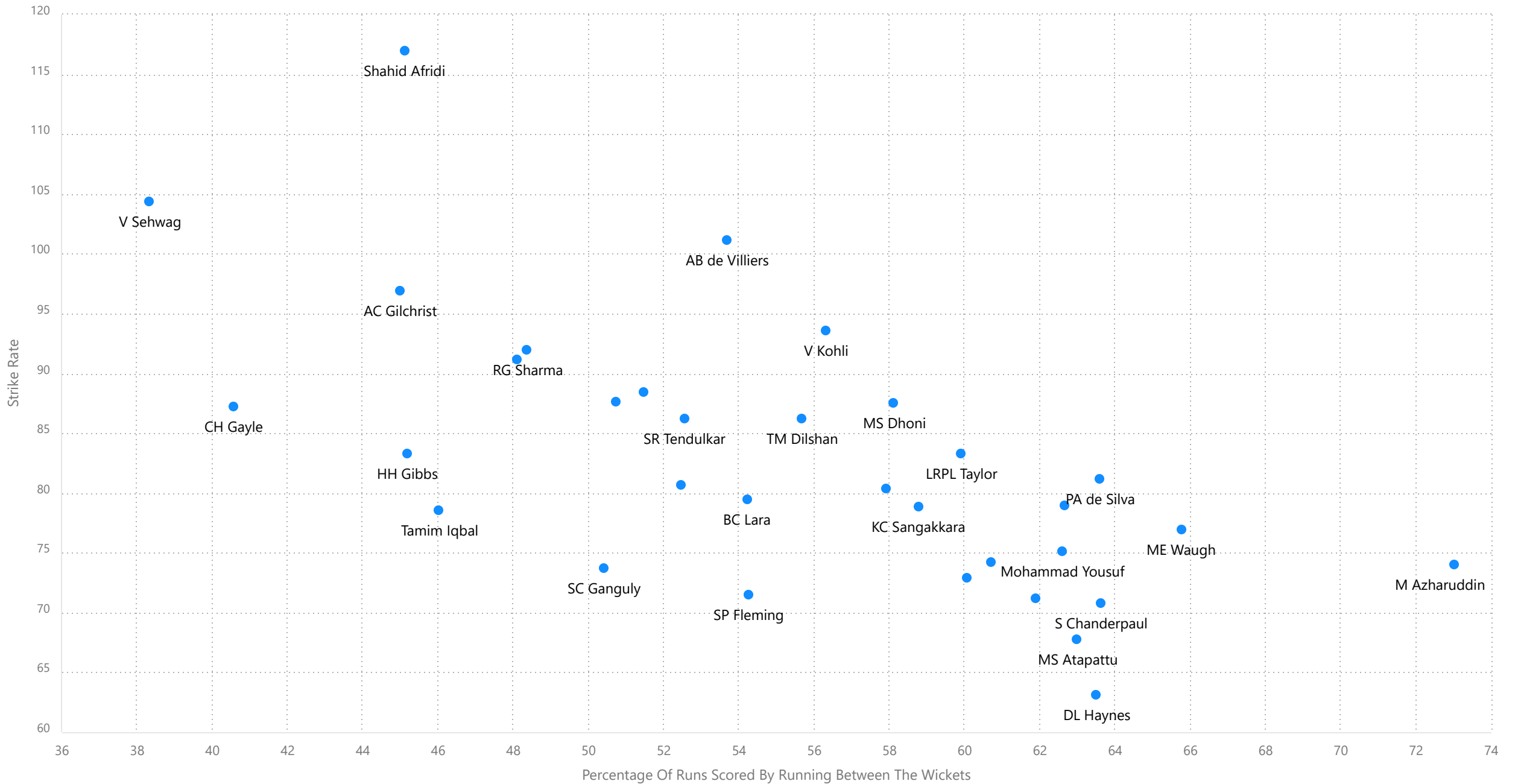
Average Strike Rate



Strike Rate



Top Players



Player	Strike Rate	perc_runs_by_running	SR Rank	perc_runs_by_running Rank	Average_rank
PA de Silva	81.13	63.61	16	4	10.00
V Kohli	93.59	56.31	5	16	10.50
AB de Villiers	101.10	53.67	3	20	11.50
MS Dhoni	87.56	58.11	10	14	12.00
ME Waugh	76.90	65.77	23	2	12.50
LRPL Taylor	83.32	59.92	14	12	13.00
DPMD Jayawardene	78.96	62.67	20	7	13.50
M Azharuddin	74.02	73.02	26	1	13.50
TM Dilshan	86.23	55.66	13	17	15.00
HM Amla	88.40	51.47	8	23	15.50
Shahid Afridi	117.01	45.11	1	30	15.50
Mohammad Yousuf	75.10	62.60	24	8	16.00
RG Sharma	91.97	48.37	6	26	16.00
RT Ponting	80.39	57.93	18	15	16.50
SR Tendulkar	86.23	52.55	12	21	16.50
Yuvraj Singh	87.68	50.74	9	24	16.50
KC Sangakkara	78.87	58.78	21	13	17.00
S Chanderpaul	70.74	63.64	31	3	17.00
ST Jayasuriya	91.21	48.10	7	27	17.00
AC Gilchrist	96.95	45.00	4	31	17.50
Inzamam-ul-Haq	74.24	60.72	25	10	17.50
V Sehwag	104.34	38.34	2	33	17.50
BC Lara	79.51	54.22	19	19	19.00
DL Haynes	63.09	63.50	33	5	19.00
MS Atapattu	67.72	62.99	32	6	19.00
JH Kallis	72.89	60.06	28	11	19.50
R Dravid	71.24	61.90	30	9	19.50
Saeed Anwar	80.67	52.47	17	22	19.50
CH Gayle	87.20	40.57	11	32	21.50
HH Gibbs	83.26	45.18	15	29	22.00