




FINANCIAL ANALYTICS

DETAILED PROJECT REPORT



Detailed Report by:
ARYAN KHARE



20-1-2024

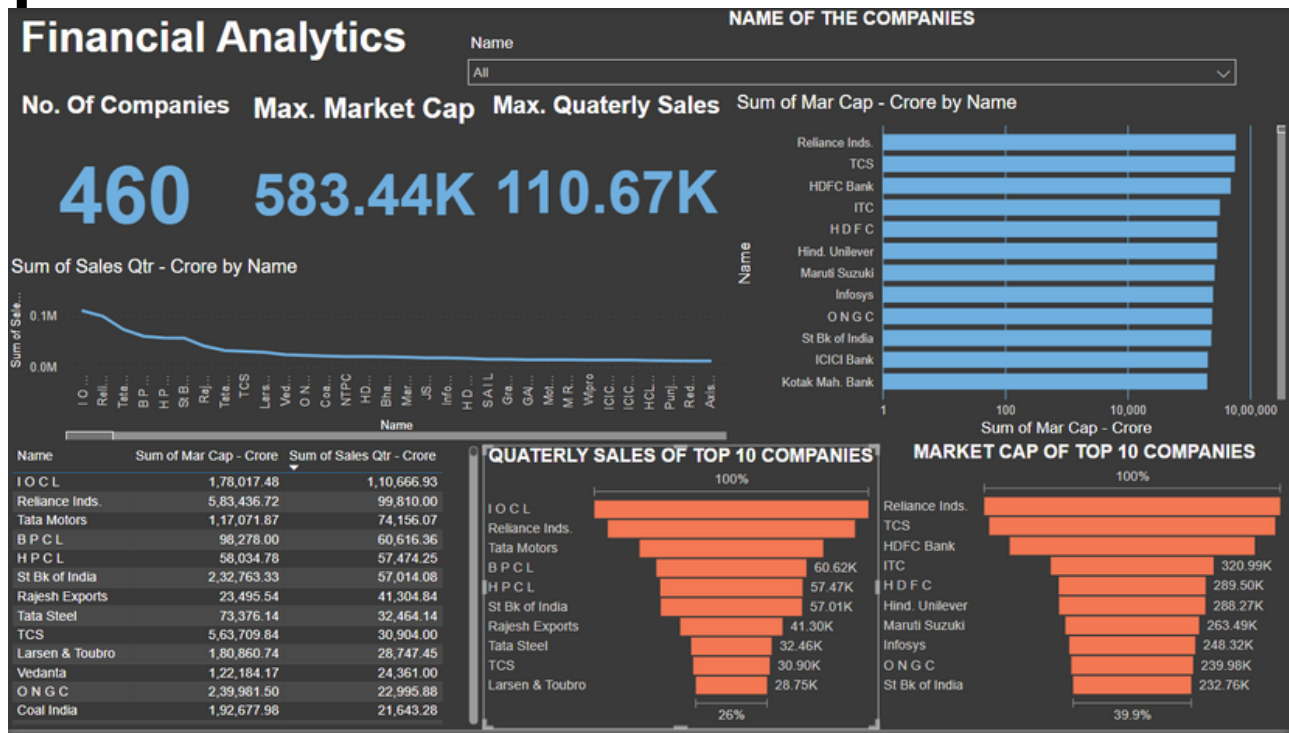
Project Detail

Project Title	Financial Analytics
Technologies	Data Science
Domain	Finance
Project Difficulties level	Intermediate

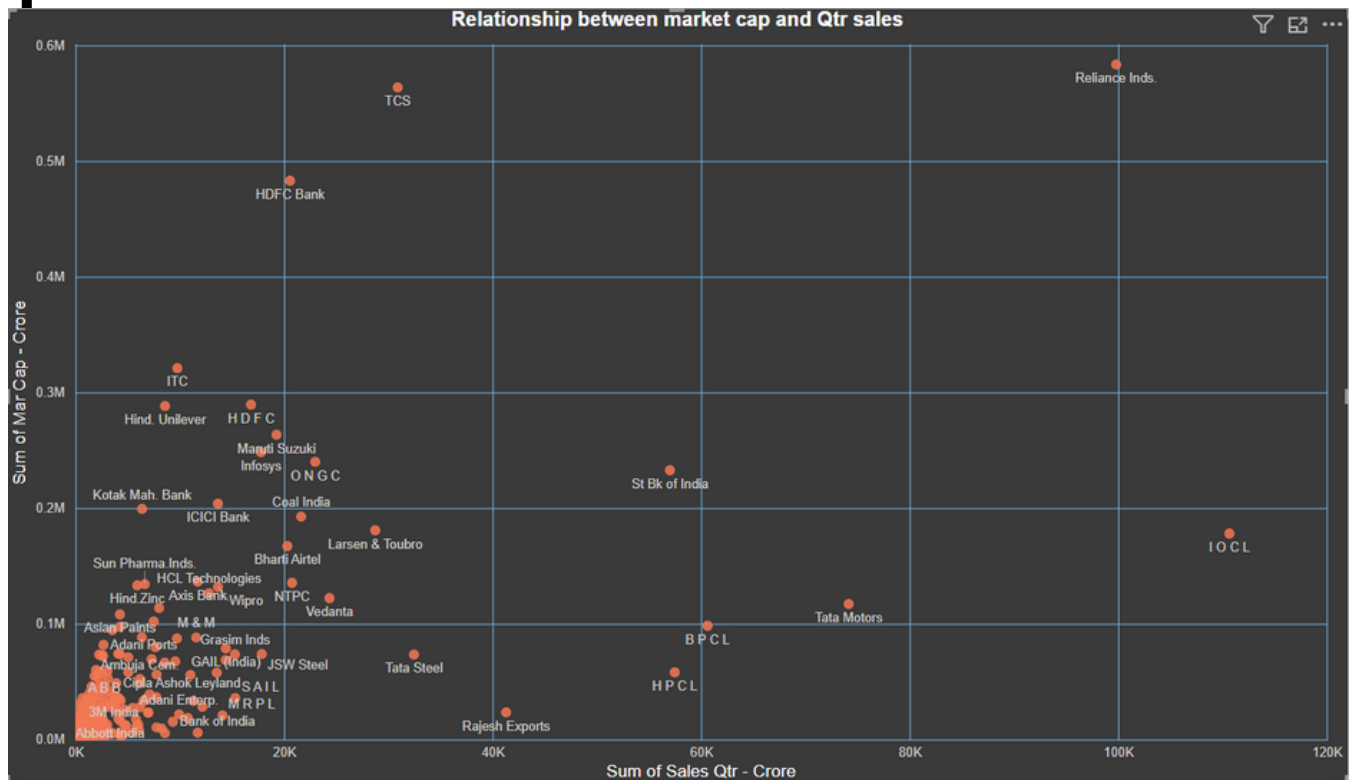
Without analyzing the competition, it is difficult for a business to survive. You are tasked to analyse the competition for the management to provide better results. This data set has information on the market capitalization of the top 500 companies in India.

Serial Number	Name	Name of Company	Mar Cap – Crore	Market Capitalization in Crores	Sales Qtr – Crore
Quarterly Sale in crores. Find key metrics and factors and show the meaningful relationships between attributes.					

Do your own research and come up with your findings



- Total number of Companies in the data is **460** companies
- **Reliance Industries (RIL)** is the most valuable company in India, with a market capitalization of Rs **5,83,436.72** crore.
- **IOCL** is one of the most valuable company with highest Quarterly Sales with Rs.1,10,666.93 Crore



This shows the Scatter Plot of the companies with their values as **Name of the Company** and values of X-axis and Y-axis as **Market capitalization (Crore)** and **Quarterly Sales(Crore)** respectively.