

EXP-2

Build a responsive banking UI with deposit/withdrawal buttons and balance display:

```
<!DOCTYPE html>
<html lang="en">
<head>
  <meta charset="UTF-8" />
  <title>Bank UI</title>
  <meta name="viewport" content="width=device-width, initial-scale=1.0"/>
<style>
  body { font-family: sans-serif; background: #eaeef1; }
  .bank-container { max-
    width: 400px;
    background: #fff;
    margin: 3rem auto;
    border-radius: 10px;
    box-shadow: 0 2px 10px #0002; padding:
    2rem;
    text-align: center;
  }
  .balance { font-size: 2rem; margin: 1rem 0; color: #3560f6; }
  .btns input[type="number"] { width: 100px; margin-right: 1rem; }
  .deposit, .withdraw {
    background: #3560f6;
    color: #fff; border: none; border-radius: 5px; padding: 8px 14px; margin:
    0.5rem;
    cursor: pointer;
  }
  .withdraw { background: #f66c4f; } @media
  (max-width: 520px) {
    .bank-container { padding: 1rem; }
    .btns { display: block; }
    .btns > * { margin: 0.25rem auto; }
```

```

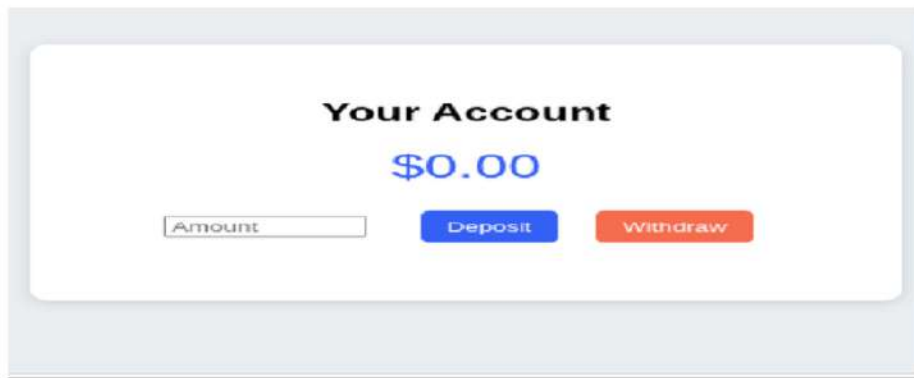
    }
</style>
</head>
<body>
  <div class="bank-container">
    <h2>Your Account</h2>
    <div class="balance" id="balance">$0.00</div>
    <div class="btns">
      <input type="number" id="amount" placeholder="Amount" min="1"/>
      <button class="deposit" onclick="deposit()">Deposit</button>
      <button class="withdraw" onclick="withdraw()">Withdraw</button>
    </div>
    <div id="message" style="margin-top: 1rem; color: #d64f3a;"></div>
  </div>
<script>
let balance = 0;
function updateBalance() {
  document.getElementById('balance').innerText = `$$${balance.toFixed(2)}`;
}
function showMsg(msg, color) {
  const msgDiv = document.getElementById('message'); msgDiv.style.color
  = color;
  msgDiv.innerText = msg;
  setTimeout(()=>msgDiv.innerText="",2000);
}
function deposit() {
  let amt = Number(document.getElementById('amount').value); if(amt > 0)
  {
    balance += amt;
    updateBalance();
    showMsg('Deposit Successful', '#36ad6e');
  } else {
    showMsg('Enter a valid amount.', '#d64f3a');
  }
  document.getElementById('amount').value = "";
}
function withdraw() {
  let amt = Number(document.getElementById('amount').value); if(amt > 0
  && amt <= balance) {

```

```
    balance -= amt;
    updateBalance();
    showMsg('Withdrawal Successful', '#36ad6e');
} else if(amt > balance) {
    showMsg('Insufficient funds.', '#d64f3a');
} else {
    showMsg('Enter a valid amount.', '#d64f3a');
}
document.getElementById('amount').value = "";
}
updateBalance();
</script>
</body>
</html>
```

❖ Task-2:

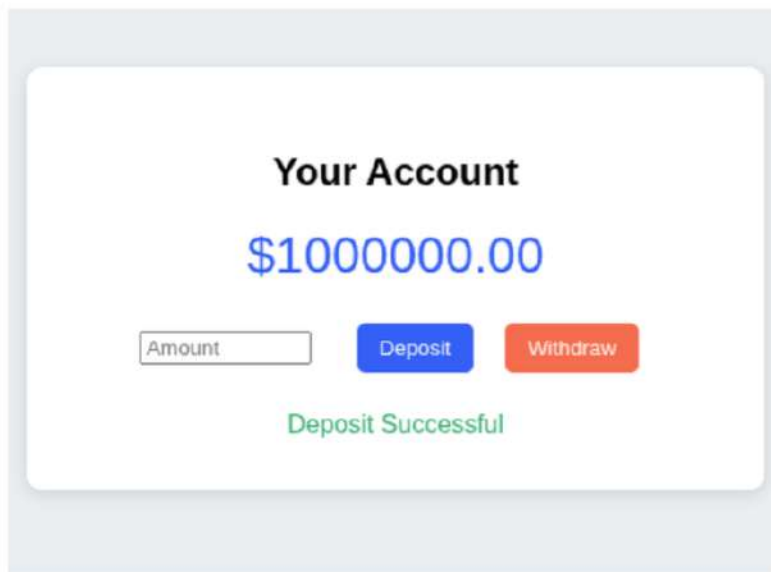
❖ Basic Interface:



Your Account

\$0.00

❖ Money Deposited:

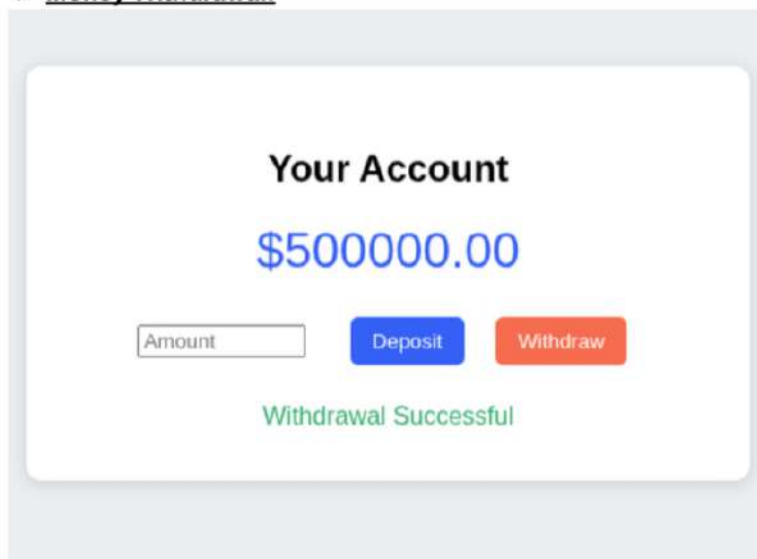


Your Account

\$1000000.00

Deposit Successful

❖ Money Withdrawal:



Your Account

\$500000.00

Withdrawal Successful