

# Cucumber Report

Feb 21, 2022 4:10:22 PM

**Start : Feb 21, 4:10:00.115 PM**

**End : Feb 21, 4:10:21.995 PM**

**Duration : 21.880 s**

*Features*

*Scenarios*

*Steps*

**PASSED - 2**

**FAILED - 1**

**SKIPPED - 1**

**PASSED - 10**

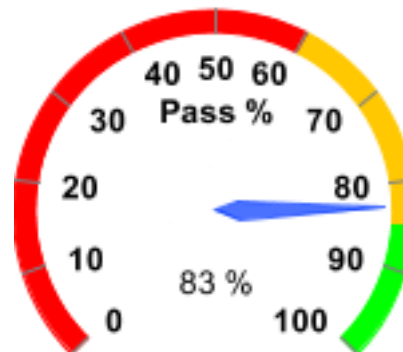
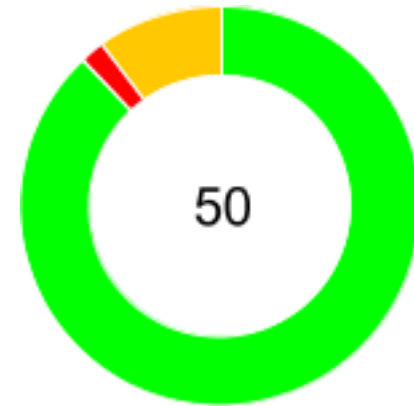
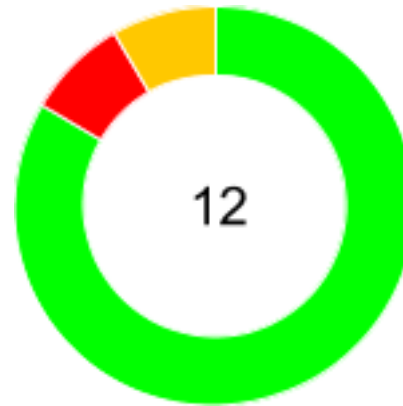
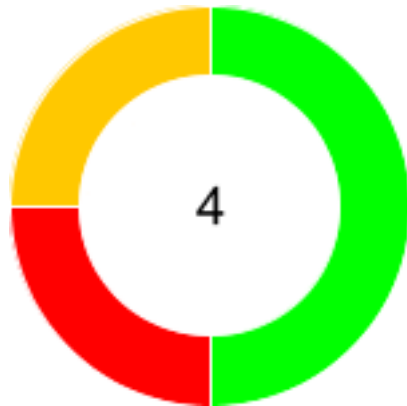
**FAILED - 1**

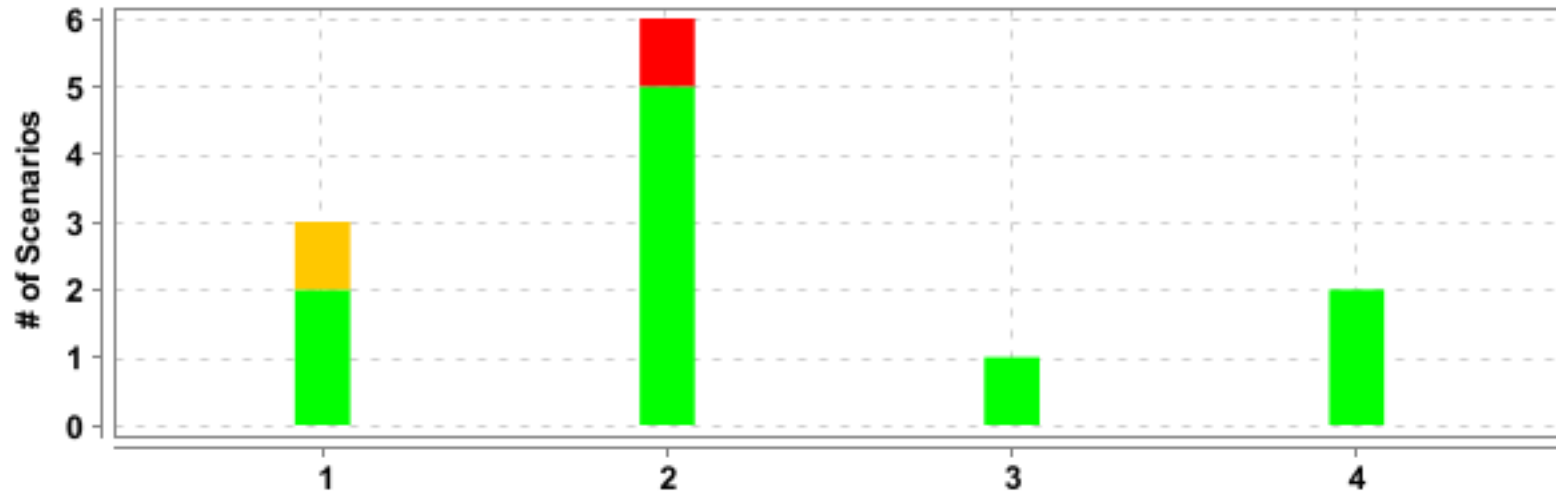
**SKIPPED - 1**

**PASSED - 44**

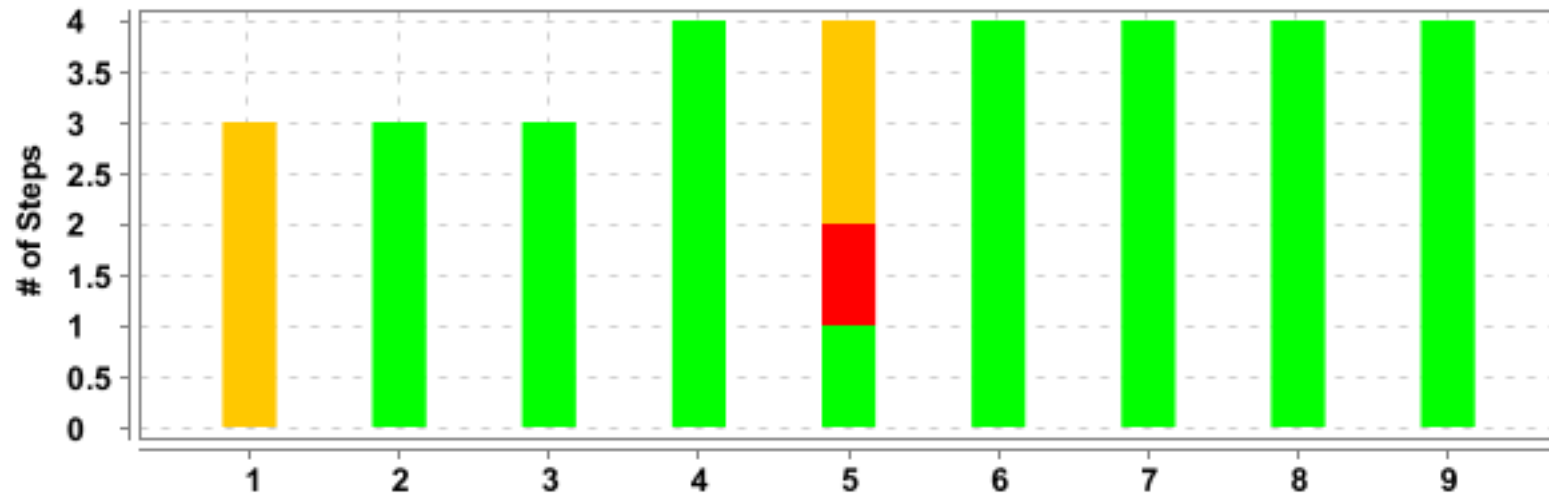
**FAILED - 1**

**SKIPPED - 5**

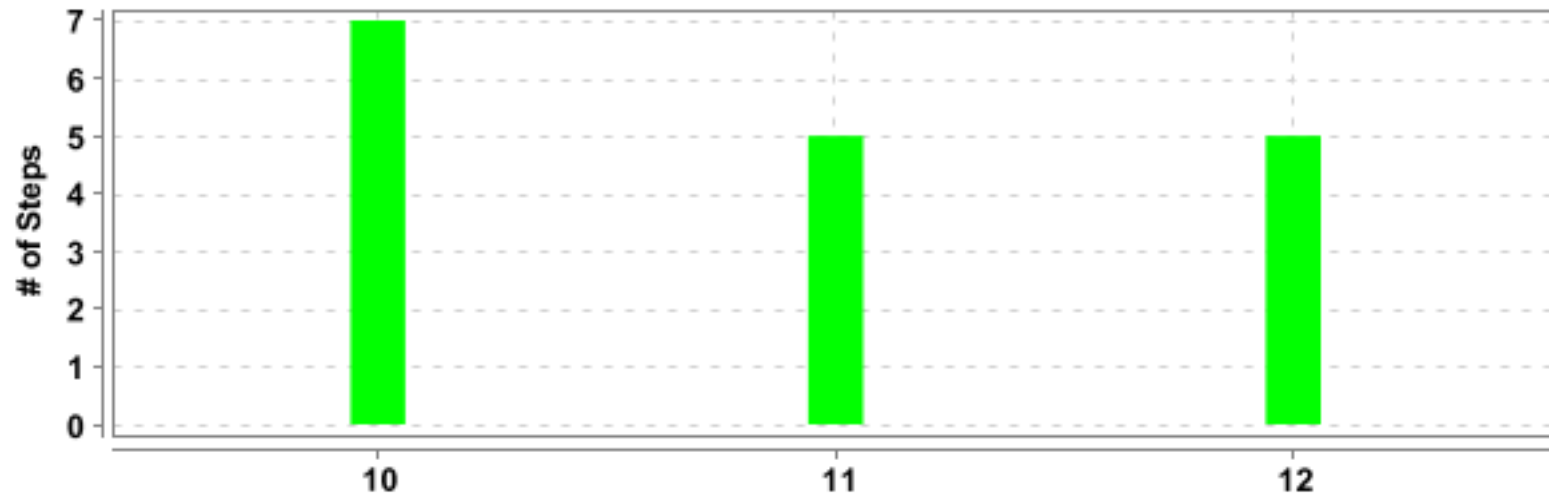




#	Feature Name	T	P	F	S	Duration
1	Login Page Feature	3	2	0	1	11.643 s
2	Contact Us Feature	6	5	1	0	17.199 s
3	Accounts Page Feature	1	1	0	0	20.640 s
4	Order Page Feature	2	2	0	0	18.025 s





#	Feature Name	Scenario Name	T	P	F	S	Duration
1	<u>Login Page Feature</u>	<u>Login with uncorrected credentials</u>	3	0	0	3	3.843 s
2	<u>Login Page Feature</u>	<u>User on the Login Page</u>	3	3	0	0	11.188 s
3	<u>Login Page Feature</u>	<u>Login with correct credentials</u>	3	3	0	0	11.615 s
4	<u>Contact Us Feature</u>	<u>Contact Us scenario with different set of data</u>	4	4	0	0	16.571 s
5	<u>Contact Us Feature</u>	<u>Contact Us scenario with different set of data</u>	4	1	1	2	11.452 s
6	<u>Contact Us Feature</u>	<u>Contact Us scenario with different set of data</u>	4	4	0	0	16.894 s
7	<u>Contact Us Feature</u>	<u>Contact Us scenario with different set of data</u>	4	4	0	0	16.676 s
8	<u>Contact Us Feature</u>	<u>Contact Us scenario with different set of data</u>	4	4	0	0	16.676 s
9	<u>Contact Us Feature</u>	<u>Contact Us scenario with different set of data</u>	4	4	0	0	17.188 s

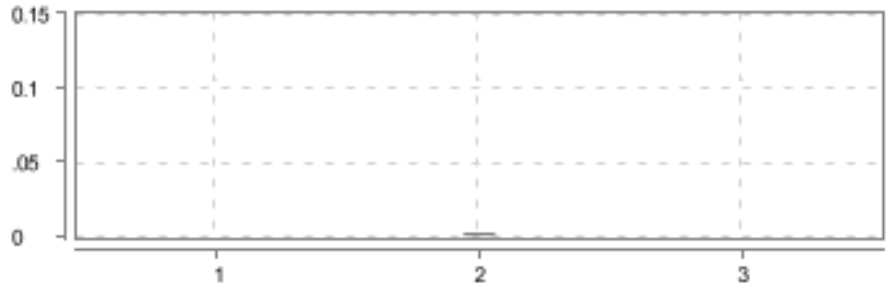



#	Feature Name	Scenario Name	T	P	F	S	Duration
10	Accounts Page Feature	Accounts page validation	7	7	0	0	20.640 s
11	Order Page Feature	user validate on the order history page	5	5	0	0	16.484 s
12	Order Page Feature	Order history validation	5	5	0	0	10.659 s

**(F)- Login Page Feature**

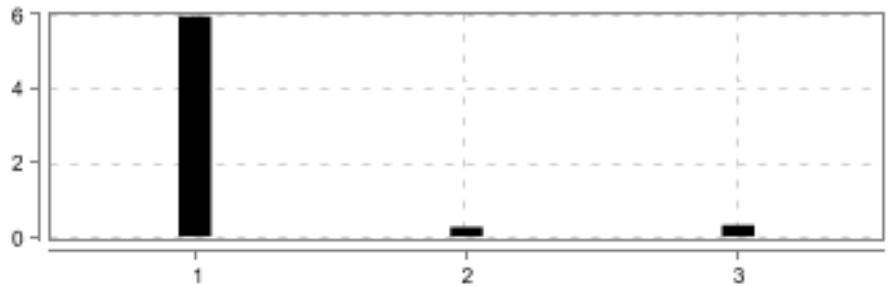

<b>SKIPPED</b>	<b>DURATION - 11.643 s</b>	Scenarios Total - 3 Pass - 2 Fail - 0 Skip - 1		Steps Total - 9 Pass - 6 Fail - 0 Skip - 3	
/ 4:10:00.115 PM // 4:10:11.758 PM /					

**(S)- Login with uncorrected credentials**

<b>SKIPPED</b>	<b>DURATION - 3.843 s</b>		Steps Total - 3 Pass - 0 Fail - 0 Skip - 3	
/ 4:10:00.115 PM // 4:10:03.958 PM /				
Login Page Feature				
@Skip @Skip_scenario @Login				

#	Step / Hook Details	Status	Duration
1	Given user is on login page	SKIPPED	0.000 s
2	When unauthorised user logs-in incorrectly	SKIPPED	0.001 s
3	Then unauthorised user can not access his account	SKIPPED	0.000 s

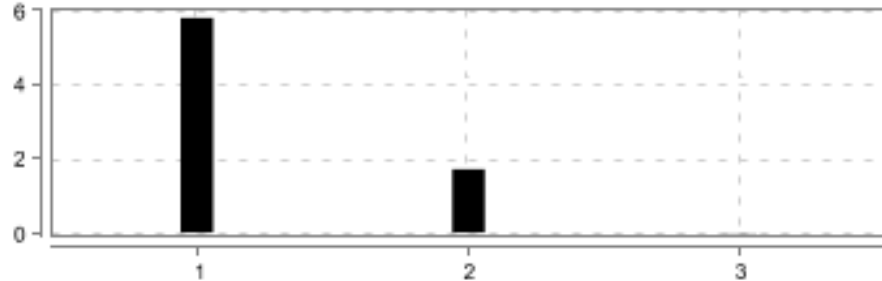

**(S)- User on the Login Page**

<b>PASSED</b>	<b>DURATION - 11.188 s</b>		Steps Total - 3 Pass - 3 Fail - 0 Skip - 0	
/ 4:10:00.141 PM // 4:10:11.329 PM /				
Login Page Feature				
@Login				

#	Step / Hook Details	Status	Duration
1	Given user is on login page	PASSED	5.937 s



#	Step / Hook Details	Status	Duration
2	Then login page title should be "Login - My Store"	PASSED	0.259 s
3	Then forgot your password link should be present	PASSED	0.306 s

**(S)- Login with correct credentials**

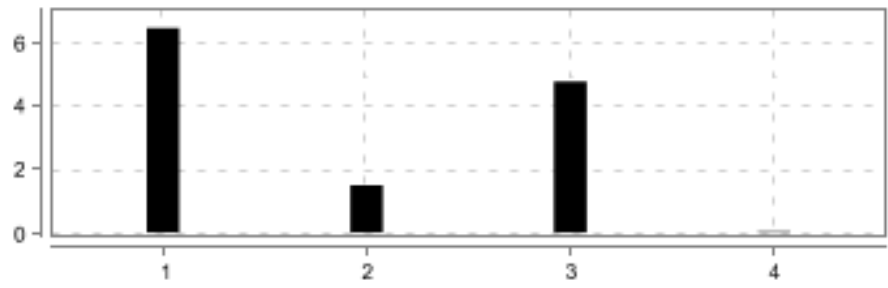

<div>PASSED</div> <div>DURATION - 11.615 s</div>	<div></div>	<div>Steps</div> <div>Total - 3</div> <div>Pass - 3</div> <div>Fail - 0</div> <div>Skip - 0</div>	<div></div>
<div>/ 4:10:00.143 PM // 4:10:11.758 PM /</div>			
<div>Login Page Feature</div>			
<div>@Login</div>			

#	Step / Hook Details	Status	Duration
1	Given user is on login page	PASSED	5.790 s
2	When authorised user logs-in correctly	PASSED	1.711 s
3	Then authorised user can access his account	PASSED	0.008 s

**(F)- Contact Us Feature**

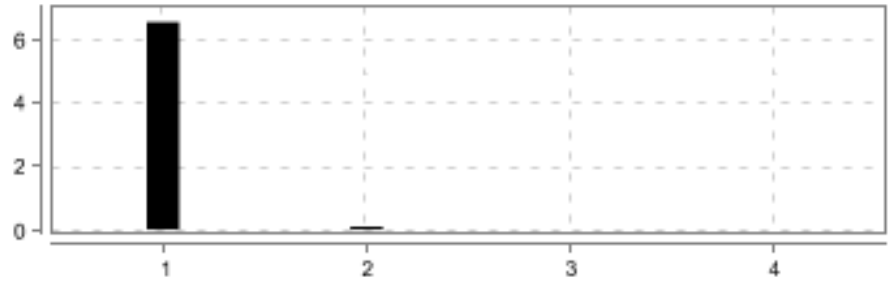

<div>FAILED</div> <div>DURATION - 17.199 s</div>		<div>Scenarios</div> <div>Total - 6</div> <div>Pass - 5</div> <div>Fail - 1</div> <div>Skip - 0</div>	<div></div>	<div>Steps</div> <div>Total - 24</div> <div>Pass - 21</div> <div>Fail - 1</div> <div>Skip - 2</div>	<div></div>
/ 4:10:00.130 PM // 4:10:17.329 PM /					

**(S)- Contact Us scenario with different set of data**

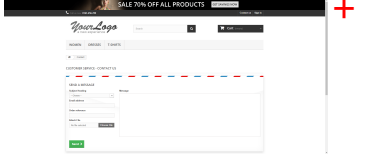
<div>PASSED</div> <div>DURATION - 16.571 s</div>		<div>Steps</div> <div>Total - 4</div> <div>Pass - 4</div> <div>Fail - 0</div> <div>Skip - 0</div>	
/ 4:10:00.133 PM // 4:10:16.704 PM /			
Contact Us Feature			

#	Step / Hook Details	Status	Duration
1	Given user navigates to contact us page	PASSED	6.435 s
2	When user fills the form from given sheetname "contactus" and rownumber 1	PASSED	1.491 s
3	And user clicks on send button	PASSED	4.753 s
4	Then it shows a successful message "Your message has been successfully sent to our team."	PASSED	0.035 s

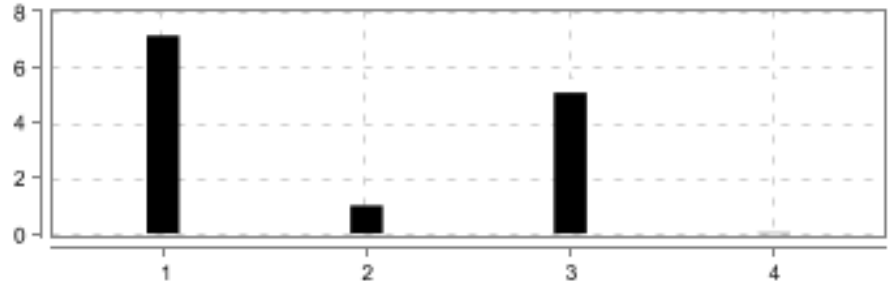

**(S)- Contact Us scenario with different set of data**

<div>FAILED</div> <div>DURATION - 11.452 s</div>		<div></div>	<div>Steps</div> <div>Total - 4</div> <div>Pass - 1</div> <div>Fail - 1</div> <div>Skip - 2</div>	<div></div>
/ 4:10:00.136 PM // 4:10:11.588 PM /				
Contact Us Feature				

#	Step / Hook Details	Status	Duration
1	Given user navigates to contact us page	PASSED	6.531 s
2	When user fills the form from given sheetname "contactus" and rownumber 3 <pre>java.lang.NullPointerException     at org.apache.poi.ss.usermodel.WorkbookFactory.create(WorkbookFactory.java:327)     at org.apache.poi.ss.usermodel.WorkbookFactory.create(WorkbookFactory.java:295)     at org.apache.poi.ss.usermodel.WorkbookFactory.create(WorkbookFactory.java:276)     at com.qa.util.ExcelReader.getWorkBook(ExcelReader.java:44)     at com.qa.util.ExcelReader.getSheetByName(ExcelReader.java:34)     at com.qa.util.ExcelReader.getData(ExcelReader.java:23)     at parallel.ContactUsSteps.user_fills_the_form_from_given_sheetname_and_rownumber(ContactUsSteps.java:39)</pre>	FAILED	0.093 s

#	Step / Hook Details	Status	Duration
	at ?.user fills the form from given sheetname "contactus" and rownumber 3(file:///C:/MyLatestProjects0/MyCucumberFrameworkLibrary/src/test/resources/parallel/ContactUs.feature:6) * Not displayable characters are replaced by '?'. 3 And user clicks on send button		
4	Then it shows a successful message "Your message has been successfully sent to our team."	SKIPPED	0.001 s
	AFTER - parallel.ApplicationHooks.tearDown(io.cucumber.java.Scenario)	SKIPPED	0.000 s
	Contact_Us_scenario_with_different_set_of_data	PASSED	0.307 s
			

**(S)- Contact Us scenario with different set of data**

PASSED		DURATION - 16.894 s			Steps Total - 4 Pass - 4 Fail - 0 Skip - 0			
/ 4:10:00.137 PM // 4:10:17.031 PM /								
Contact Us Feature								

#	Step / Hook Details	Status	Duration
1	Given user navigates to contact us page	PASSED	7.124 s
2	When user fills the form from given sheetname "contactus" and rownumber 5	PASSED	1.015 s
3	And user clicks on send button	PASSED	5.066 s
4	Then it shows a successful message "Your message has been successfully sent to our team."	PASSED	0.029 s



**(S)- Contact Us scenario with different set of data**

<div>PASSED</div> <div>DURATION - 16.676 s</div>	<table border="1"><thead><tr><th>Step</th><th>Duration (s)</th></tr></thead><tbody><tr><td>1</td><td>7.013</td></tr><tr><td>2</td><td>1.025</td></tr><tr><td>3</td><td>4.908</td></tr><tr><td>4</td><td>0.030</td></tr></tbody></table>	Step	Duration (s)	1	7.013	2	1.025	3	4.908	4	0.030	<div>Steps</div> <div>Total - 4</div> <div>Pass - 4</div> <div>Fail - 0</div> <div>Skip - 0</div>	<div>4</div>
Step		Duration (s)											
1		7.013											
2		1.025											
3	4.908												
4	0.030												
<div>/ 4:10:00.138 PM // 4:10:16.814 PM /</div>													
<div>Contact Us Feature</div>													

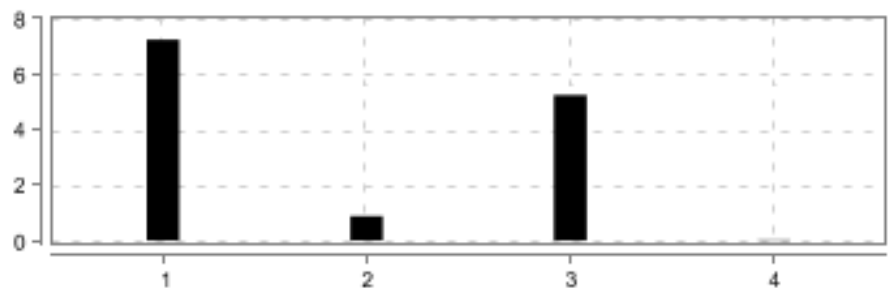

#	Step / Hook Details	Status	Duration
1	Given user navigates to contact us page	PASSED	7.013 s
2	When user fills the form from given sheetname "contactus" and rownumber 4	PASSED	1.025 s
3	And user clicks on send button	PASSED	4.908 s
4	Then it shows a successful message "Your message has been successfully sent to our team."	PASSED	0.030 s

**(S)- Contact Us scenario with different set of data**

<div>PASSED</div> <div>DURATION - 16.676 s</div>		<div><table><thead><tr><th>Step</th><th>Duration (s)</th></tr></thead><tbody><tr><td>1</td><td>6.998</td></tr><tr><td>2</td><td>0.992</td></tr><tr><td>3</td><td>4.873</td></tr><tr><td>4</td><td>0.027</td></tr></tbody></table></div>	Step	Duration (s)	1	6.998	2	0.992	3	4.873	4	0.027	<div>Steps</div> <div>Total - 4</div> <div>Pass - 4</div> <div>Fail - 0</div> <div>Skip - 0</div>	<div><div>4</div></div>
Step	Duration (s)													
1	6.998													
2	0.992													
3	4.873													
4	0.027													
<div>/ 4:10:00.138 PM // 4:10:16.814 PM /</div>														
<div>Contact Us Feature</div>														

#	Step / Hook Details	Status	Duration
1	Given user navigates to contact us page	PASSED	6.998 s
2	When user fills the form from given sheetname "contactus" and rownumber 2	PASSED	0.992 s
3	And user clicks on send button	PASSED	4.873 s
4	Then it shows a successful message "Your message has been successfully sent to our team."	PASSED	0.027 s

**(S)- Contact Us scenario with different set of data**

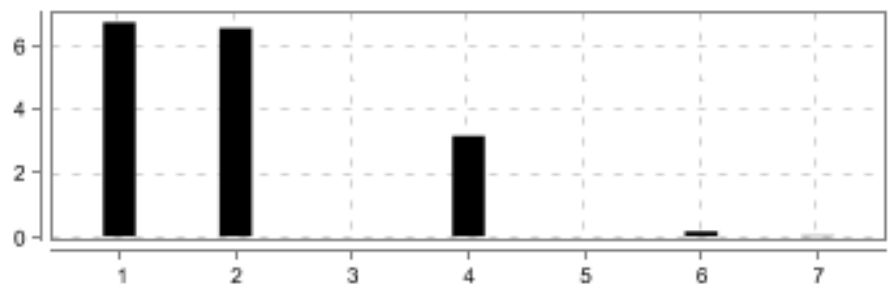

<div>PASSED</div> <div>DURATION - 17.188 s</div>		<div>Steps</div> <div>Total - 4</div> <div>Pass - 4</div> <div>Fail - 0</div> <div>Skip - 0</div>	
<div>/ 4:10:00.141 PM // 4:10:17.329 PM /</div>			
<div>Contact Us Feature</div>			

#	Step / Hook Details	Status	Duration
1	Given user navigates to contact us page	PASSED	7.223 s
2	When user fills the form from given sheetname "contactus" and rownumber 0	PASSED	0.885 s
3	And user clicks on send button	PASSED	5.228 s
4	Then it shows a successful message "Your message has been successfully sent to our team."	PASSED	0.022 s

**(F)- Accounts Page Feature**


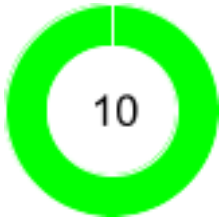
<div>PASSED</div>	<div>DURATION - 20.640 s</div>	<div>Scenarios</div> <div>Total - 1</div> <div>Pass - 1</div> <div>Fail - 0</div> <div>Skip - 0</div>	<div><div></div><div>1</div></div>	<div>Steps</div> <div>Total - 7</div> <div>Pass - 7</div> <div>Fail - 0</div> <div>Skip - 0</div>	<div><div></div><div>7</div></div>
/ 4:10:00.143 PM // 4:10:20.783 PM /					

**(S)- Accounts page validation**


<div>PASSED</div> <div>DURATION - 20.640 s</div>	<div></div>	<div>Steps</div> <div>Total - 7</div> <div>Pass - 7</div> <div>Fail - 0</div> <div>Skip - 0</div>	<div></div>
<div>/ 4:10:00.143 PM // 4:10:20.783 PM /</div>			
<div>Accounts Page Feature</div>			

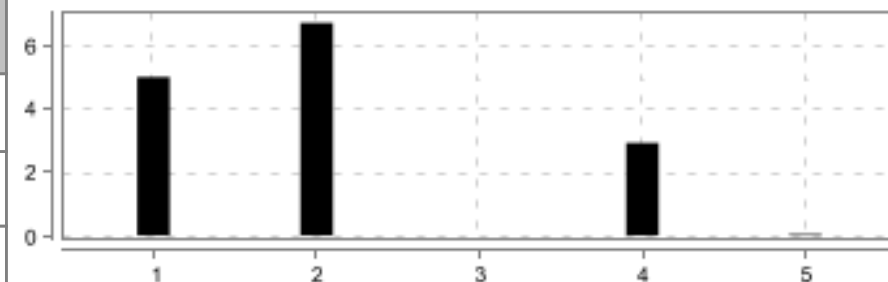
#	Step / Hook Details	Status	Duration
1	Given user is on login page	PASSED	6.709 s
2	When authorised user logs-in correctly	PASSED	6.531 s
3	Then authorised user can access his account	PASSED	0.004 s
4	Given user is on Accounts Page	PASSED	3.152 s
5	Then page title should be "My account - My Store"	PASSED	0.004 s
6	Then user gets accounts section	PASSED	0.159 s
	<div>ORDER HISTORY AND DETAILS</div> <div>MY CREDIT SLIPS</div> <div>MY ADDRESSES</div> <div>MY PERSONAL INFORMATION</div> <div>MY WISHLISTS</div>		
7	And accounts section count should be 5	PASSED	0.024 s

**(F)- Order Page Feature**

<b>PASSED</b>	<b>DURATION - 18.025 s</b>	Scenarios		Steps	
/ 4:10:03.970 PM // 4:10:21.995 PM /		Total - 2		Total - 10	
		Pass - 2		Pass - 10	
		Fail - 0		Fail - 0	
		Skip - 0		Skip - 0	

**(S)- user validate on the order history page**

<b>PASSED</b>	<b>DURATION - 16.484 s</b>			Steps	
/ 4:10:03.970 PM // 4:10:20.454 PM /				Total - 5	
Order Page Feature				Pass - 5	
				Fail - 0	
				Skip - 0	



#	Step / Hook Details	Status	Duration
1	Given user is on login page	PASSED	4.989 s
2	When authorised user logs-in correctly	PASSED	6.695 s

#	Step / Hook Details	Status	Duration
3	Then authorised user can access his account	PASSED	0.004 s
4	Given user on the order history page	PASSED	2.916 s
5	Then user validate land on the user history page	PASSED	0.037 s

**(S)- Order history validation**

<div><div>PASSED</div><div>DURATION - 10.659 s</div></div>		<div><div><div><div></div><div></div><div></div><div></div><div></div></div><div><div>1</div><div>2</div><div>3</div><div>4</div><div>5</div></div></div><div><div>5</div><div>4</div><div>3</div><div>2</div><div>1</div><div>0</div></div></div>	<div><div>Steps</div><div>Total - 5</div><div>Pass - 5</div><div>Fail - 0</div><div>Skip - 0</div></div>	<div><div><div></div><div>5</div></div></div>
<div>/ 4:10:11.336 PM // 4:10:21.995 PM /</div>				
<div>Order Page Feature</div>				

#	Step / Hook Details	Status	Duration
1	Given user is on login page	PASSED	4.972 s
2	When authorised user logs-in correctly	PASSED	3.168 s
3	Then authorised user can access his account	PASSED	0.004 s
4	Given user on the order history page	PASSED	0.622 s
5	Then user validate without any purchase, order page message should be "You have not placed any orders."	PASSED	0.026 s

(Step) AFTER - parallel.ApplicationHooks.  
tearDown(io.cucumber.java.Scenario)

(S) Contact Us scenario with different set  
of data

(F) Contact Us Feature

The screenshot shows a web application interface. At the top, there is a black banner with a woman's face on the left, the text "SALE 70% OFF ALL PRODUCTS" in the center, and a button "GET SAVINGS NOW" on the right. Below the banner, there is a dark grey bar with a phone icon and the text "Call us now: 0123 456 789" on the left, and "Contact us" and "Sign in" links on the right. The main content area has a white background. At the top of this area is the "Your Logo" with the tagline "a new experience". To the right of the logo is a search bar with the text "Search" and a magnifying glass icon. Further right is a shopping cart icon with the text "Cart (empty)". Below these elements is a navigation bar with tabs for "WOMEN", "DRESSES", and "T-SHIRTS". Below the navigation bar is a "Contact" button. The main content area is titled "CUSTOMER SERVICE - CONTACT US". Below this title is a form titled "SEND A MESSAGE". The form has a "Subject Heading" dropdown menu with the text "Choose --". Below this is an "Email address" input field. Below that is an "Order reference" input field. Below that is an "Attach File" section with a "No file selected" button and a "Choose File" button. To the right of these fields is a large text area labeled "Message". At the bottom left of the form is a green "Send" button with a right arrow.