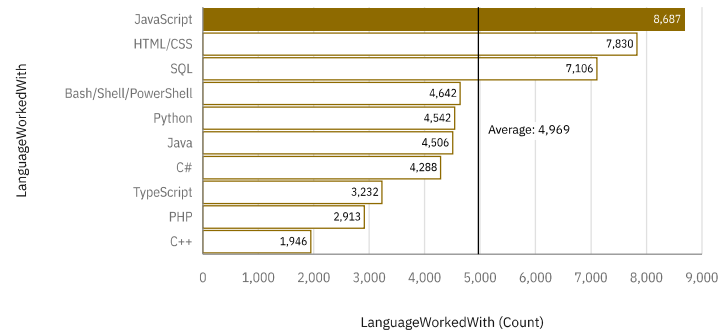
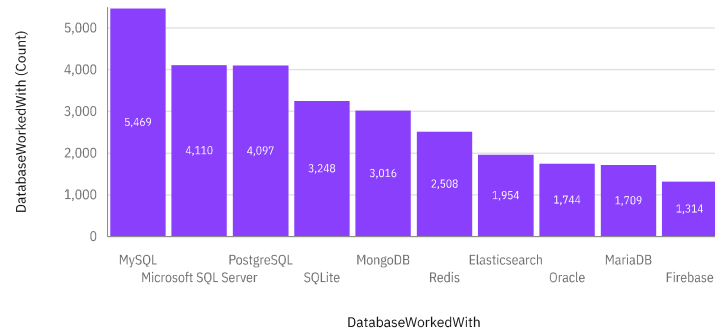


Top 10 LanguageWorkedWith



1 Top 10 Database Worked With



2

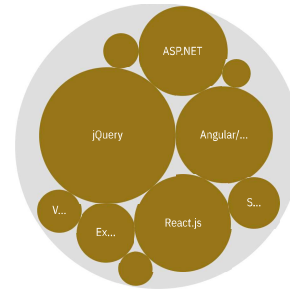
Platform Worked With



Top 10 Web Frame Worked With

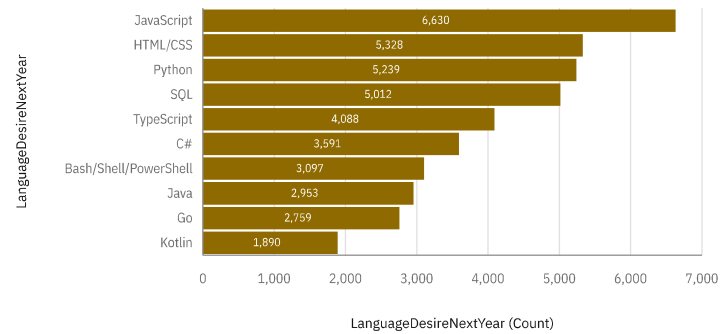
WebFrameWorked...

939 4,629

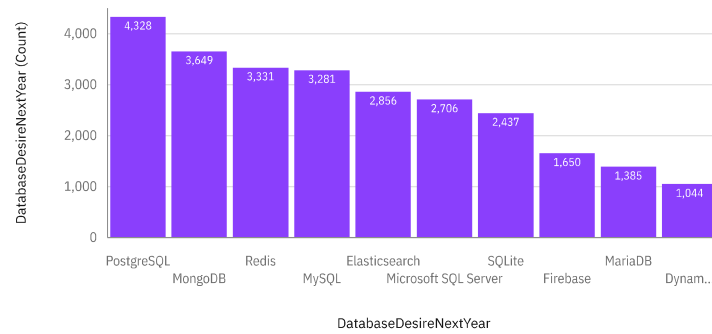


3

Top 10 Language Desire Next Year

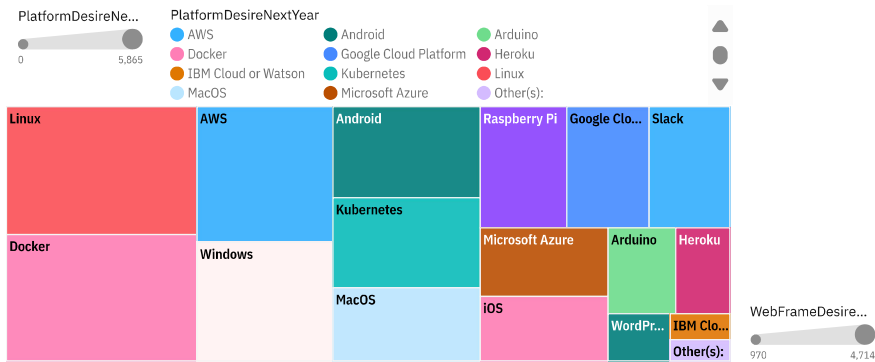


4 Top 10 Database Desire Next Year




5

PlatformDesireNextYear



Top 10 Web Frame Desire Next Year

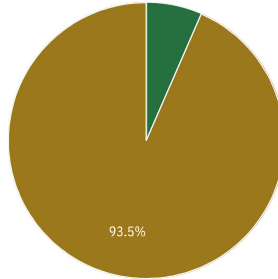


6

Respondent classified by Gender

Gender

● Woman ● Man



7 Respondent Count for Countries

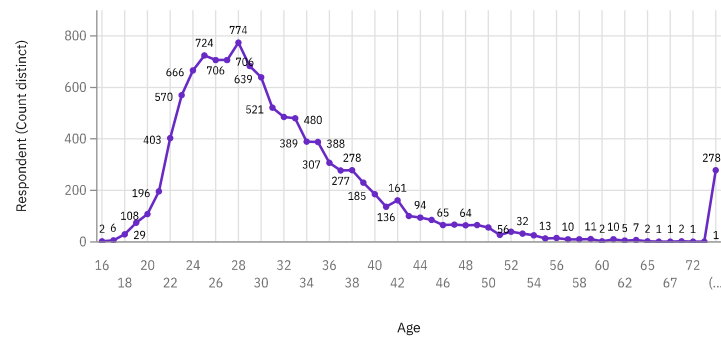
Respondent (Count)

1 3,127



8

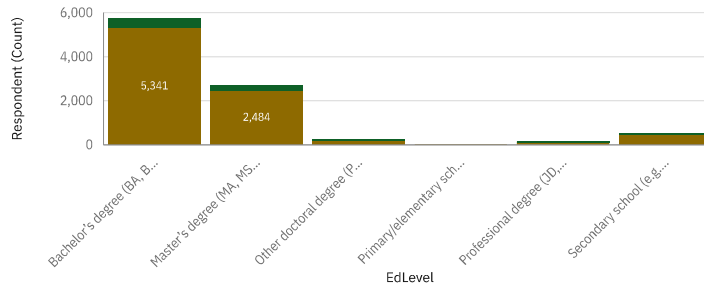
Respondent by Age



9 Respondent Count by Gender, classified by Formal Education Level

Gender

● Man ● Woman



10

Filter(s) applied to the visualization(s):

Widget 1

LanguageWorkedWith Top 10

Widget 2

DatabaseWorkedWith Top 10

Widget 3

WebFrameWorkedWith Top 10

Widget 4

LanguageDesireNextYear Top 10

Widget 5

DatabaseDesireNextYear Top 10

Widget 6

WebFrameDesireNextYear Top 10

Widget 7

Gender Includes: Man, Woman

Gender Includes: Man, Woman

Widget 8

Gender Includes: Man, Woman

Widget 9

Gender Includes: Man, Woman

Widget 10

Gender Includes: Man, Woman

EdLevel Excludes: (no value), I never completed any formal education, Associate degree, Some college/university study without earning a degree

Gender Includes: Man, Woman