

HR Analytics Dashboard

Human Resources

Research & Development

Sales

Count of Employee

1470

Attrition

2

Avg Age

54K

Avg Salary

6.5K

Avg Years

7.0

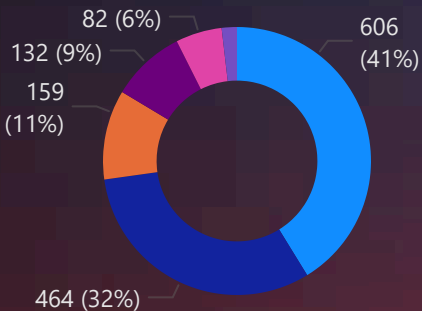
Male

796

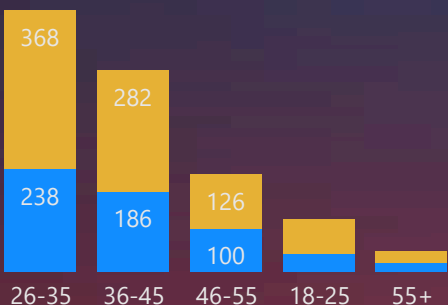
Female

516

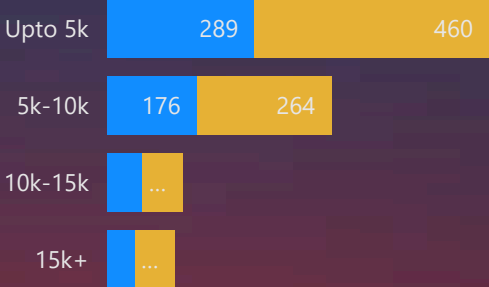
Attrition by Education



Attrition by Age

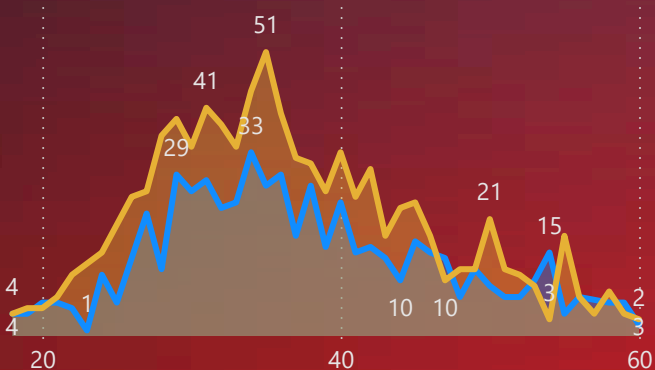


Attrition by SalarySlab

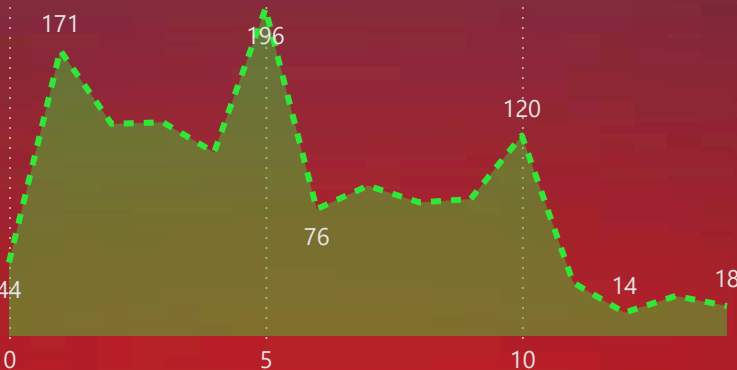


| JobRole | 1 | 2 | 3 | 4 | Total |
|---------------------------|-----|-----|------|------|-------|
| Healthcare Representative | 70 | 60 | 134 | 128 | 392 |
| Human Resources | 33 | 44 | 37 | 36 | 150 |
| Laboratory Technician | 158 | 133 | 218 | 209 | 718 |
| Manager | 67 | 72 | 72 | 97 | 308 |
| Manufacturing Director | 80 | 91 | 136 | 113 | 420 |
| Research Director | 48 | 46 | 88 | 68 | 250 |
| Research Scientist | 152 | 160 | 264 | 275 | 851 |
| Sales Executive | 218 | 156 | 272 | 337 | 983 |
| Sales Representative | 25 | 40 | 67 | 60 | 192 |
| Total | 851 | 811 | 1288 | 1332 | 4282 |

Attrition by Age + Gender



Attrition by company



Attrition by JobRole

