

Riyadh Metro Station

Cover

Overview

Bus Network analysis

Bus Station and Route location

Metro Network analysis

Ratings and Performance

117

Bus_Lines_Total

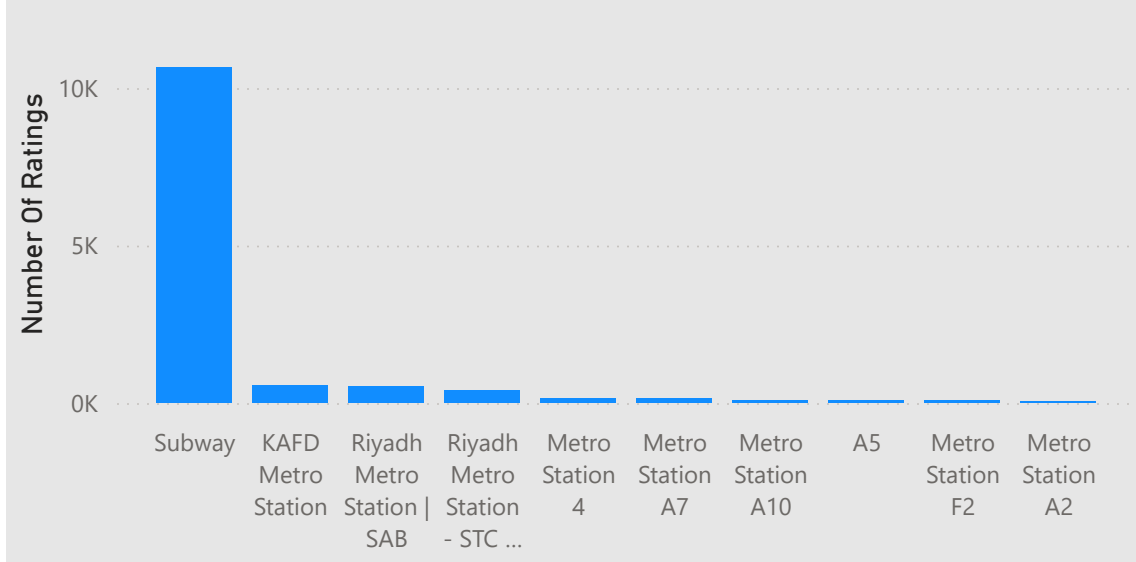
3010

Bus_Stations_Total

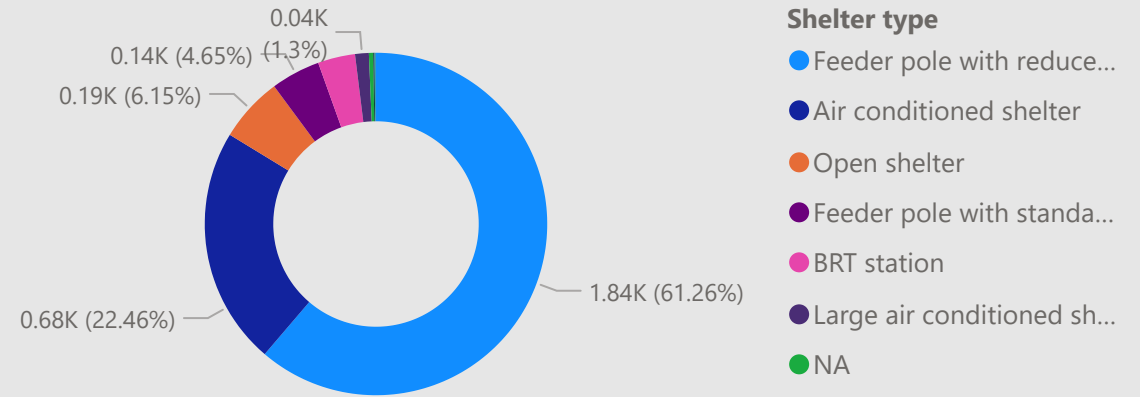
83

Total Metro Stations

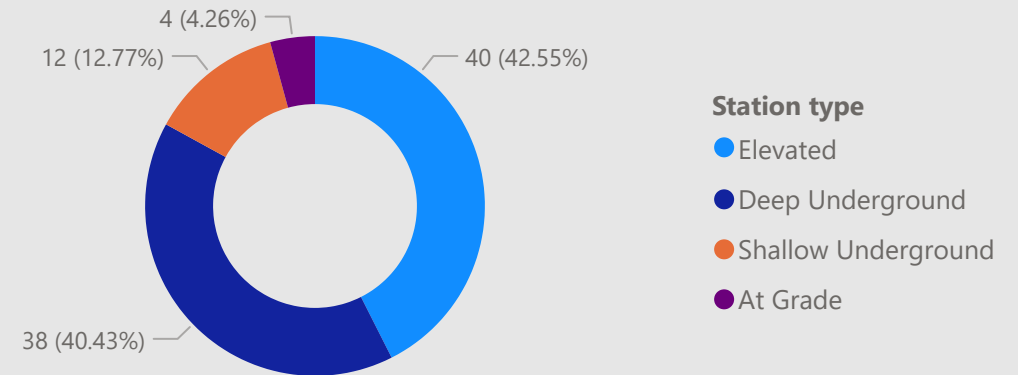
Top 10 Number Of Ratings for Metro Stations



Bus Stations Shelter Type



Metro Station Type



Riyadh Bus Network Analysis

Bus station name

All

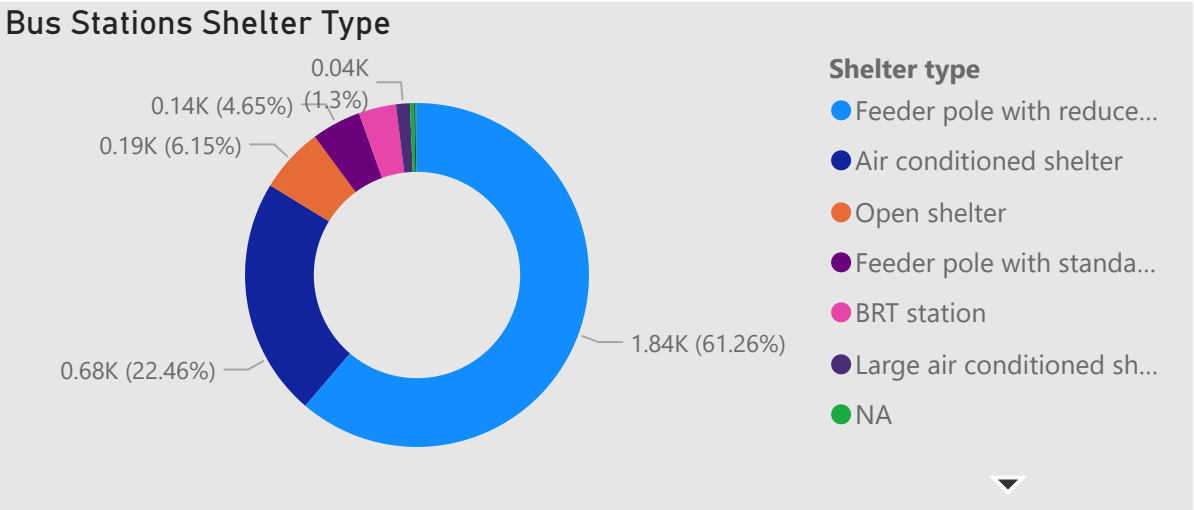
117

Bus_Lines_Total

3010

Bus_Stations_Total

Bus line	Origin of the line	Destination of the line	DirectionLabel
910	Manfuha	Ad-Dirah	One Way
974	Sultanah	Ad-Duraihemiyah	One Way
231	Riyadh Exhibition Center	Al Arid	One Way
231	Riyadh Exhibition Center	Al Arid	Two Ways
430	Khalid Bin Alwaleed Terminal	Al Awwal Park	One Way
430	Khalid Bin Alwaleed Terminal	Al Awwal Park	Two Ways
540	Hassan Bin Thabit	Al Khaleej	One Way
540	Hassan Bin Thabit	Al Khaleej	Two Ways
944	Al-Andaus	Al Khaleej	One Way
915	Al Hilla	Al Khalidiah	One Way
11	Ar Rabi	Al Kharj Terminal	One Way
11	Ar Rabi	Al Kharj Terminal	Two Ways



Bus line	Bus station name	Shelter type	Sequence of the stops
983	Abbas Bin Firnas 101	Feeder pole with reduced site adaptation	19
983	Abbas Bin Firnas 102	Feeder pole with reduced site adaptation	17
983	Abbas Bin Firnas 201	Feeder pole with reduced site adaptation	20
983	Abbas Bin Firnas 202	Feeder pole with reduced site adaptation	18
951	Abdulaziz Al Olayan 401	Feeder pole with reduced site adaptation	3
951	Abdulaziz Al Olayan 402	Feeder pole with reduced site adaptation	4
961	Abdullah Al Ameri 101	Feeder pole with reduced site adaptation	5
961	Abdullah Al Ameri 102	Feeder pole with reduced site adaptation	20

Riyadh Bus Network Analysis

Bus station name

All

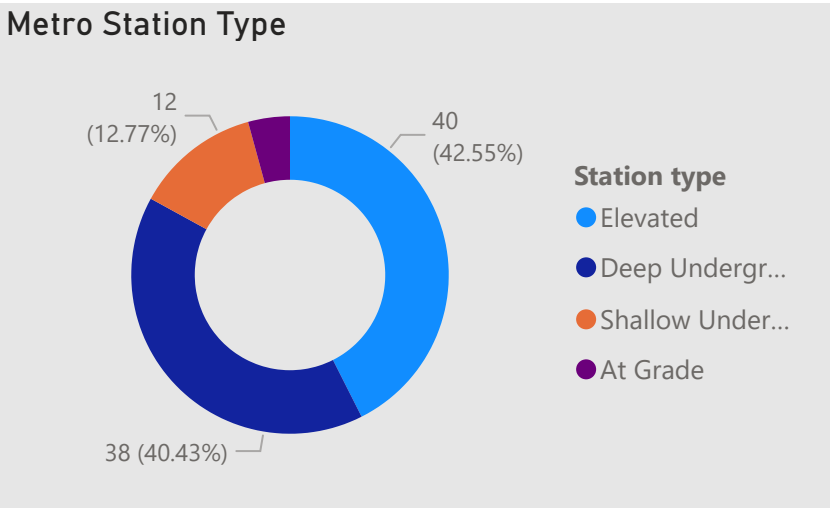
Bus Station coordinates

Bus Routes

Riyadh Metro Network Analysis

Metro Station coordinates

Metro Line Route

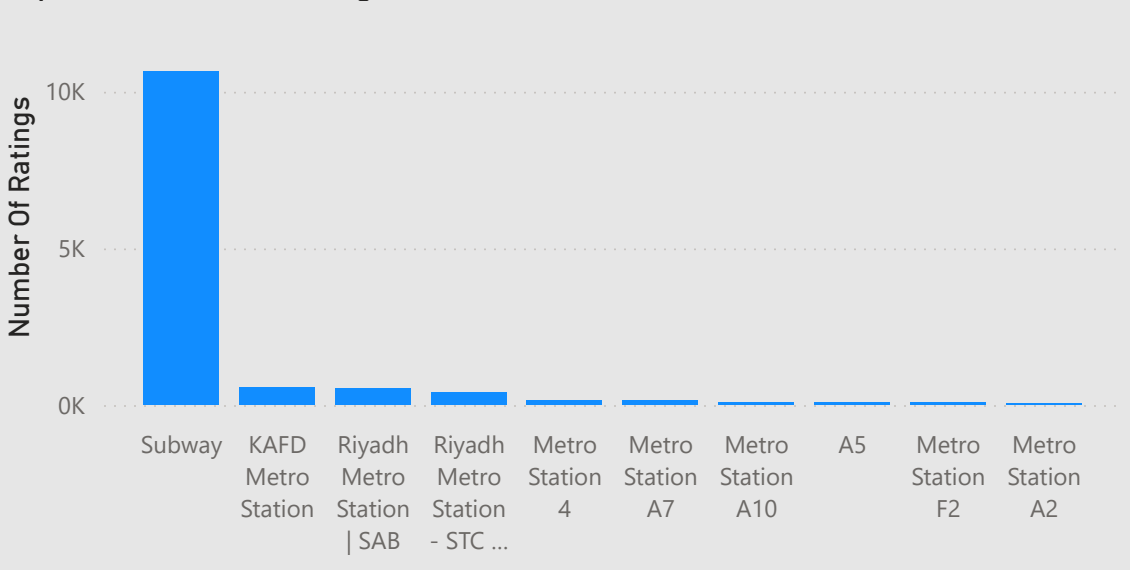


83
Total Metro Stations

Station name	Metro line number	Station type	Stations Sequence
An Naseem	6	Shallow Underground	94
As Salam	6	Elevated	93
Khurais Road	6	Elevated	92
Al Andalus	6	Elevated	91
Al Hamra	6	Elevated	90
Al Yarmuk	6	Elevated	89
Granadia	6	Elevated	88
SABIC	6	Shallow Underground	87
Uthman Bin Affan Rd.	6	Elevated	86
Ar Rabi	6	Elevated	85
KAFD	6	Elevated	84

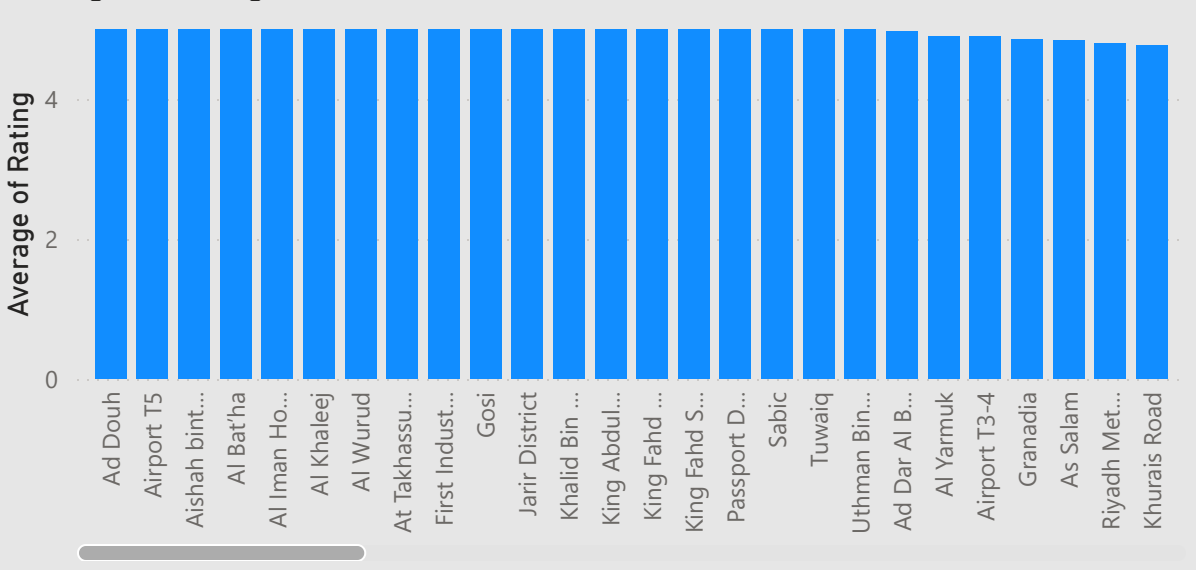
Riyadh Metro Network Analysis

Top 10 Number Of Ratings for Metro Stations



Name	Sum of Number_of_Ratings	Average of Rating	Station type
Qasr Al Hokm	35	4.66	Deep Underground
Kafd	30	4.70	Elevated
Sabic	26	5.00	Shallow Undergrour
An Naseem	22	3.48	Shallow Undergrour
National Museum	21	4.75	Deep Underground
Alinma Bank	15	4.60	Deep Underground
King Saud University	14	4.53	Elevated
Al Wizarat	13	4.33	Deep Underground
Ad Dar Al Baida	12	4.97	Elevated
Manfouhah	12	4.65	Elevated
Transportation Center	11	4.57	Elevated

Average of Rating For Metro Stations



Location of Rating Record in Metro Station