

Row Labels	Count of Gender
Female	180
Male	312
Grand Total	492

Row Labels	Count of Marital Status
Divorced	75
Married	174
Single	243
Grand Total	492

Row Labels	Average of Job Involvement
Divorced	2.60
Married	2.56
Single	2.52
Grand Total	2.55

Average of Work Life Balance
2.66

Count of emp no
492

Average of Performance Rating
3

Count of emp no	Column Labels
Row Labels	No
Divorced	33
Married	86
Single	114
Grand Total	233

Count of Education	Column Labels
Row Labels	Associates Degree
Female	39
Male	54
Grand Total	93

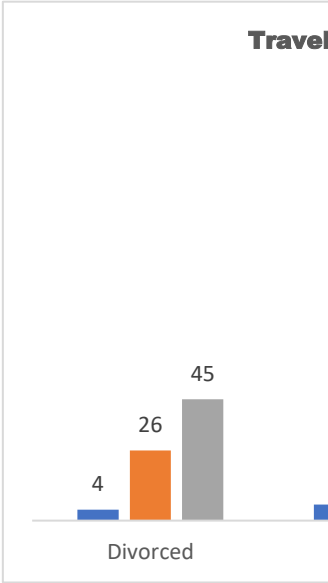
Row Labels
Yes
Grand Total

Yes	Grand Total
42	75
88	174
129	243
259	492

Bachelor's Degree	Doctoral Degree	High School	Master's Degree	Grand Total
77	6	22	36	180
127	4	43	84	312
204	10	65	120	492

Count of emp no
492
492

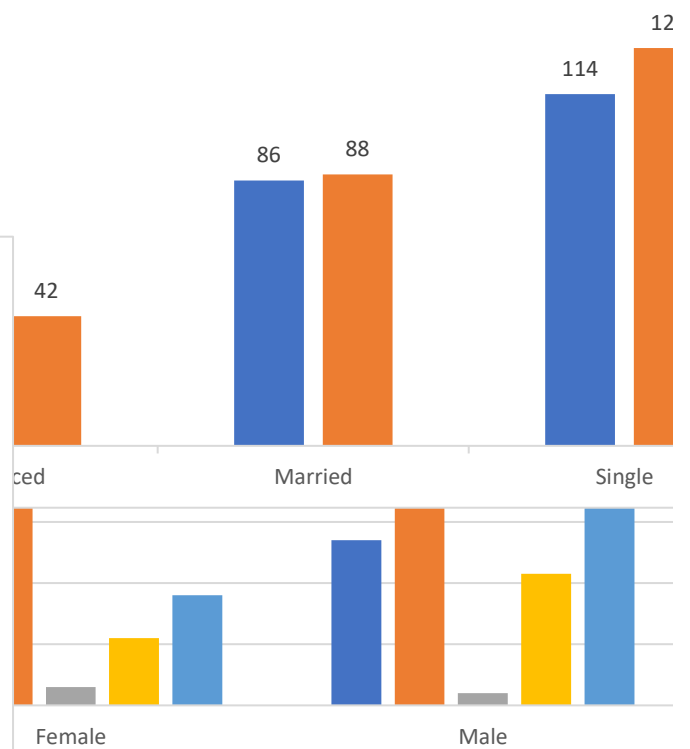
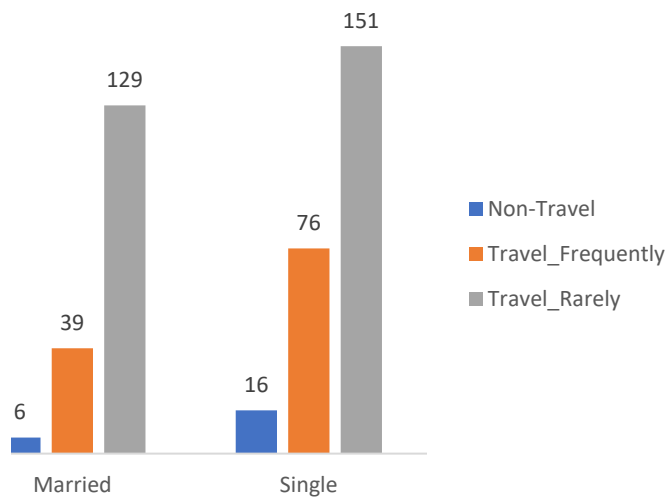
Count of emp Column Labels				
Row Labels	Non-Travel	Travel_Frequ	Travel_Rarely	Grand Total
Divorced	4	26	45	75
Married	6	39	129	174
Single	16	76	151	243
Grand Total	26	141	325	492



Average Job m

Count of employees doing overtime in each marriage ca

I Distribution marital status wise



Involvement for different marital status

