

[Home](#)

Best/Worst Seller

Filter Panel


Pizza Category

All


Order Date

1/1/2015

12/31/2015




Pizza Sales Report




817.86K

Total_Revenue




38.31

Avg_order_value




49,574

Total_pizzas_sold



21,350

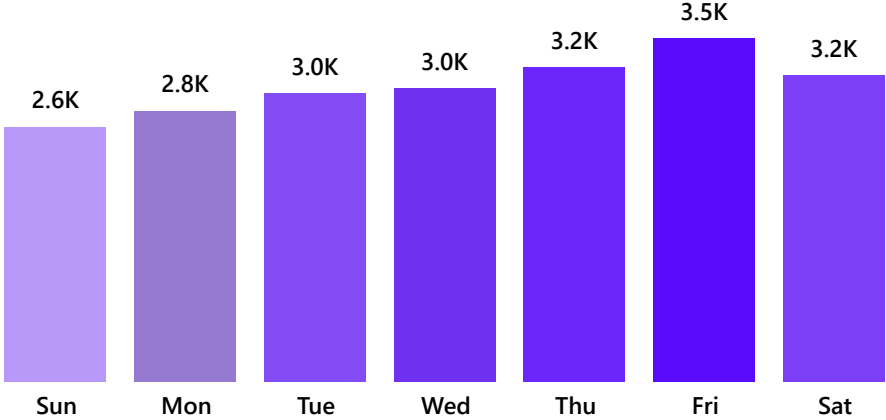
Total_orders



2.32

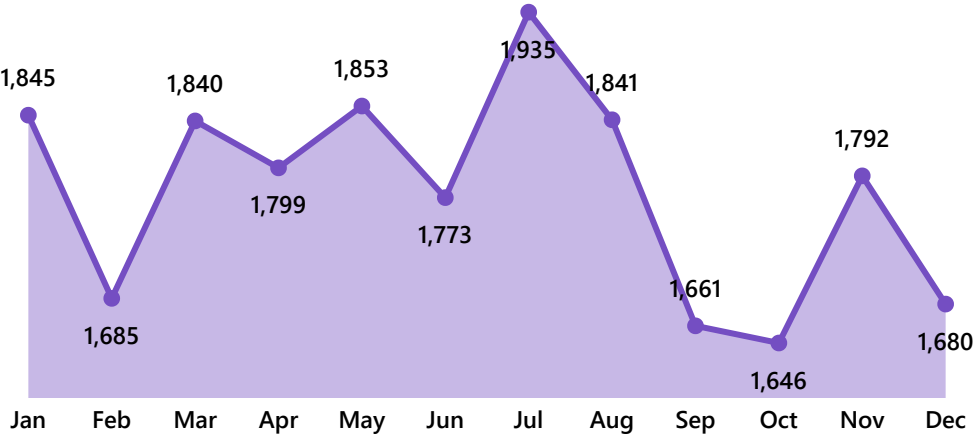
Avg_pizzas_per_order

Daily trends for Total orders



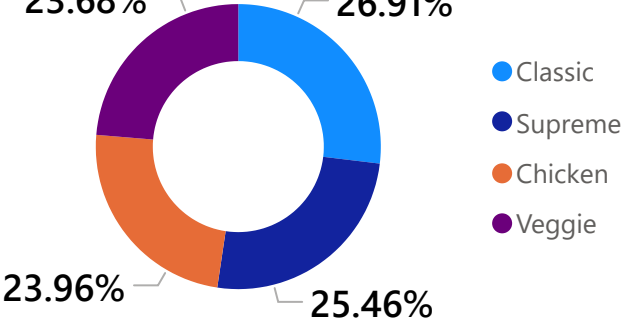
Day	Total orders
Sun	2.6K
Mon	2.8K
Tue	3.0K
Wed	3.0K
Thu	3.2K
Fri	3.5K
Sat	3.2K

Monthly order for Total orders



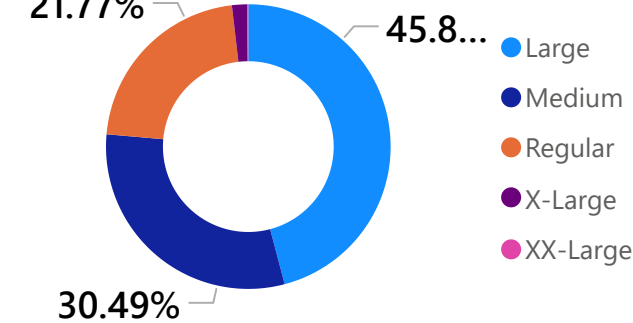
Month	Total orders
Jan	1,845
Feb	1,685
Mar	1,840
Apr	1,799
May	1,853
Jun	1,773
Jul	1,935
Aug	1,841
Sep	1,661
Oct	1,646
Nov	1,792
Dec	1,680

% of sales by pizza category



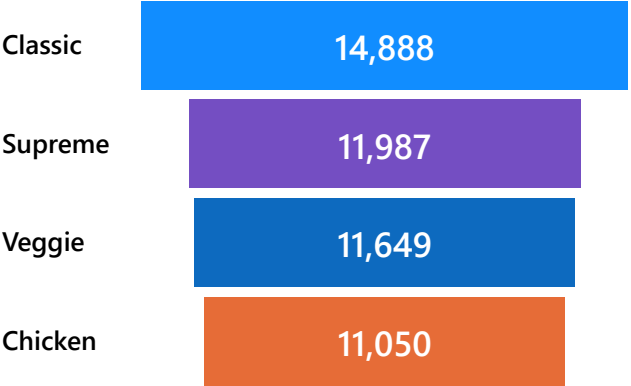
Pizza Category	% of sales
Classic	26.91%
Supreme	25.46%
Chicken	23.96%
Veggie	23.68%

% of sales by pizza category



Pizza Size	% of sales
Large	45.8%
Medium	30.49%
Regular	21.77%
X-Large	
XX-Large	

Total pizzas sold



Pizza Category	Total pizzas sold
Classic	14,888
Supreme	11,987
Veggie	11,649
Chicken	11,050

Home

Best/Worst Seller

Filter Panel

Pizza Category

All






Order Date

1/1/2015

12/31/2015



Pizza Sales Report

 <div>817.86K</div> <div>Total_Revenue</div>	 <div>38.31</div> <div>Avg_order_value</div>	 <div>49,574</div> <div>Total_pizzas_sold</div>	 <div>21,350</div> <div>Total_orders</div>	 <div>2.32</div> <div>Avg_pizzas_per_order</div>
---	---	--	---	---

