

HR ANALYTICS DASHBOARD

Associates De...

Bachelor's De...

Doctoral Degr...

High School

Master's Degr...

Overall employees

572

attrition count

99

Attrition rate

17.3%

Active employees

473

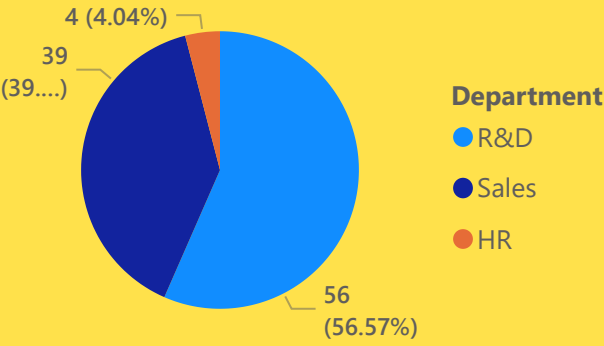
Average age

36.48

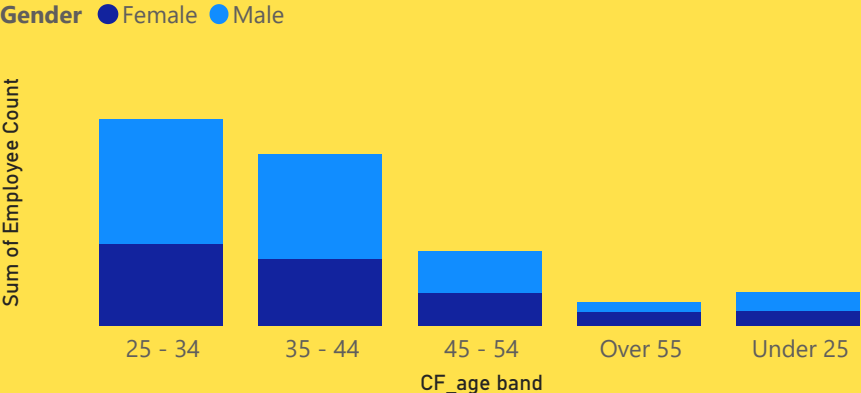
Average work life balance

2.73

Department wise attrition



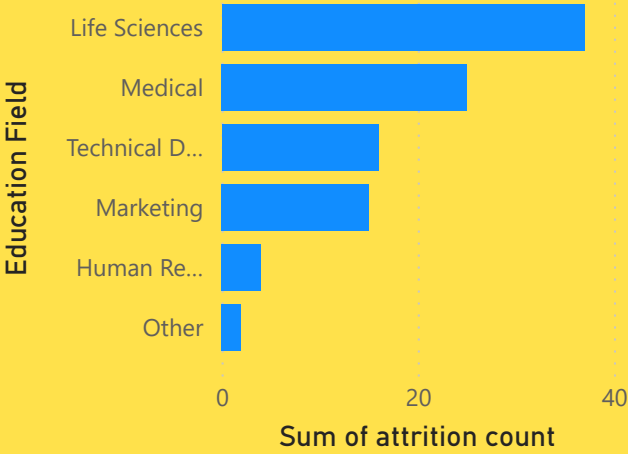
Number of employee by age group



Job Satisfaction rating

Job Role	1	2	3	4	Total
Healthcare Representative	11	7	12	18	48
Human Resources	5	7	4	6	22
Laboratory Technician	24	23	27	30	104
Manager	8	11	9	12	40
Manufacturing Director	8	17	17	12	54
Research Director	8	4	10	8	30
Total	118	128	161	165	572

Education field wise attrition



Attrition rate by gender for different age group

