



Executive Dashboard

Select Year

2016 2017 2018

Summary for All

\$8,578,988.88
Revenue

7,078
Total Units

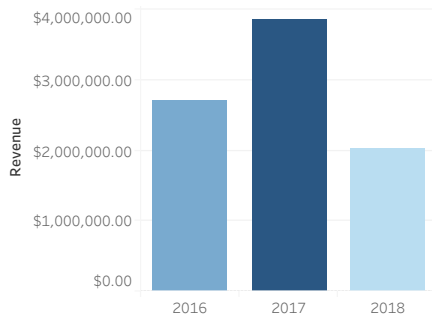
\$1,615.00
Distinct count of Order Id

\$1,444.00
Distinct count of Customers

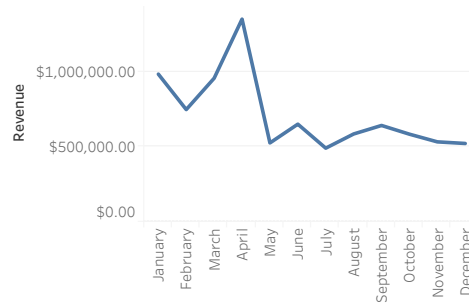
Profitability at a glance for All Regions

State
All

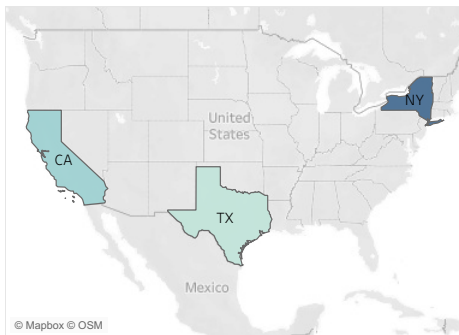
Revenue/Year



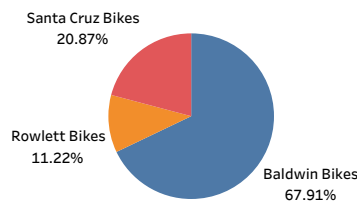
Revenue/Month



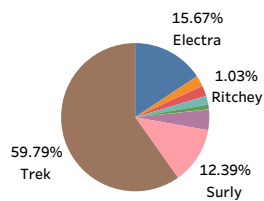
Revenue/State



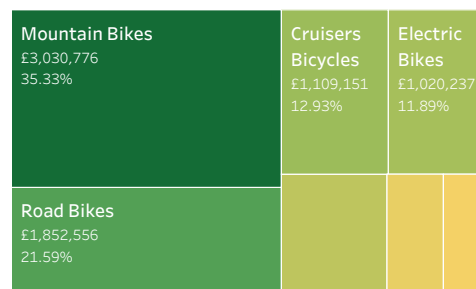
Revenue/Store



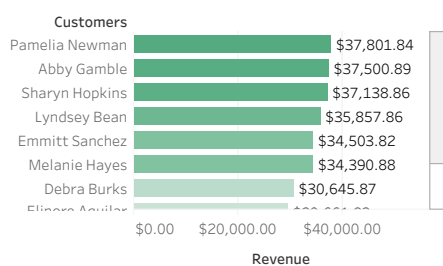
Revenue/Brand



Revenue/Category



Top Customers



Revenue Per Sales Rep

