

# SUPERSTORE Visualization

Akron

City with highest Sales

Yuma

City with highest Profit

Philadelphia

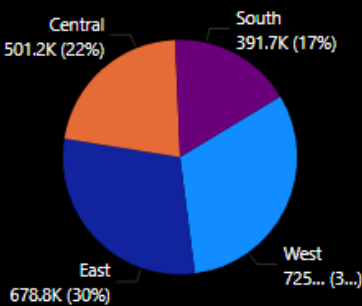
City with highest Discount

## Data Selection

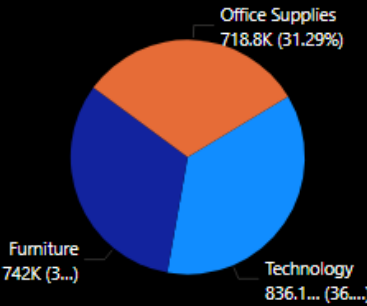
- ☐ Alabama
- ☐ Arizona
- ☐ Arkansas
- ☐ California
- ☐ Colorado
- ☐ Connecticut
- ☐ Delaware
- ☐ District of Columbia
- ☐ Florida
- ☐ Georgia
- ☐ Idaho
- ☐ Illinois
- ☐ Indiana
- ☐ Iowa

State	City	Category	Sub-Category	Sum of Sales	Sum of Profit
Alabama	Auburn	Furniture	Chairs	350.98	84.24
Alabama	Decatur	Furniture	Tables	1,215.92	316.14
Alabama	Florence	Furniture	Chairs	1,819.86	163.79
Alabama	Mobile	Furniture	Chairs	1,056.86	306.49
Alabama	Mobile	Furniture	Furnishings	8.96	2.78
Alabama	Mobile	Furniture	Tables	801.96	200.49
Alabama	Montgomery	Furniture	Chairs	545.88	70.96
Alabama	Montgomery	Furniture	Furnishings	31.52	11.57
Alabama	Montgomery	Furniture	Tables	358.58	39.44
Alabama	Tuscaloosa	Furniture	Chairs	141.96	35.49
Total				2,296,957.70	286,324.07

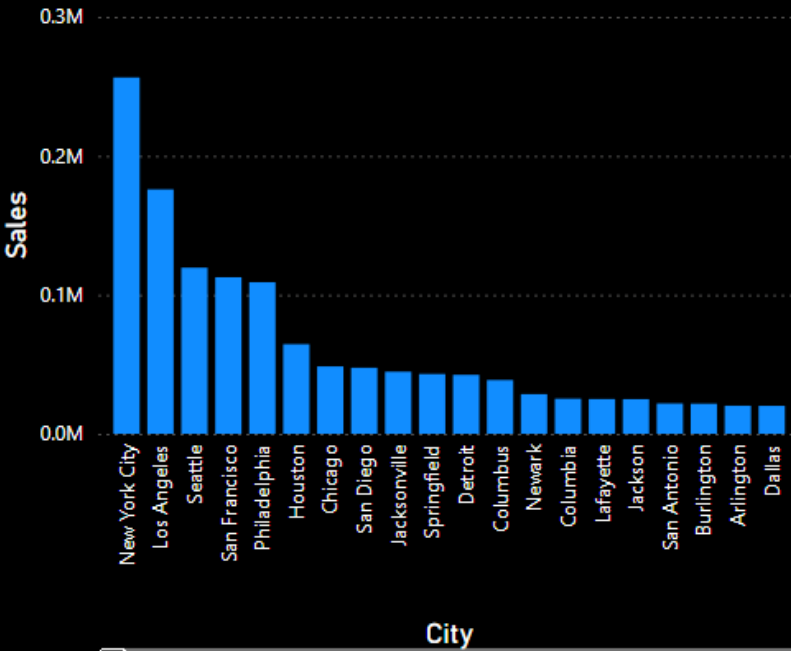
## Sales by Region



## Sales by Category



## Sales by City



# SUPERSTORE Visualization

Allen

City with highest Sales

Woodstock

City with highest Profit

Houston

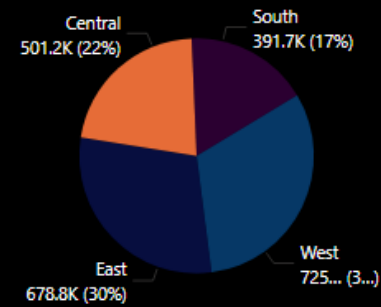
City with highest Discount

## Data Selection

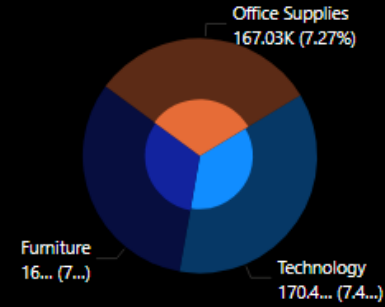
- ☐ Alabama
- ☐ Arizona
- ☐ Arkansas
- ☐ California
- ☐ Colorado
- ☐ Connecticut
- ☐ Delaware
- ☐ District of Columbia
- ☐ Florida
- ☐ Georgia
- ☐ Idaho
- ☐ Illinois
- ☐ Indiana
- ☐ Iowa

State	City	Category	Sub-Category	Sum of Sales	Sum of Profit
Illinois	Aurora	Furniture	Chairs	1,842.62	-151.10
Illinois	Aurora	Furniture	Furnishings	464.14	-486.16
Illinois	Aurora	Furniture	Tables	1,853.83	-1,255.85
Illinois	Bloomington	Furniture	Furnishings	41.55	-19.74
Illinois	Bloomington	Furniture	Tables	617.70	-407.68
Illinois	Buffalo Grove	Furniture	Tables	355.46	-184.84
Illinois	Carol Stream	Furniture	Chairs	790.54	-98.63
Illinois	Champaign	Furniture	Furnishings	151.96	-182.35
Illinois	Chicago	Furniture	Bookcases	2,201.15	-311.00
Illinois	Chicago	Furniture	Chairs	6,738.61	-627.95
Illinois	Chicago	Furniture	Furnishings	1,351.44	-1,130.59
Illinois	Chicago	Furniture	Tables	2,204.02	-1,446.93
Illinois	Decatur	Furniture	Chairs	1,576.49	-143.98
Illinois	Decatur	Furniture	Furnishings	101.30	-56.48
Total				501,239.89	39,706.36

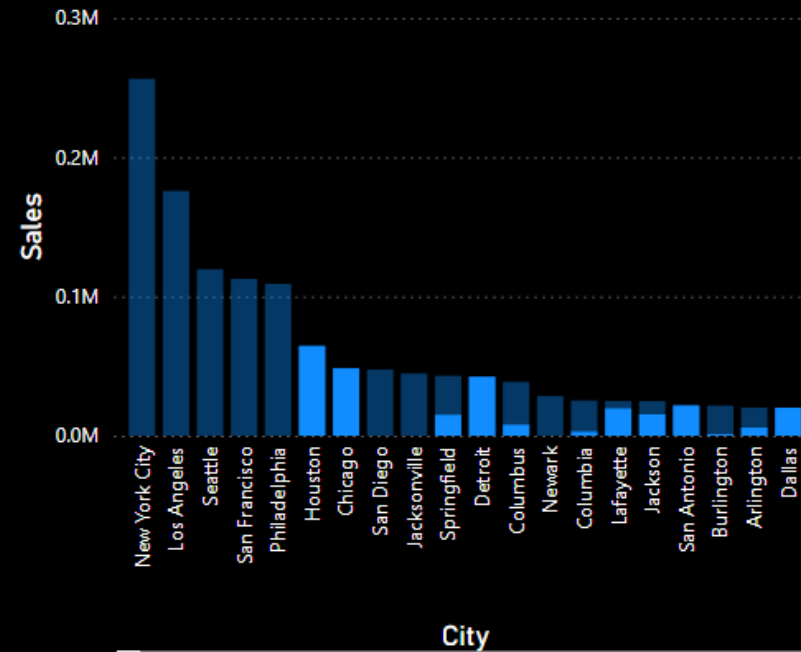
## Sales by Region



## Sales by Category



## Sales by City



# SUPERSTORE Visualization

Gilbert

City with highest Sales

Gilbert

City with highest Profit

Gilbert

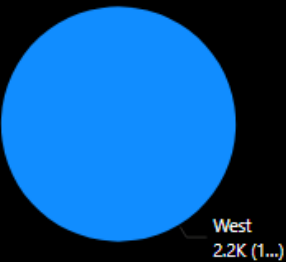
City with highest Discount

## Data Selection

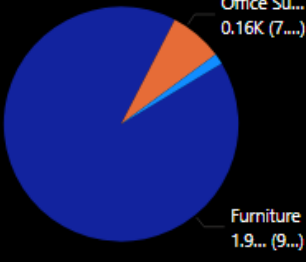
- ☐ Bullhead City
- ☐ Chandler
- ☒ Gilbert
  - ☒ Accessories
  - ☐ Art
  - ☒ Chairs
  - ☒ Envelopes
  - ☒ Furnishings
  - ☒ Labels
  - ☒ Paper
  - ☐ Phones
  - ☒ Storage
  - ☐ Tables
- ☐ Glendale

State	City	Category	Sub-Category	Sum of Sales	Sum of Profit
Arizona	Gilbert	Furniture	Chairs	883.84	99.43
Arizona	Gilbert	Furniture	Furnishings	1,095.42	37.55
Arizona	Gilbert	Office Supplies	Envelopes	10.64	3.86
Arizona	Gilbert	Office Supplies	Labels	5.90	1.99
Arizona	Gilbert	Office Supplies	Paper	9.57	2.99
Arizona	Gilbert	Office Supplies	Storage	133.54	-25.96
Arizona	Gilbert	Technology	Accessories	31.99	4.80
Total				2,170.90	124.66

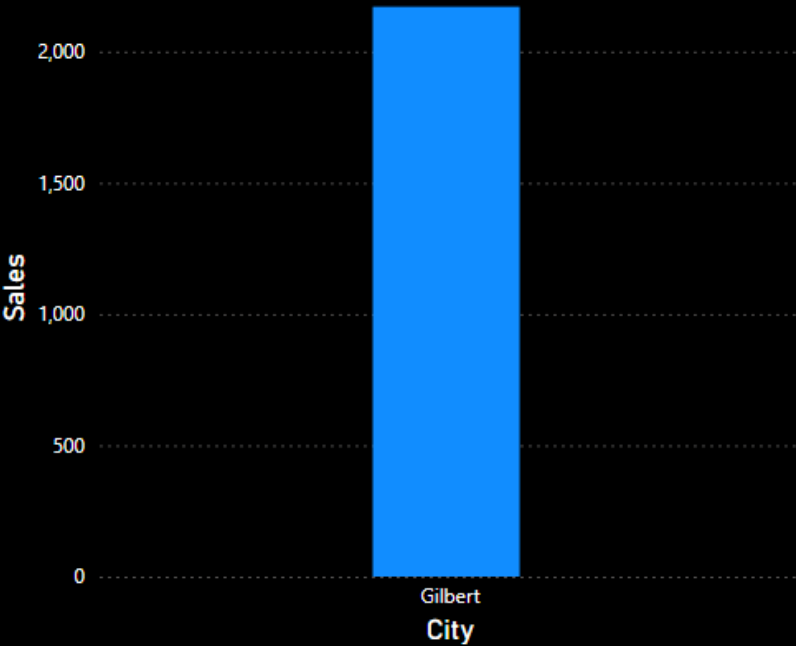
Sales by Region



Sales by Category



Sales by City



# SUPERSTORE Visualization

New York  
City

City with highest Sales

New York  
City

City with highest Profit

New York  
City

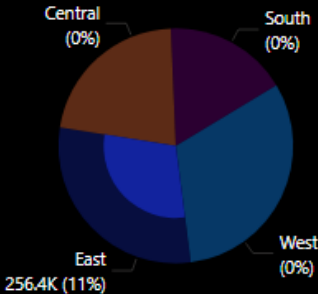
City with highest Discount

## Data Selection

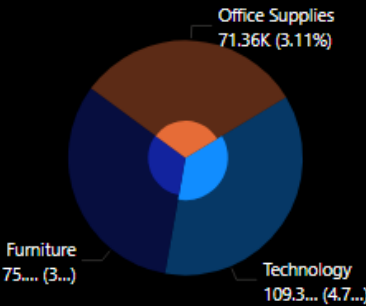
- ☐ Bullhead City
- ☐ Chandler
- ☐ Gilbert
- ☐ Glendale
- ☐ Mesa
- ☐ Peoria
- ☐ Phoenix
- ☐ Scottsdale
- ☐ Sierra Vista
- ☐ Tempe
- ☐ Tucson
- ☐ Yuma
- ☐ Arkansas
- ☐ California

State	City	Category	Sub-Category	Sum of Sales	Sum of Profit
New York	New York City	Furniture	Bookcases	17,019.03	226.38
New York	New York City	Furniture	Chairs	40,149.69	6,187.05
New York	New York City	Furniture	Furnishings	7,558.23	2,435.97
New York	New York City	Furniture	Tables	10,964.09	-3,542.72
New York	New York City	Office Supplies	Appliances	12,294.54	3,491.19
New York	New York City	Office Supplies	Art	2,139.28	654.52
New York	New York City	Office Supplies	Binders	24,567.70	8,372.95
New York	New York City	Office Supplies	Envelopes	1,263.54	586.37
New York	New York City	Office Supplies	Fasteners	213.66	86.27
New York	New York City	Office Supplies	Labels	1,042.72	492.44
Total				256,368.16	62,036.98

Sales by Region



Sales by Category



Sales by City

