

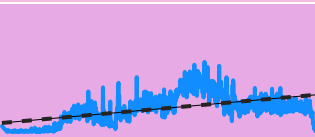
Hotel Revenue Dashboard

\$29.13M

Sum of Revenue

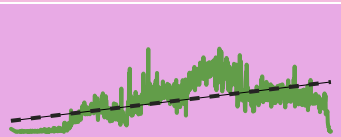
367.9...

Sum of Total Night




25.80%

Average of Discount




\$104....

Average of adr



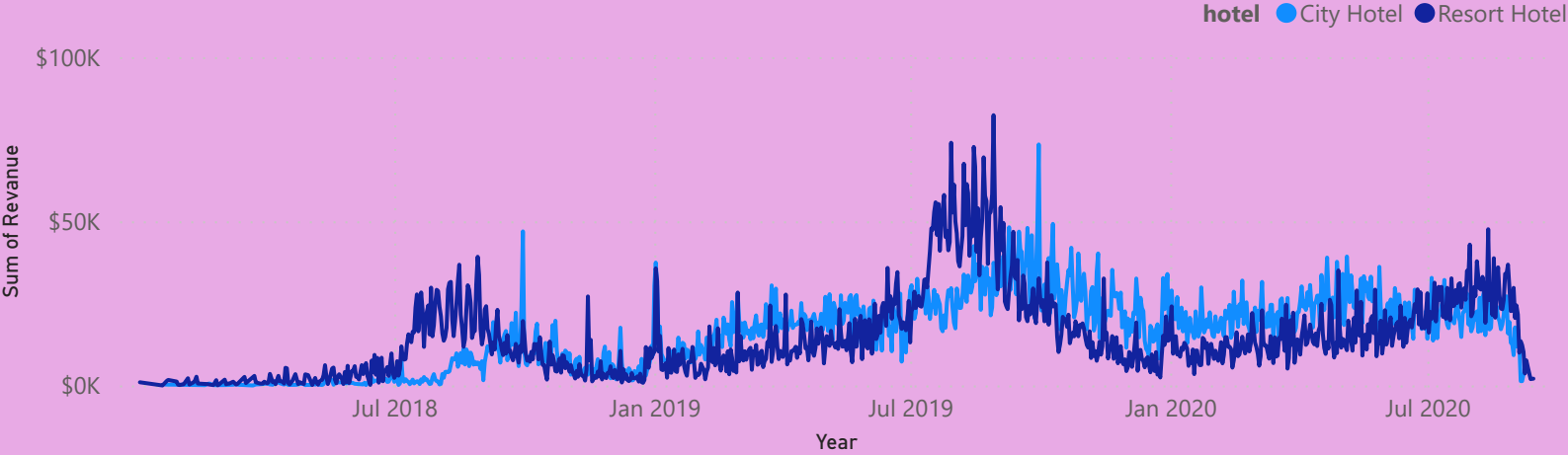
8.69K

Car parking Space

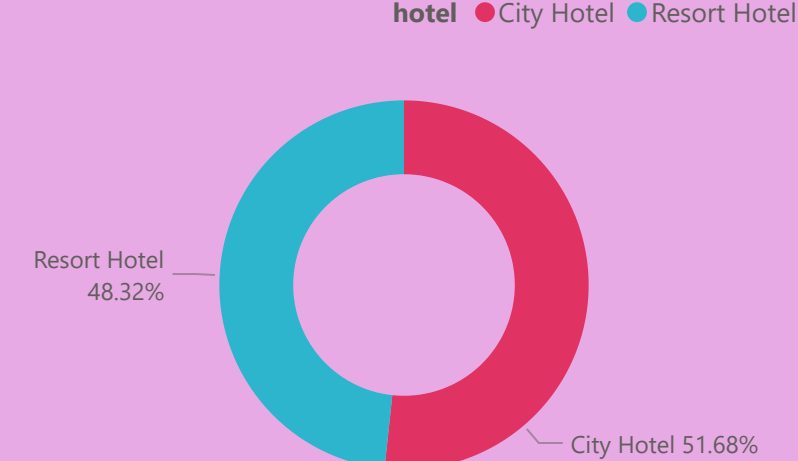


- country, arr... ▾
- ✓ ☐ ABW
 - ✓ ☐ AGO
 - ✓ ☐ AIA
 - ✓ ☐ ALB
 - ✓ ☐ AND
 - ✓ ☐ ARE
 - ✓ ☐ ARG
 - ✓ ☐ ARM

Sum of Revenue by Year, Quarter, Month, Day and hotel



Sum of Revenue by hotel



Year	Sum of Revenue	Sum of required_car_parking_spaces
2018	\$37,31,103.07	1,283.00
2019	\$1,54,97,129.45	5,161.00
Total	\$2,91,24,363.58	8,692.00

arrival_date_year

2,018.00

2,020.00



hotel

City Hotel

Resort Hotel