

Loan Risk & Recovery Dashboard

647.35

Avg Credit Score

13

High Risk Customers

Customer_ID	Sum of Credit_Score	Region	Loan_Type	Year	Quarter	Month
C1007	562	South	Education Loan	2024	Qtr 4	Dec
C1017	631	South	Personal Loan	2024	Qtr 4	Dec
C1031	561	South	Home Loan	2024	Qtr 4	Dec
C1034	655	South	Auto Loan	2024	Qtr 4	Dec
C1036	503	South	Education Loan	2024	Qtr 4	Dec
C1039	554	South	Home Loan	2024	Qtr 4	Dec
C1045	612	South	Auto Loan	2024	Qtr 4	Dec
C1047	539	South	Education Loan	2024	Qtr 4	Dec

Total 76387

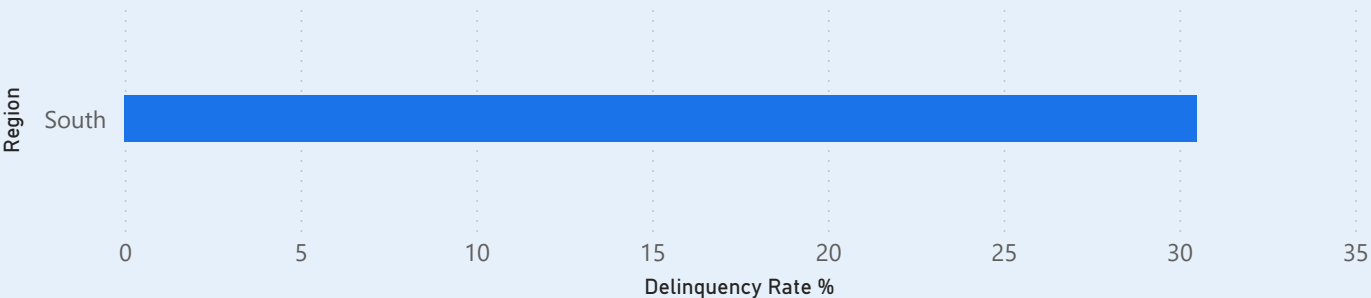
Regions

- ☐ East
- ☐ North
- ☒ South
- ☐ West

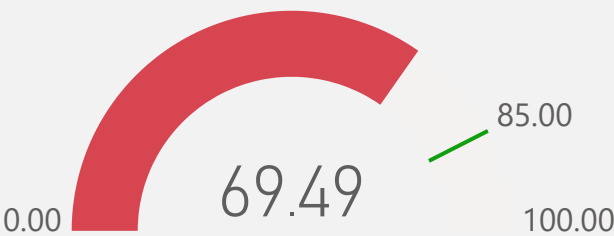
Loan_Type

- ☐ Auto Loan
- ☐ Education Loan
- ☐ Home Loan
- ☐ Personal Loan

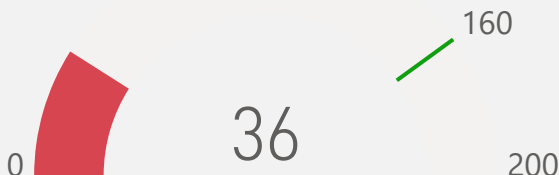
Delinquency Rate % by Region



Recovery Rate %



Pending EMI Count



Geo View: Recovery Rate % by Region

