

ROAD ACCIDENT ANALYSIS

Total CY Casualties

195.7K

-11.89%

Total CY Accidents

144.4K

-11.70%

CY Fatal Casualties

2.9K

-33.29%

CY Serious Casualties

27.0K

-16.18%

CY Slight Casualties

165.8K

-10.65%

Casualties by Vehicle type



Agricultural
399



Bike
15610



Bus
6573



Car
155804

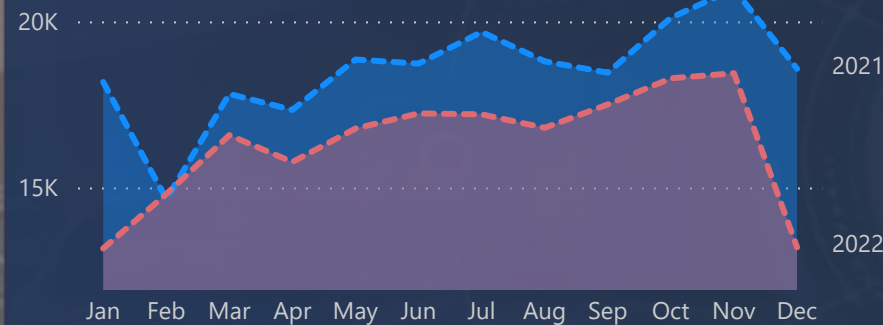


Other
1446

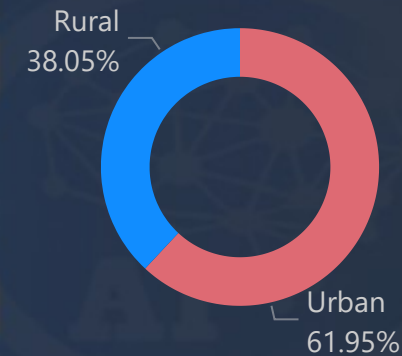


Van
15905

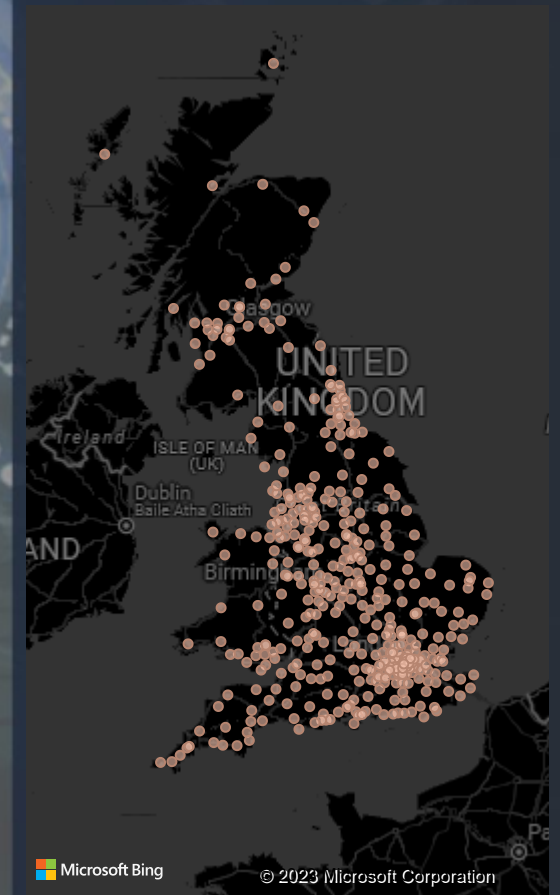
CY Casualties vs PY Casualties Monthly trend



Casualties by Urban/Rural



Casualties by location



Casualties by Road Type



Casualties by light condition

