

Credit Card Customer Report

Total Revenue

56.5M

Total Interest

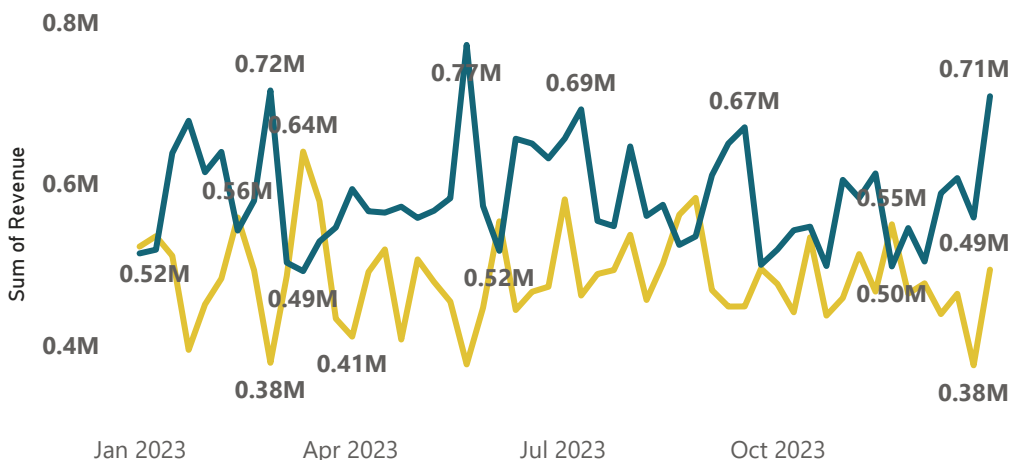
7.98M

Income

588M

CSS

3.19



Q4

Q3

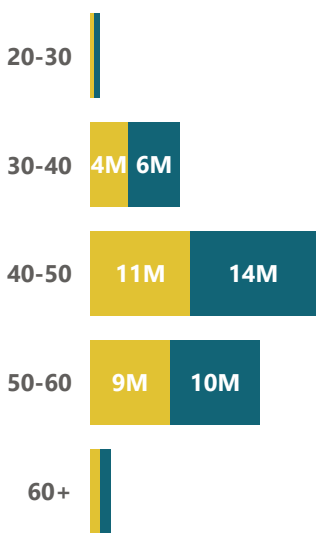
Q2

Q1

week_start_date

All

Revenue by Age Group



M

30.9M

F

25.6M

Gold

Silver

Blue

Platinum

Swipe

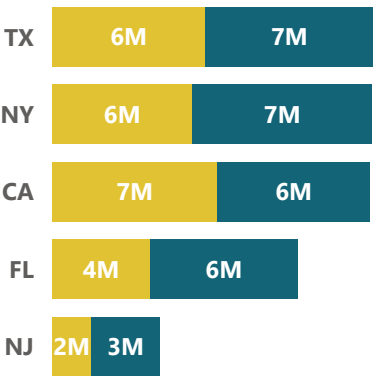
Online

Chip

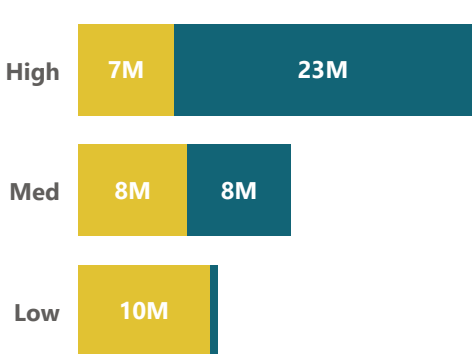
customer_job Sum of Revenue Sum of income Sum of interest_earned

customer_job	Sum of Revenue	Sum of income	Sum of interest_earned
Retirees	4617448.2	49619308	6,41,692.22
Blue-collar	7040606.4	73516911	9,67,751.42
Selfemployed	8542826.4	77659931	11,41,510.40
Govt	8335533.8	90834727	11,82,230.84
White-collar	10283123.9	105618475	14,64,690.92
Businessman	17697472.0	190350431	25,84,604.01
Total	56517010.8	587599783	79,82,479.81

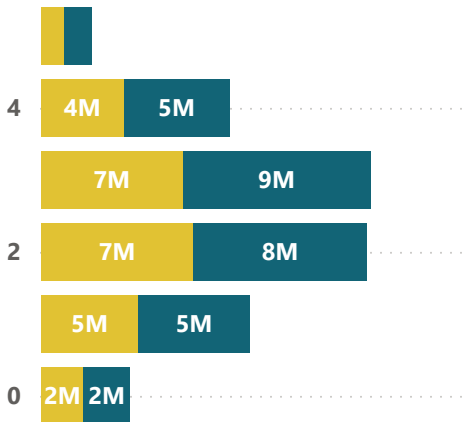
Top 5 States



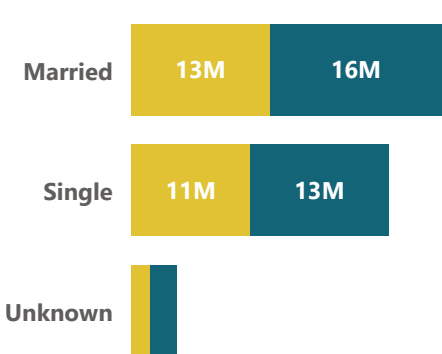
Salary Group



Dependent Count



Marital Status



Education Level

