




PROFIT,REVENUEAND ITEMS SOLD BY COUNTRY



TOTAL REVENUE,TOTALTRANSACTIONS,RETURN RATE,QUANTITY SOLD BY PRODUCT NAME

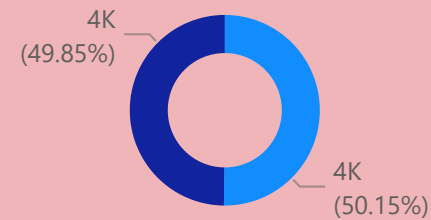
product_name	TOTAL Revenue	Total transactions	Rea
Washington Strawberry Drink	371.01	\$148	
Washington Orange Juice	1341.62	\$170	
Washington Mango Drink	348.54	\$155	
Washington Diet Soda	963.60	\$144	
Washington Diet Cola	1244.97	\$158	
Washington Cream Soda	1670.76	\$154	
Washington Cranberry Juice	1134.98	\$157	
Washington Cola	602.60	\$173	
Washington Berry Juice	698.25	\$85	
Washington Apple Juice	660.30	\$154	
Washington Apple Drink	1965.60	\$179	
Walrus White Zinfandel Wine	827.54	\$167	
Walrus Merlot Wine	1527.92	\$171	
Walrus Light Wine	1000.72	\$142	
Total	1764546.44	\$2,69,720	

25-12-1996

29-12-1998



Total Returns by gender

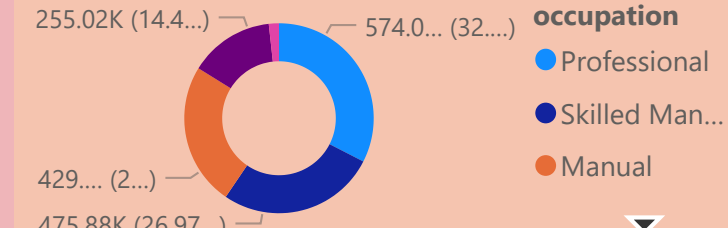


gender

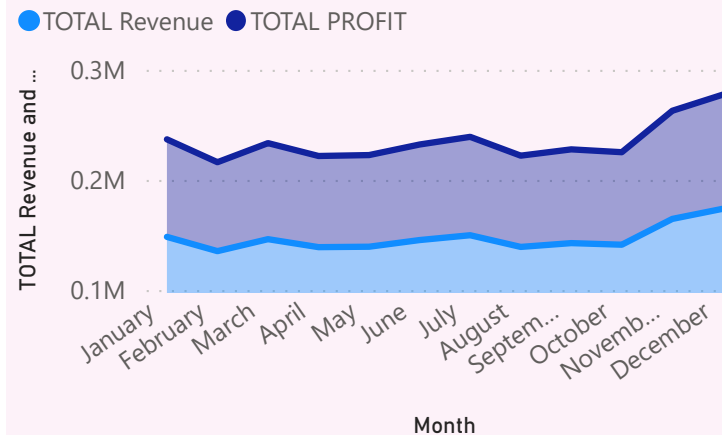
M

F

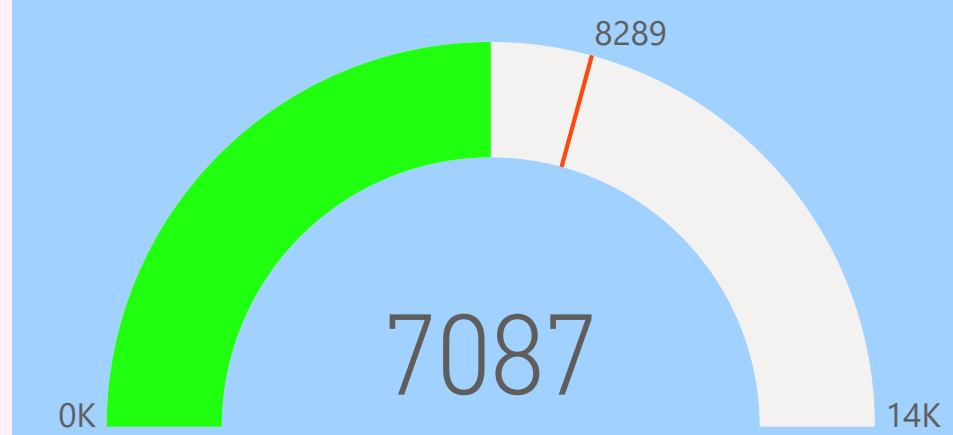
TOTAL Revenue by occupation



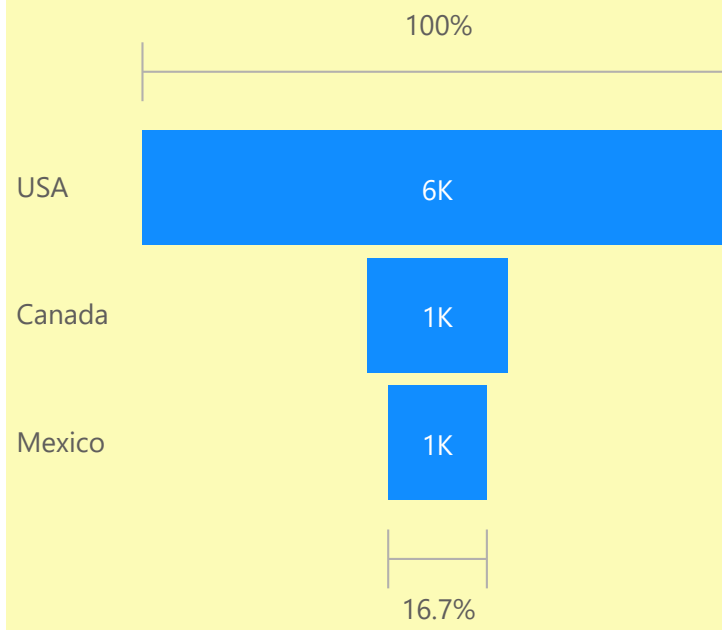
TOTAL Revenue and TOTAL PROFIT by Month



Total Returns and Quantity Returned



Quantity Returned by country



Total Returns by yearly_income

