



PIZZA SALES REPORT

Jan/15 - Dec/15

Pizza Category

All

01-01-2015

31-12-2015



Home



Best/ Worst Sellers

BUSIEST DAYS & TIMES

DAYS

Orders are **highest** on weekends, **Friday/Saturday** evenings.

MONTHLY

There are **maximum** orders from month of **July** and **January**

SALES PERFORMANCE

CATEGORY

Classic Category contributes to **maximum** sales & total orders.

SIZE

Large size pizza contributes to **maximum** sales



817.86K

Total Revenue



38.31

Avg Order Value



49,574

Total Pizzas Sold



21,350

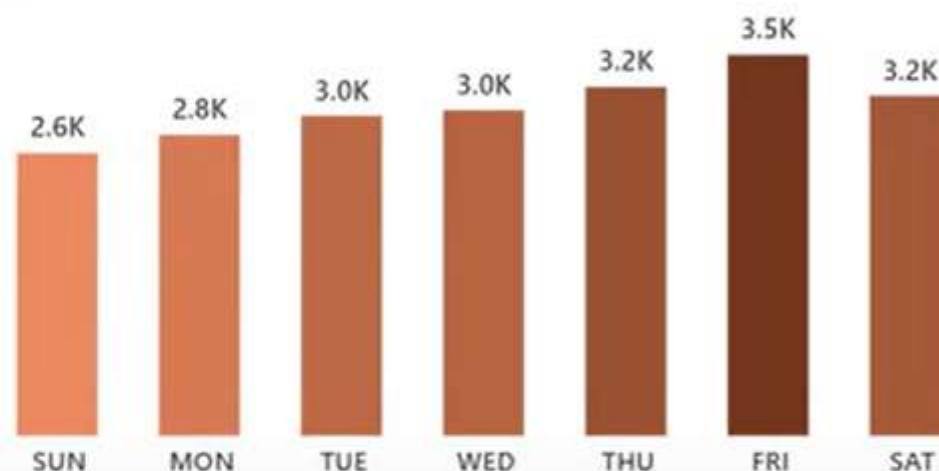
Total Orders



2.32

Avg Pizzas Per Order

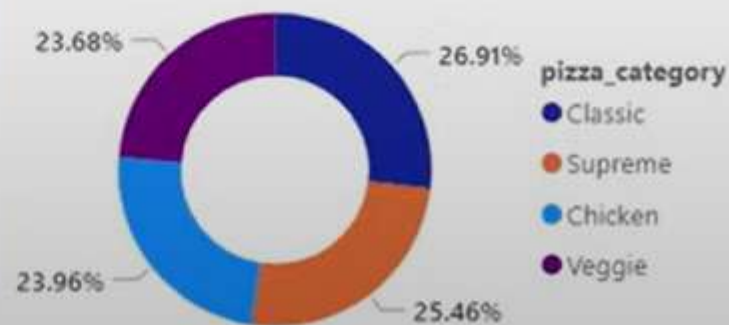
Daily Trend for Total Orders



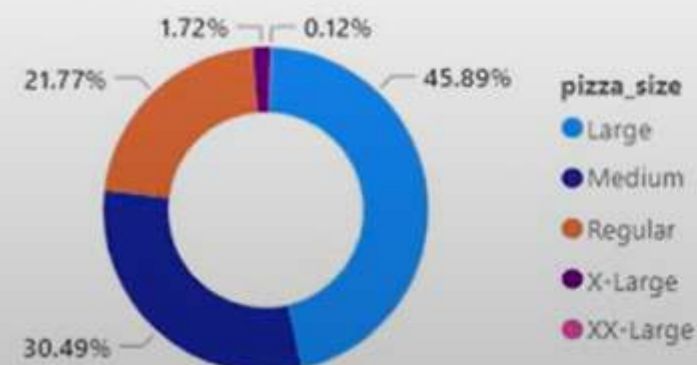
Monthly Trend for Total Orders



% of Sales by Pizza Category



% of Sales by Pizza Size



Total Pizzas Sold by Pizza Category

